

A Weekly e-Publication by SHAREINVESTOR.com





Kaleon Leong

CEO, Federation of Investment Managers Malaysia (FIMM)

G Building a mindset for investing,

GOOD LIF

GIVE ME A BOAT AND I'LL SAIL FOR A LIFETIME You don't need to own a boat to enjoy the boating lifestyle





- 04LEADERBOARD
- 05 SHARIAH HOT STOCKS
- 06 **COMPANY SPOTLIGHT**
- 80 SHARIAH MOMENTUM UP STOCKS
- **NON SHARIAH HOT STOCKS** 10
- **UP TRENDING STOCKS** 12
- 14 **VALUE STOCKS**
- 16 **GROWTH STOCKS**

- 18 **DIVIDEND STOCKS**
- 19 **BROKERS' CALL**
- 20 LONG COMPANIES
- C-suite -22 Kaleon Leong -**CEO, Federation of Investment Managers** Malaysia (FIMM)
- 26 MARKET SENTIMENTS
- 33 **REGIONAL MARKETS**
- 34 FROM THE OBSERVER

- **INSIDER ACTIVITY** 37
- 41 INVESTOR RELATIONS
- 45 GOODLIFE
- 53 INDULGE
- 54 CAREERS AT **SHAREINVESTOR**



Decisions through



Invest with Knowledge

CORPORATE

Managing Director (Malaysia) & Publisher **Edward Stanislaus** edward@shareinvestor.com

SALES & MARKETING

Director Elizabeth Tan elizabeth.tan@shareinvestor.com

Online IR, Ads & Sponsorship Sales Manager Letticia Wong letticia.wong@shareinvestor.com Sharon Lee sharon.lee@shareinvestor.com

MARKET DATA ANALYTICS

(marketdata.my@shareinvestor.com) Account Manager Heidee Ahmad heidee.ahmad@shareinvestor.com

Coordinator Watie Nordin watie.nordin@shareinvestor.com

MARKET DATA ANALYTICS & EDITORIAL

Market Data & Media Coordinator Silas Emmanuel Joseph

Market Data Analyst Nickson Aw

MARKETING COMMUNICATIONS

Marcomm Manager Danny Ng

danny.ng@shareinvestor.com

Marcomm Executive Farah Azwani farah.azwani@shareinvestor.com

CREATIVE & DESIGN

Manager Asst. Manager Senior Graphic Designer | Anthony Lau Web Developer

| Andric See | Ivy Yap | Nurul Atigah Aiman Jasmin Izwan Rusli

IT APPS

Project Manager Sr. Software Engineer Software Engineer

| Amir Yusoff | Mohd. Qasem | Lian Kok Keong

| Ng Jin Yng

| Christopher Lee

| Lim Dau Hee

| Teo Siew May

FINANCE, ADMIN & HR

| Shireen Goh Manager Sn. Accounts Executive | Jessie Ho Accounts Assistant

SHAREINVESTOR HOLDINGS | Patrick Daniel

Chairman Group CEO Group COO Group CFO

Collective Leadership with others CORE VALUES **Relentless FOCUS on** SUCCESS through Customer our People Satisfaction GIVE A MAN A FISH AND YOU FEED HIM

FOR A DAY; TEACH A MAN TO FISH AND YOU FEED HIM FOR A LIFETIME

ShareInvestor Malavsia Sdn. Bhd.

Unit No. DF2-07-03A. Level 7, Persoft Tower, 6B Persiaran Tropicana, 4/410 Petaling Jaya, Selangor Darul Ehsan.

Hotline: 603 7803 1791 Mobile : 011 6343 8939

Website : www.ShareInvestor.com.my www.ShareInvestorHoldings.com www.Facebook.com/ShareInvestorMalaysia

ADVERTISEMENT ENQUIRY

(200001023956) (526564-M)

Integrity

in our dealings







LEADERBOARD

www.shareinvestor.com - market data at your fingertips



ShareInvestor WebPro (www.shareinvestor.com/my) Prices > Stock Prices > Bursa > click Stocks tab

- mouse over Ranking > select Top Active > all Shariah stocks are denoted with an [S] > mouse over Column Layout > select Edit Customs > select Name > select Volume > select Last Done Price > Mouse Over Column Layout > select Custom
- mouse over Ranking > select Top Turnover > all Shariah stocks are denoted with an [S] > mouse over Column Layout > select Edit Customs > select Name > select Last Done Price > select Value > Mouse Over Column Layout > select Custom

Shariah Top Actives (as at Yesterday)

Name	Price (RM)	Volume
SERBADK [S]	0.010	838,593.000
RENEUCO [S]	0.300	706,979.000
TOPGLOV [S]	0.755	547,934.000
CITAGLB [S]	0.295	541,899.000
YEWLEE [S]	0.400	443,524.000
ICON [S]	0.095	348,638.000
EURO [S]	0.135	333,713.000
ARTRONIQ [S]	0.625	324,762.000
SNS [S]	0.270	252,142.000
NYLEX [S]	0.355	233,911.000

Top Gainers (over 5 Trading days as at Yesterday)

Name	Price (RM)	Change (RM)
HEXTECH	16.720	+2.120
CFM	2.510	+0.510
NESTLE	138.800	+0.500
KEINHIN	2.130	+0.460
PJBUMI	0.965	+0.295
SEM	1.900	+0.290
INFOTEC	1.010	+0.290
PERSTIM	4.600	+0.290
IOICORP	3.940	+0.250
AORB	3.280	+0.240

Top Losers (over 5 Trading days as at Yesterday)

Name	Price (RM)	Change (RM)
MPI	29.300	-1.200
F&N	21.080	-1.020
PETGAS	16.440	-0.420
PMETAL	4.600	-0.330
SCGM	0.520	-0.320
РРВ	17.200	-0.300
KLUANG	3.660	-0.270
AJI	12.600	-0.240
HLBANK	20.500	-0.200
LPI	12.900	-0.200

- mouse over Ranking > select Top Gainers (Over 5 Trading Days) > mouse over Column Layout > select Edit Customs
 select Name > select Last Done Price > select 5 Days Change > select 5 Days % Change > Mouse Over Column Layout > select Custom
- 4. mouse over Ranking > select Top Losers (Over 5 Trading Days)
- 5. mouse over Ranking > select Top % Gainers (Over 5 Trading Days)
- 6. mouse over Ranking > select Top % Losers (Over 5 Trading Days)

Name	Price (RM)	Value (RM)
TOPGLOV [S]	0.755	40,525,542
PCHEM [S]	8.400	38,353,847
GAMUDA [S]	3.700	25,078,518
HARTA [S]	1.670	24,468,923
RENEUCO [S]	0.300	21,953,350
ARTRONIQ [S]	0.625	19,799,008
MISC [S]	7.200	18,634,046
PMETAL [S]	4.600	18,192,271
YEWLEE [S]	0.400	17,743,640
TENAGA [S]	9.140	16,575,474

Shariah Top Turnover (as at Yesterday)

Top % Gainers (over 5 Trading days as at Yesterday)

Name	Price (RM)	Change (%)
REDIDEA	0.360	+80.00
EAH	0.015	+50.00
PJBUMI	0.965	+44.03
BERTAM	0.085	+41.67
INFOTEC	1.010	+40.28
PRKCORP	0.350	+32.08
COSMOS	0.625	+28.87
RGS	0.160	+28.00
SUNMOW	0.830	+27.69
KEINHIN	2.130	+27.54

Top % Losers	(over 5 Trading d	lays as at Yesterday)
--------------	-------------------	-----------------------

	riaanig aaje ae e	
Name	Price (RM)	Change (%)
РНВ	0.005	-50.00
SERBADK	0.010	-50.00
VSOLAR	0.005	-50.00
SCGM	0.520	-38.10
DGB	0.010	-33.33
ALRICH	0.030	-25.00
ANZO	0.015	-25.00
GOCEAN	0.015	-25.00
SAPNRG	0.035	-22.22
JOE	0.020	-20.00

Disclaimer: The information on this page is provided as a service to readers. It does not constitute financial advice and/or any investment recommendations. Past performance is not indicative of future results. We assume no liability for damages resulting from or arising out of the use of such information. It would be best if you did your own research to make your personal investment decisions wisely or consult a licenced investment advisor.

SHARIAH HOT STOCKS

Price & Volume Distribution Charts (as at Yesterday)

DEFINITION: Shariah compliant stocks with Technical Analysis showing 5-days & 10-days Moving Average Price below Yesterday's Close over past 3 days and with Volume Spike.

CHART GUIDE: Volume Distribution Chart is a statistical interpretation of the current sentiment on each stock in graphical format. The highest bar categorized as >150k is likely to be traded by institutions or super dealers, while the lowest bar categorized as <15k usually represents retail investors. "Buy Up" refers to more buyers snatching up the lots queued at selling price. "Sell Down" refers to sellers selling their shares to the buying queue



A. Criteria > click Add Criteria

TA)>select BURSA>add criteria

• Technical Analysis Conditions tab select (i) Moving Average Below Close (ii) Volume Spike

ShareInvestor WebPro > Screener > Market Screener (FA &

- Fundamental Analysis Conditions tab >select (iii) Revenue
 Prices & Other Conditions tab > select (iv) Is Shariah Compliant Technical Analysis Conditions tab select (v) Moving Average
- Below Close
- Technical Analysis Conditions tab select (vii) Moving Average Below Close

HEXTAR INDUSTRIES BERHAD (0161) C² Chart



KOSSAN RUBBER INDUSTRIES BERHAD (7153) C² Chart



financial year(s) 5. Moving Average Below Close - select (MA) type (10) below close

- 7. Moving Average Below Close select (EMA) type (5) below close
- B. Conditions (Criteria Filters)
- 1. Moving Average Below Close select (MA) type (5) below close price
- for type (3) days 2. Volume Spike - Volume type (1) greater than type (5) days average
- 3. Revenue ("000) select (more than) type (1) for the past select (1)
- 4. Is Shariah Compliant select Yes
- price for type (3) days
- Last Done Price select (more than) type (0.3)
- price for type (3) days
- > click Save Template > Create New Template type (Shariah Hot Stocks) > click Create

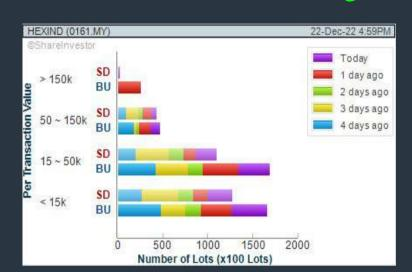
Inve_{\$}t

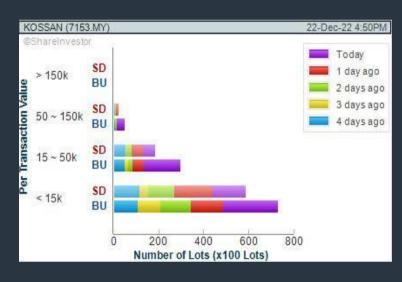
- > click Save Template as > select Shariah Hot Stocks >
- > click Screen Now (may take a few minutes)
- > Sort By: Select (Vol) Select (Desc) > Mouse over stock name > Charts > click C² Charts or Volume Distribution

Analysis

Analysis

Analysis

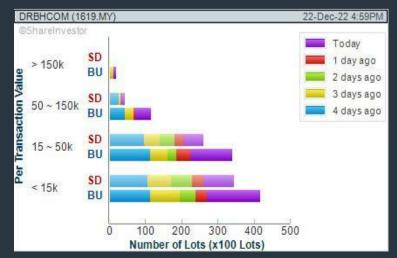




DRB-HICOM BERHAD (1619)

C² Chart





Disclaimer: The information on this page is provided as a service to readers. It does not constitute financial advice and/or any investment recommendations. Past performance is not indicative of future



TUTORIAL VIDEO

Technical Analysis

5

COMPANY SPOTLIGHT

FRIDAY DEC 23 2022 **Inveșt** |6

COMPANY BACKGROUND

Hextar Industries Berhad (formerly known as SCH Group Berhad) is engaged in distribution and supplies of quarry industrial products for the quarry industry. The Company through its subsidiaries, is focused on three core business segments, which are Fertilizers, Heavy Equipment, and Equipment Rental.



EXIND HEXTAR INDUSTRIES BERHAD			Updated at 22 Dec 202
Last (MYR): 0.780 募	Change: -0.005	High: 0.810	Remarks: -
Last (MYR): 0.700	Change (%): -0.64	Low: 0.775	Cellens
Open	0.790	Yesterday's Close	0.785
Buy Price	0.780	Sell Price	0.785
Buy Volume ('00)	26	Sell Volume ('00)	60
Cumulative Volume ('00)	148,237	Cumulative Value	11,740,501.5
Revenue Growth Increasing revenue in last 4 consecutive ye	ears	Profit Growth Increasing profit in latest y	ear (with last 2 profitable years)
		Increasing profit in latest y	ear (with last 2 profitable years) e cash flow from operations in most recent year
Piotroski F Score	strength (Piotroski F-Score of 8-7)	Increasing profit in latest y	e cash flow from operations in most recent year



Watch Out

Key Statistics with Total Shareholder Returns

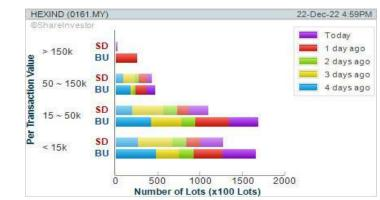
Total Shareholder Return

Excellent

Period		Dividend Received	Capital Appreciation	Total Shareholder Return	
	б Даув	•	+0.085		+12.23 %
Short Term Return	10 Days	2	+0.135		+20.93 %
	20 Days	27	+0.175		+23.93 %
	3 Worths	5	+0.390	Research 1	+100.00 %
ledium Term Return	6 Months	e.	+0.445		+132.84 %
	1 Year	1	+0.635	8	+437.93 %
	2 Years	5	+0.529	1	+210.76 %
.ong Term Return	3 Years	-	+0.502	14	+180.58%







Disclaimer: The information on this page is provided as a service to readers. It does not constitute financial advice and/or any investment recommendations. Past performance is not indicative of future results. We assume no liability for damages resulting from or arising out of the use of such information. It would be best if you did your own research to make your personal investment decisions wisely or consult a licenced investment advisor.



MALAYSIA

SHARIAH MOMENTUM UP STOCKS

Price & Volume Distribution Charts (as at Yesterday)

DEFINITION: Shariah compliant stocks with Technical Analysis showing Bullish Momentum and Price Uptrend. The share price closed at the highest price yesterday. The typical price was higher than the previous day's typical price.

CHART GUIDE: Volume Distribution Chart is a statistical interpretation of the current sentiment on each stock in graphical format. The highest bar categorized as >150k is likely to be traded by institutions or super dealers, while the lowest bar categorized as <15k usually represents retail investors. "Buy Up" refers to more buyers snatching up the lots queued at selling price. "Sell Down" refers to sellers selling their shares to the buying queue.



ShareInvestor WebPro > Screener > Market Screener (FA & TA)>select BURSA>add criteria A. Criteria

- > click Add Criteria Fundamental Analysis Conditions tab >select (i) Revenue Technical Analysis Conditions tab select (ii) Average Volume
- Prices & Other Conditions tab > select (iii) Last Done Price Prices & Other Conditions tab > select (iv) Is Shariah Compliant
- Technical Analysis Conditions tab select (v) RSI Overbought Technical Analysis Conditions tab select (vi) Moving Average
- Below Close Technical Analysis Conditions tab select (vii) CCI Overbought

B. Conditions (Criteria Filters)

- 1. Revenue ("000) select (more than) type (1) for the past select (1) financial year(s)
- 2. Average Volume type (1) days average volume greater than type (10000) lots
- 3. Last Done Price select (more than) type (0.3)
- 4. Is Shariah Compliant select Yes 5. RSI Overbought select RSI 1 above 99 for 1 days
- 6. Moving Average Below Close select (MA) type (10) below close price for type (1) days
- 7. CCI Overbought select CCI (2) above (0) for (1) days
- > click Save Template > Create New Template type
- (Shariah Momentum Up Stocks) > click Create click Save Template as > select Shariah Momentum

Invest

Technical Analysis

8

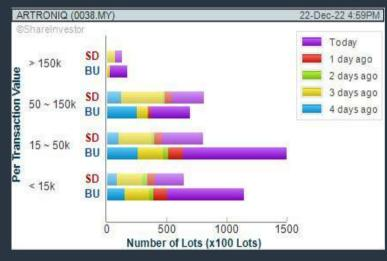
- Up Stocks > click Save > click Screen Now (may take a few minutes)
- Sort By: Select (Vol) Select (Desc)
- or Volume Distribution

Analysis

ARTRONIQ BERHAD (0038)

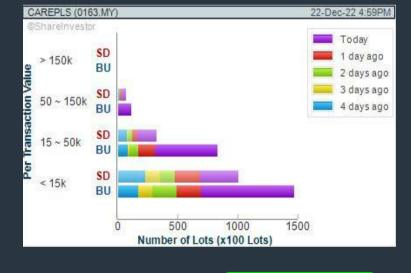






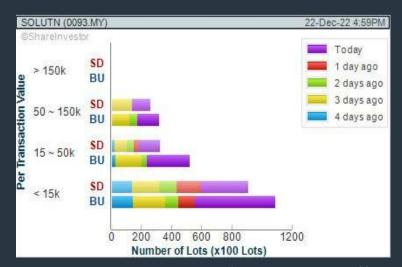
CAREPLUS GROUP BERHAD (0163) C² Chart





SOLUTION GROUP BERHAD (0093) C² Chart





Disclaimer: The information on this page is provided as a service to readers. It does not constitute financial advice and/or any investment recommendations. Past performance is not indicative of future

Analysis

Analvsis

FRIDAY DEC 23 2022 Inveșt |9

SHAREINVESTOR Nebinar



Bahasa Malaysia

Intermediate

Equities

Bersedia untuk



04.01.2023 (RABU) 8 MLM – 9 MLM

DAFTAR SEKARANG

NON SHARIAH HOT STOCK

Price & Volume Distribution Charts (as at Yesterday)

DEFINITION: Stocks with Technical Analysis showing 5-days & 10-days Moving Average Price below Close over past 1 days and with Volume Spike

CHART GUIDE: Volume Distribution Chart is a statistical interpretation of the current sentiment on each stock in graphical format. The highest bar categorized as >150k is likely to be traded by institutions or super dealers, while the lowest bar categorized as <15k usually represents retail investors. "Buy Up" refers to more buyers snatching up the lots queued at selling price. "Sell Down" refers to sellers selling their shares to the buying queue.



select BURSA > add criteria A. Criteria

> click Add Criteria

 Technical Analysis Conditions tab select (i) Moving Average Below Close (ii) Volume Spike • Fundamental Ánalysis Conditions tab >select (iii) Revenue Prices & Other Conditions tab > select (iv) Is Shariah Compliant Technical Analysis Conditions tab select (v) Moving Average **Below Close**

ShareInvestor WebPro > Screener > Market Screener (FA & TA) >

• Prices & Other Conditions tab > select (vi) Last Done Price Technical Analysis Conditions tab select (vii) Moving Average Below Close

B. Conditions (Criteria Filters)

- . Moving Average Below Close select (MA) type (5) below close price for type (3) days 2. Volume Spike - Volume type (1) greater than type (5) days average
- 3. Revenue ("000) select (more than) type (1) for the past select (1) financial year(s)
- 4. Is Shariah Compliant select NO 5. Moving Average Below Close - select (MA) type (10) below close
- 6. Last Done Price select (more than) type (0.3) 7. Moving Average Below Close select (EMA) type (5) below close
- price for type (1) days

WCEHB (3565.MY)

> 150k

50~150k

15~50k

< 15k

P

Transaction Val

Per

SD

BU

SD

BU

SD

BU

SD

BU

0

100

200

Number of Lots (x100 Lots)

> click Save Template > Create New Template type (Non-Shariah Hot Stocks) > click Create

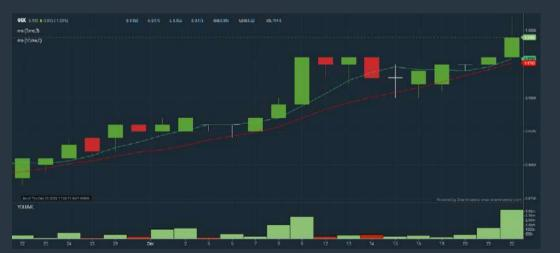
- click Save Template as > select Non-Shariah Hot Stocks > click Save
- Sort By: Select (Vol) Select (Desc)
- Mouse over stock name > Charts > click C² Charts tab or Volume Distribution


WCE HOLDINGS BERHAD (3565)



OSK HOLDINGS BERHAD (5053)

C² Chart

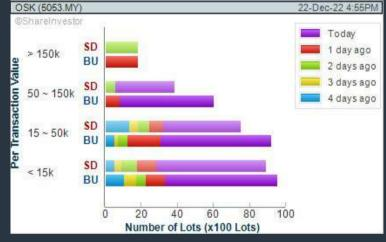




Analysis

300

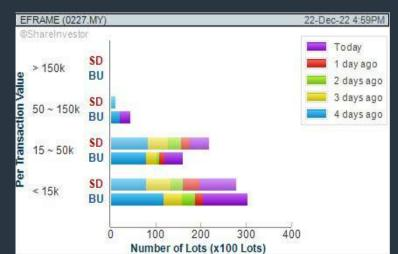
400



ECONFRAME BERHAD (0227Y)

C² Chart





Disclaimer: The information on this page is provided as a service to readers. It does not constitute financial advice and/or any investment recommendations. Past performance is not indicative of future



Today

1 day ago

2 days ago

3 days ago

4 days ago



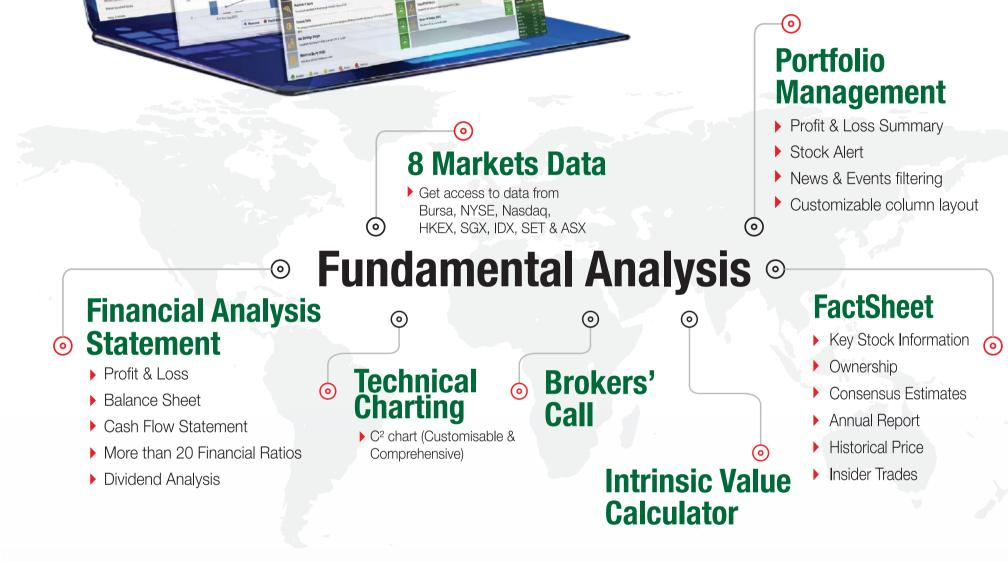
Technical Analysis

FRIDAY DEC 23 2022 Inveșt | 11

SHAREINVESTOR WEBPR

STOCK MARKET DATA AT YOUR FINGERTIPS

Powerful browser-based market analytics platform. Access from anywhere



Introducing Smiley Grid

Financial Analysis Revenue Growth Decreasing revenue in last 3 years Profit Growth ncreasing profit in latest year (with last 2 profitable year Piotroski F Score bebt to Cashflow The company has above average financial strength (Piotroski F-Score of 6-7) High debt to cash flow for most recent ve **Gross Profit Margin** \odot Free Cash Flow Consistently good gross profit margin of 20%-40% for 3 years Negative free cash flow for two years or more Net Earnings Margin Net profit margin is decreasing by 5% a year over the past 60 months. ۲ Net Earnings Margin High net profit margin of at least 20% for most recent year

 Smiley Grid makes the Factsheet fast and easy to understand.

 It is a shortcut where key financial data have now been interpreted for you, and presented in easy-to-understand, colour coded icons



Click here to start your 9 days FREE trial (Valued at RM10)



٢

UP TRENDING STOCKS

FRIDAY DEC 23, 2022

Technical Analysis

Price & Volume Distribution Charts (Over 5 trading days as at Yesterday)

DEFINITION: Stocks with Technical Analysis showing Bullish Momentum and Price Uptrend

CHART GUIDE: Volume Distribution Chart is a statistical interpretation of the current sentiment on each stock in graphical format. The highest bar categorized as >150k is likely to be traded by institutions or super dealers, while the lowest bar categorized as <15k usually represents retail investors. "Buy Up" refers to more buyers snatching up the lots queued at selling price. "Sell Down" refers to sellers selling their shares to the buying queue.



ShareInvestor WebPro > Screener > Market Screener (FA & TA) > select BURSA > add criteria A. Criteria > click Add Criteria

 Fundamental Analysis Conditions tab >select (i) Revenue
 Technical Analysis Conditions tab select (ii) Moving Average Below Close
 Technical Analysis Conditions tab select (iii) Average Volume
 Prices & Other Conditions tab > select (iv) Last Done Price
 Technical Analysis Conditions tab select (v) Moving Average Below Close

 Technical Analysis Conditions tab select (v) Moving Average Bullish Crossover

B. Conditions 1. Revenue - select (more than) type (1) for the past select (1) financial year(s) 2. Maximum Alexandro Classic and a select (114) type (20) below classic

- Moving Average Below Close select (MA) type (20) below close price for type (1) days
 Average Volume - type (5) days average volume type (10000) lots
 Last Done Price - select (more than) type (0.3)
- 5. Moving Average Below Close select (MA) type (10) below close price for type (1) days

6. Moving Average Bullish Crossover - select (MA) type (5) crossed above select (MA) type (10)

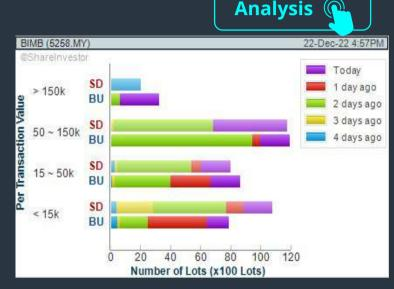
> click Save Template > Create New Template type (Non-Shariah Up-Trending Stocks) > click Create Click Save Template As > select Non-Shariah Up Trending Stocks > click Save

> click Screen Now (may take a few minutes) Sort By: Select (Vol) Select (Desc)

Mouse over stock name > Charts > click C² Charts tab or Volume Distribution

BANK ISLAM MALAYSIA BERHAD (5258)





ECO WORLD INTERNATIONAL BERHAD (5283)

C² Chart





Disclaimer: The information on this page is provided as a service to readers. It does not constitute financial advice and/or any investment recommendations. Past performance is not indicative of future results. We assume no liability for damages resulting from or arising out of the use of such information. It would be best if you did your own research to make your personal investment decisions wisely or consult a licenced investment advisor.

SHAREINVESTOR MARKET DATA PLATFORMS





BURSASTATION Advanced Charting Software (Bursa Malaysia Only)



- - 111.8

111.

IIII

FRIDAY DEC 23 2022 **Inveșt** | 13

CONTRACTOR OF CONTRACT

MAKE BETTER TRADING STRATEGIES with SHAREINVESTOR STATION

8 Markets Data

 Get access to data from Bursa, NYSE, Nasdaq, HKEX, SGX, IDX, SET & ASX

 \odot

 \odot

Intraday Data

- Market Depth
- Trade Summary Matrix & Chart

 \odot

- Times & Sales
- Intraday Market Ticker

Market Screener

- ▶ 96 criteria ranging from FA,
- TA, Consensus Estimate
- Real-time Data

Dynamic Chart

- Candlestick Pattern Recognition
- 111 Indicators

ña

▶ 39 Drawing Tools

 \odot

 \odot

▶ Performance Comparison Chart

Power Frame

 Combining few Dynamic Charts together with intraday information in one frame

 \odot

Technical Analysis

 \odot

Fundamental Analysis

Financial Analysis Statement

- Profit & Loss
- Balance Sheet
- Cash Flow Statement
- More than 20 Financial Ratios
- Dividend Analysis

Start your 18 days FREE trial now (Valued at RM82)



FactSheet

- Key Stock Information
- Ownership
- Consensus Estimates
- Annual Report
- Historical Price
- Insider Trades

VALUE STOCKS

Price & Total Shareholder Return (as at Yesterday)

DEFINITION: Share price of a company trading at a lower price as compared to its fundamentals (FA) such as financial performance and dividend, allowing it to be attractive to value investors.

CHART GUIDE: Total Shareholder Return (TSR) combines share price appreciation and dividend distributions paid to show the total return to the shareholder expressed as a percentage.



ShareInvestor WebPro > Screener > Market Screener (FA & TA) > select BURSA > add criteria A. Criteria

A. Ordena
 > click Add Criteria
 - Fundamental Analysis Conditions tab (i) Price Earnings Ratio

Fundamental Analysis Conditions tab >select (ii) CAGR of Net Earnings
Fundamental Analysis Conditions tab >select (iii) Net Debt To Equity
Fundamental Analysis Conditions tab >select (iv) Return On Equity

B. Conditions

- 1. Price Earnings Ratio select (less than) type (15) times now 2. CAGR of Net Earnings select (more than) type (10) % for the
- past type (3) financial year(s)
- 3. Net Debt To Equity select (less than) type (1) for the past
- select (1) financial year(s) 4. Return On Equity (ROE) – select (more than) type (10) % for the
- past select (1) financial year(s)

> click Save Template > Create New Template type
 (Value Stock) > click Create
 > click Save Template as > select Value Companies >

Invest |14

Fundamental Analysis

- click Save > click Screen Now (may take a few minutes)
- > Mouse over stock name > Factsheet > looking for

Total Shareholder Return > Mouse over stock name > Charts > click C2 Charts tab

Analysis

Analysis

ANCOM NYLEX BERHAD (4758)



A-RANK BERHAD (7214Y)

C² Chart



BINTULU PORT HOLDINGS BERHAD (5032)

C² Chart



Period		Dividend Received	Capital Appreciation	Total Shareholder Return	
	5 Days		+0.090	1	+9.38 %
Short Term Return	10 Days		+0.075	1	+7.69 %
	20 Days	3	+0.130	1 C	+14.13
Medium Term Return	3 Months	84	+0.070	1	+7.14 %
	6 Months	34	+0.160		+17.98
Ketur II	1 Year		+0.093	1	+9.72 %
	2 Years	8	+0.747		+246.53
Long Term Return	3 Years	27	+0.875		+500.00
	5 Years	10	+0.894		+573.08
Annualised Return	Annualised			-	+46.42


ARANK (7214.MY) Capital Appreciati Total Shareholder Return Period Divident +0.95 % +0.005 5 Days 1 Short Term 10 Days -0.025 -4.50 % Return 1.85 % 20 Days -0.010 1 3 Months 0.028 +0.010 +7.31 % 6 Months 0.028 +0.015 +8.35 % Term Retur +3.33 % 1 Year 0.028 -0.010 +8.41 % Z Years 0.050 -0.005 ong Te 0.070 +22.45 % 3 Years +0.040 5 Years 0.128 -0.091 +5.96 % Annualised Annualised . +1.16 % Return

Analysis

Period		Dividend Received	Capital Appreciation	Total Shareholder Return	
	5 Days	34	-0.040	1	-0.82 %
Short Term Return	10 Days	0.030	-0.190		-3.20 %
20	20 Days	0.030	-0.140	1	-2.22 %
	3 Months	0.030	-0.440	-	-7.81 %
Medium Term Return	6 Months	0.110	-0.580		-8.72 %
Kennin	1 Year	0.140	+0:140		+6.00 %
	2 Years	0.250	+0.050		+31.09 9
Long Term Return	3 Years	0.350	+0.420	8	+17.54
	5 Years	0.670	-1.140		-7.90 %
Annualised Return	Annualised		*	1	-1.63 %

Disclaimer: The information on this page is provided as a service to readers. It does not constitute financial advice and/or any investment recommendations. Past performance is not indicative of future results. We assume no liability for damages resulting from or arising out of the use of such information. It would be best if you did your own research to make your personal investment decisions wisely or consult a licenced investment advisor.

FRIDAY DEC 23 2022 Inveșt | 15



<u>GROWTH STOCKS</u>

Price & Total Shareholder Return (as at Yesterday)

DEFINITION: Company revenue is growing and making good quality of earnings with positive Free Cash Flow.

CHART GUIDE: Total Shareholder Return (TSR) combines share price appreciation and distributions paid to show the total return to the shareholder expressed as a percentage.



ShareInvestor WebPro > Screener > Market Screener (FA & TA) > select BURSA > add criteria

- A.Criteria 1.Fundamental Analysis Conditions tab >select (i) Free Cash Flow, (ii) Revenue Growth, (iii) Gross Profit (Earnings) Margin, (iv)
- Quality of Earnings, (v) Total Shareholder Returns, > click Add Criteria 2. Fundamental Analysis Conditions tab >select (vi) Total Share-
- holder Returns > click Add Criteria
- **B.Conditions (Criteria Filters)**
- 1.Free Cash Flow select (more than) type (1) for the past select (1) financial year(s) 2.Revenue Growth - select (more than) type (1) for the past select (1)
- financial year(s) 3.Gross Profit (Earnings) Margin - select (more than) type (30) % for
- the past select (1) financial year(s) 4. Quality of Earnings - select (more than) type (1) for the past select (1) financial year(s) 5.Total Shareholder Return - – select (more than) type (5) % for the

DNEX (4456.MY)

Period

Period

Term

Return

5 Years

Annualised

0.505

....

+0.366

- past select (3) financial year(s)
- 6. Total Shareholder Return - select (more than) type (5) % for the
- past select (5) financial year(s)
- > click Save Template > Create New Template type (Growth Companies) > click Create
- > click Save Template as > select Growth Companies > click Save

Invest |16

Fundamental Analysis

> click Screen Now (may take a few minutes) > Sort By: Select (Revenue Growth) Select (Desc) > Mouse over stock name > Factsheet > looking for **Total Shareholder Return**



Total Shareholder Return

DAGANG NEXCHANGE BERHAD (4456)



Capital opreciati Received 5 Days -0.035 -6.48 % Short Term Return 10 Days -0.055 -9.82 % 20 Days -0.100 -16.53 % 3 Months -0.300 -37.27 % 6 Months -0.265 -34.42 % 1 Year 0.006 -0.235 -30.95 % +137.67% 2 Years 0.006 +0.290 Long Tern +85.82 % 3 Years 0.006 +0.230 0.011 5 Years +0.020 +6.39 % Annualised +1.25 %

Dividend

HIBISCUS PETROLEUM BERHAD (5199)



INNOPRISE PLANTATIONS BERHAD (6262)





INNO (6262.MY) Total Shareholder Return Dividend Capital +0.030 +2.03 % 5 Days 0.030 10 Days +0.030 +4.05 % 20 Days 0.030 +0.050 +5.48 % 3 Months 0.030 +0.070+6.94 % +16.67 % 6 Months 0.100 +0.1301 Year +38.40 % 0.220 +0.260 2 Years 0.420 +0.444 +81.05 % Long Tern 3 Years 0.465 +0.633 +125.20 %

Analysis

+76.14 %

+11.99 %

Disclaimer: The information on this page is provided as a service to readers. It does not constitute financial advice and/or any investment recommendations. Past performance is not indicative of future

Analysis

Stock Scanning

Technical Analysis

 (TA) Market Scanner
 Fundamental Analysis
 (FA) Market Scanner

Monitoring

→Portfolio
 →Stock Alerts
 →Price Spread
 Calculator

Market Data

Invest |17

FRIDAY DEC 23, 2022

BURSASTATION

→Equities
→Derivatives

Professional

Charts

 →Intraday Charts
 →Interactive Charts
 →Historical Charts
 →Volume Distribution Charts Be The Intelligent Investor

Scan.

Chart.

Analyse.

Fundamentals

→Factsheets
 →Financials
 →Insider Trades





Price Movements

- →Streaming Prices
- →Time & Sales
- →Trade Summary Matrix
- →Quote Movements
- →5 Levels Market Depth
- Historical Price Download

Brought to you as a collaborative effort by ShareInvestor and Bursa Malaysia, **BursaStation Professional** is designed with you, the user, in mind, as a user-friendly yet full of powerful features that will appeal to investors/traders who need instant access to fundamental, technical, and trading data, anytime, anywhere. **BursaStation Professional** is a state-of-the-art Stock Market Tracker with Charting Software that places in your hands the power to make better investment decisions.

CLICK HERE TO START YOUR 14-DAYS FREE TRIAL

DIVIDEND STOCKS

Price & Total Shareholder Return (as at Yesterday)

DEFINITION: Company is paying out dividend with low or moderate leverage.

CHART GUIDE: Total Shareholder Return (TSR) combines share price appreciation and distributions paid to show the total return to the shareholder expressed as a percentage.



• Fundamental Analysis Conditions tab >select (i) Dividend Yield

Fundamental Analysis Conditions tab >select (ii) Dividend Payout

Fundamental Analysis Conditions tab >select (iii) Total Debt To

Fundamental Analysis Conditions tab >select (iv) Total Share-

Fundamental Analysis Conditions tab >select (v) Total Share

Fundamental Analysis Conditions tab / >select (vi) CAGR of

• Fundamental Analysis Conditions tab >select (vii) CAGR of Dividend Per Share

- **B. Conditions (Criteria Filters)**
- 1. Dividend Yield select (more than) type (1) % for the past select (1) 2. Dividend Payout (Historical) - select (between) type (0.5) to type (1
- times for the past select (1) financial y 3. Total Debt to Equity - select (less than (1) financial year(s)
- 4. Total Shareholder Return - select (mo
- past select (3) financial year(s) 5. Total Shareholder Return - - select (me past select (5) financial year(s)
- 6. CAGR of Dividend Per Share - select (less than) type 7. CAGR of Dividend Per Share - - select (more than)
- type (1) % for the past select (5) financial year(s) > click Save Template > Create New Template type
- (Dividend Companies) > click Create ect Dividend Companies >
- a few minutes) eld) Select (Desc)
- actsheet > looking for



Total Shareholder Retur

JAYCORP BERHAD (7152)

A. Criteria > click Add Criteria

Equity

(Historical)

holder Returns

holder Returns

Dividend Per Share



UNITED PLANTATIONS BERHAD (2089)

C² Chart

SHAREINVESTOR

WEBPR

step-by-step

GUIDE



20 Days +0.600 3 Nonths 0.400 +0.480 +1.140 6 Months 0.400 Term Return +1.467 1 Year 1.250 2 Years 2.200 +1.418 Long Te Return 3 Years 3,450 +3 103 5 Years 6.350 +3.318 Annualised Return

Dividend Roceives

UCHI TECHNOLOGIES BERHAD (7100)

C² Chart







	Analysis	
1	Total Shareholder R	toturn

Analysis

-3.25 % -1.32 % +3.47 %

+5.67 %

+10.07 %

+2.00 %

+6.10 %

+77.98 %

+61.15 % +10.01 %

+1.20%

+0.93 %

+4.12 %

+5.99%

+10.97 %

+19.81 %

+26.29 %

+54.26 %

+81.50 % +12.66 %

+5.69 %

 (\bigcirc)

JAYCORP (7152.MY) Dividend Capital Apprec

0.040

0.040

0.040

0.040

0.060

0.060

0.165

0.265

0.415

5 Days

10 Days

20 Days

3 Months

6 Months

1 Year

2 Years

3 Years

5 Years

Annualised

5 Deys

10 Days

Short Term

Term

Long T

UTDPLT (2089.MY) Period

Short Term

Return

-0.065

-0.050

-0.015

+0.010

-0 045

-0.115

+0.160

+0.010

Capital

+0.180

+0.140

ear(s)	> click Save Template as > sel
) type (1) for the past select	click Save
	> click Screen Now (may take
ore than) type (5) % for the	> Sort By: Select (Dividend Yie)
	> Mouse over stock name > Fa
ore than) type (5) % for the	Total Shareholder Return

	UCHITEC (/	100.1011)	
	Period		
hat the sublement of the second se		5 Days	
	Short Term Return	10 Days	
		20 Days	
		3 Nontha	
and the second sec	Medium Term Return	6 Nonths	
Furt ¹² Letterstratestration		1 Year	
		2 Years	
	Long Term Return	3 Years	
		5 Years	
a se a construir de la construir	Annualised Return	Annualised	
			ġ



Fundamental Analysis

BROKERS' CALL

Week: 16 December 2022 – 22 December 2022

FRIDAY DEC 23, 2022 Invest | 19

More Brokers' Call

AMINVESTMENT BANK See More	Call	Target Price	Release Date
Deleum Berhad (5132)	BUY	RM1.02	16 Dec 2022
Tenaga Nasional Bhd (5347)	BUY	RM11.80	19 Dec 2022
MISC Berhad (3816)	BUY	RM8.11	19 Dec 2022
V.S. Industry Berhad (6963)	BUY	RM1.05	19 Dec 2022
Gamuda Berhad (5398)	HOLD	RM4.10	19 Dec 2022

APEX	See More	Call	Target Price	Release Date
DiGi.Com Berhad (6947)		HOLD	RM3.79	19 Dec 2022

KENANGA See More	Call	Target Price	Release Date
Astro Malaysia Holdings Berhad (6399)	MARKET PERFORM	RM0.75	16 Dec 2022
Eco World Development Group Berhad (8206)	OUTPERFORM	RM0.83	19 Dec 2022
Gamuda Berhad (5398)	OUTPERFORM	RM5.15	19 Dec 2022
Aeon Credit Service (M) Berhad (5139)	OUTPERFORM	RM16.95	22 Dec 2022

MIDF	See More	Call	Target Price	Release Date
Astro Malaysia Holdings Berhad (6399)		BUY	RM0.95	16 Dec 2022
Gamuda Berhad (5398)		BUY	RM4.67	19 Dec 2022
Glomac Berhad (5020)		BUY	RM0.48	21 Dec 2022
Aeon Credit Service (M) Berhad (5139)		BUY	RM15.00	22 Dec 2022

UOB KAYHIAN See	More	Call	Target Price	Release Date
PGF Capital Berhad (8117)		BUY	RM1.36	16 Dec 2022
Senheng New Retail Berhad (5305)		BUY	RM0.75	16 Dec 2022
EG Industries Berhad (8907)		BUY	RM0.63	16 Dec 2022
V.S. Industry Berhad (6963)		BUY	RM1.40	19 Dec 2022

Disclaimer: Inve\$t does not accept any liability whatsoever for any direct, indirect or consequential losses (including loss of profit) or damages that may arise from the use of information or opinions in this publication. The information and opinions in Inve\$t are not to be considered as an offer to sell or buy any of the securities discussed. Opinions expressed are subject to change without notice. The Brokers may, from time to time, have interests or positions in the securities mentioned. For the full report on each item listed on this page, please visit https://www.shareinvestor.com/my/brokers_call.

LONG COMPANIES

DEFINITION: Top 10 stocks with Technical Analysis plus Pattern Matching by 60 pre-defined indicators by the system showing a higher probability of bullish sentiment on the share price.



ShareInvestor WebPro > Screener > Predefined TA Screens > select market BURSA > Most Long Signals > click Scan Results or mouse over each company

MCE HOLDINGS BERHAD (7004.MY) M

MCEHLDG

Price updated at 22 Dec 2022 16:59				
Last: 1.390	Change:	-0.030		Volume: 2,225
Last: 1.390	Change	(%): -2. *	11	Range: 1.360 - 1.450
TA Scanner Resu	lts based	on historio	cal data up	to 22 Dec 2022
Condition	ı	Signal		Explanation
Accumulation Dis Bullish Accumula Distribution		Long	Accumula the last 7 o	tion distribution increasing for days
Bollinger Band: Hi Above Upper Bolli Band		Neutral		ove upper bollinger band(20,2). e volume(5) is above 100,000.
MA: Long Term B Moving Average Crossover	ullish	Long	MA(50) cr the last 1 o	ossed above MA(200) within day.
MACD: Overboug	nt	Short	1. MACD H	Histogram(12,26,9) reached a

Band		
MA: Long Term Bullish Moving Average Crossover	Long	MA(50) crossed above MA(200) within the last 1 day.
MACD: Overbought	Short	 MACD Histogram(12,26,9) reached a new 6 month high. MACD Histogram(12,26,9) has been above 0 for the last 3 weeks.
Price: New 52 Week High	Long	 Stock reach a new 52 week high. Average volume(30) is above 50000.
Volume: Volume Spike	Long	 Volume is more than 500% above average volume(10). Volume above 200000. Close price above 0.10
Williams %R: Bearish Williams %R	Short	1. Williams %R(26) between 0 and -20. 2. Average volume(5) is above 100,000.

OPTIMAX HOLDINGS BERHAD M (0222.MY)

OPTIMAX

Price updated at 22 Dec 2022 16:50

Last: 0.795 Change: -0.005	Change: -0.005	Volume: 7,921
		Range: 0.790 - 0.810

TA Scanner Results based on historical data up to 22 Dec 2022				
Condition	Signal	Explanation		
Bollinger Band: High Above Upper Bollinger Band	Neutral	 High above upper bollinger band(20,2). Average volume(5) is above 100,000. 		
Donchian Channels: High Above Upper Donchian Channels	Long	High crossed above the upper Donchian Channel(14,4)		
Price: New 52 Week High	Long	 Stock reach a new 52 week high. Average volume(30) is above 50000. 		
Volume: 10 Days large value Buy Up trade	Long	 1. 150K value Buy Up greater than Sell Down by 20% for 10 days. 2. 50K-100K value Buy Up greater than Sell Down by 20% for 10 days. 3. Average volume(10) is above 1000000 		
Volume: 5 Days large value Buy Up trade	Long	 1. 150K value Buy Up greater than Sell Down by 20% for 5 days. 2. 50K-100K value Buy Up greater than Sell Down by 20% for 5 days. 3. Average volume(10) is above 1000000 		

Disclaimer: The information on this page is provided as a service to readers. It does not constitute financial advice and/or any investment recommendations. Past performance is not indicative of future results. We assume no liability for damages resulting from or arising out of the use of such information. It would be best if you did your own research to make your personal investment decisions wisely or consult a licenced investment advisor.



FRIDAY DEC 23 2022

TOPGLOV

Price updated at 22 Dec 2022 16:59				
Last: 0.755	Change: +0.035			Volume: 547,934
Last. 0.733	Last: U./35 Change (%): +4.8			Range: 0.715 - 0.760
TA Scanner Resu	ts based or	n historica	l data up	to 22 Dec 2022
Conditio	'n	Signal		Explanation
Candlestick: Bullis	h Engulfing	Long	Bullish: I	Engulfing
Volume: 10 Days large value Buy Up trade		Long	 1. 150K value Buy Up greater than Sell Down by 20% for 10 days. 2. 50K-100K value Buy Up greater than Sell Down by 20% for 10 days. 3. Average volume(10) is above 1000000 	
Volume: 5 Days large value Buy Up trade		Long	 1. 150K value Buy Up greater than Sell Down by 20% for 5 days. 2. 50K-100K value Buy Up greater than Sell Down by 20% for 5 days. 3. Average volume(10) is above 1000000 	
Williams %R: Bullis %R	sh Williams	Long	-100.	ms %R(26) between -80 and ge volume(5) is above 100,000.

SIGNATURE INTERNATIONAL BERHAD (7246.MY) M

SIGN

Price updated at 22 Dec 2022 16:52

	Change: +0.070	Volume: 6,003		
Last: 2.540	Change (%): +2.83	Range: 2.410 - 2.560		
TA Scanner Results based on historical data up to 22 Dec 2022				

Condition	Signal	Explanation	
Bollinger Band: Bullish Lower Bollinger Band Support	Long	 Low 1 day ago below lower bollinger band(20,2). Close above close 1 day ago. Average volume(5) is above 100,000. 	
Bollinger Band: Low Below Lower Bollinger Band	Neutral	 Low below lower bollinger band(20,2). Average volume(5) is above 100,000. 	
CCI: Bullish CCI Oversold And Reversing	Long	1. CCI(26) below -100 and CCI(26) 1 day ago decreasing for the last 3 days. 2. CCI(26) above CCI(26) 1 day ago	
Candlestick: Bullish Harami	Long	Bullish: Harami	
Williams %R: Bullish Williams %R	Long	1. Williams %R(26) between -80 and -100. 2. Average volume(5) is above 100,000.	

TOYO VENTURES HOLDINGS BERHAD (7173.MY) M

TOYOVEN

|--|

Change: -0.005			Volume: 7,236
Change (%): -0.59		59	Range: 0.810 - 0.855
lts based	on historio	cal data	up to 22 Dec 2022
ı	Signal		Explanation
Bollinger Band: High Above Upper Bollinger Band Donchian Channels: High Above Upper Donchian Channels MA: Short Term Bullish Moving Average Crossover MACD: Bullish MACD Crossover Volume: Volume Spike			above upper bollinger band(20,2). age volume(5) is above 100,000.
		High crossed above the upper Donchian Channel(14,4)	
		MA(10 last 1 c) crossed above MA(15) within the lay.
		the MA	CD(12,26) diff line crossed above CD(12,26) signal line. CD Histogram(12,26) is above 0.
		 Volume is more than 500% above average volume(10). Volume above 200000. Close price above 0.10 	
	Change Its based gh nger Is: High chian ullish rossover .CD	Change (%):-O.!Its based on historioIts highIts high <td< td=""><td>Change (%):-0.59Its based on historical dataIts highLongIts highLongIts highIts highLongIts highCDLongIts highCopikeLongIts highLongIts highLongLongLongLongLongLongLongLongLongLongLongLongLong<tr< td=""></tr<></td></td<>	Change (%):-0.59Its based on historical dataIts highLongIts highLongIts highIts highLongIts highCDLongIts highCopikeLongIts highLongIts highLongLongLongLongLongLongLongLongLongLongLongLongLong <tr< td=""></tr<>





RESERVOIR LINK ENERGY BERHAD (0219.MY) M

RL

Price updated at 22 Dec 2022 16:58

Last: 0.375	Change: +0.005	Volume: 46,051	
Last: 0.375	Change (%): +1.35	Range: 0.365 - 0.375	
TA Scanner Results based on historical data up to 22 Dec 2022			

Condition	Signal	Explanation	
CCI: Bullish CCI Oversold And Reversing	Long	 CCI(26) below -100 and CCI(26) 1 day ago decreasing for the last 3 days. CCI(26) above CCI(26) 1 day ago 	
Volume: 10 Days large value Buy Up trade	Long	 1. 150K value Buy Up greater than Sell Down by 20% for 10 days. 2. 50K-100K value Buy Up greater than Sell Down by 20% for 10 days. 3. Average volume(10) is above 1000000 	
Volume: 5 Days large value Buy Up trade		 1. 150K value Buy Up greater than Sell Down by 20% for 5 days. 2. 50K-100K value Buy Up greater than Sell Down by 20% for 5 days. 3. Average volume(10) is above 1000000 	
Williams %R: Bullish Williams %R	Long	1. Williams %R(26) between -80 and -100. 2. Average volume(5) is above 100,000.	

CITAGLOBAL BERHAD **Y**ĨÎ (7245.MY)

CITAGLB

Price updated at 22 Dec 2022 16:59

Last: 0.295	Change: +0.005	Volume: 541,899	
Last: 0.295	Change (%): +1.72	Range: 0.285 - 0.310	

TA Scanner Results based on historical data up to 22 Dec 2022

Condition	Signal	Explanation
Bollinger Band: Bullish Long Term Volatility Breakout and Trending	Long	 Close price above upper bollinger band(33,1). Volume above average volume(50). Average volume(50) is above 300,000.
Bollinger Band: Bullish Short Term Volatility Breakout and Trending	Long	 Close price above upper bollinger band(33,1). Volume above average volume(10). Average volume(10) is above 300,000.
Bollinger Band: High Above Upper Bollinger Band		 High above upper bollinger band(20,2). Average volume(5) is above 100,000.
Candlestick: Bullish Engulfing	Long	Bullish: Engulfing
Price: New 52 Week High Long		 Stock reach a new 52 week high. Average volume(30) is above 50000.

MICROLINK SOLUTIONS BERHAD (0126.MY) Mĩ

MICROLN

Price updated at 22 Dec 2022 16:52				
	Change: +0.010	Volume: 42,841		
Last: 0.955	Change (%): +1.06	Range: 0.935 - 0.955		
TA Scanner Results based on historical data up to 22 Dec 2022				

Condition	Signal	Explanation		
Candlestick: Bullish Hammer	Long	Bullish: Hammer		
Volume: 10 Days large value Buy Up trade	Long	 1. 150K value Buy Up greater than Sell Down by 20% for 10 days. 2. 50K-100K value Buy Up greater than Sell Down by 20% for 10 days. 3. Average volume(10) is above 1000000 		

SDS GROUP BERHAD (0212.MY) Mĩ

SDS

	000				
Price updated at 22 Dec 2022 16:59					
	Last: 0.780	Change: -0.020			Volume: 12,024
	Last: U.70U	Change (%): -2.5		50	Range: 0.775 - 0.805
	TA Scanner Resu	lts based	on historio	cal data	a up to 22 Dec 2022
	Condition	า	Signal	Explanation	
		Donchian Channels: High Above Upper Donchian Channels			rossed above the upper Donchian vel(14,4)
	Price: New 52 Week HighLongVolume: 10 Days large value Buy Up tradeLongVolume: 5 Days large value Buy Up tradeLong		Long		ck reach a new 52 week high. rage volume(30) is above 50000.
			Long	Down 2. 50K Sell Do	K value Buy Up greater than Sell by 20% for 10 days. -100K value Buy Up greater than own by 20% for 10 days. rage volume(10) is above 1000000
			Long	Down 2. 50K Sell Do	K value Buy Up greater than Sell by 20% for 5 days. -100K value Buy Up greater than own by 20% for 5 days. rage volume(10) is above 1000000
	Williams %R: Bear Williams %R	rish	Short		iams %R(26) between 0 and -20. rage volume(5) is above 100,000.

ECONPILE HOLDINGS BERHAD (5253.MY) **M**

ECONBHD

Price updated at 22 Dec 2022 16:59

0 170	Change: -0.005	Volume: 28,248
Last: 0.170	Change (%): -2.86	Range: 0.170 - 0.180
TA Scanner Resu	lts based on historical data up	to 22 Dec 2022

Condition	Signal	Explanation							
Bollinger Band: Bullish Long Term Volatility Breakout and Trending	Long	 Close price above upper bollinger band(33,1). Volume above average volume(50). Average volume(50) is above 300,000. 							
Bollinger Band: Bullish Short Term Volatility Breakout and Trending	Long	 Close price above upper bollinger band(33,1). Volume above average volume(10). Average volume(10) is above 300,000. 							
Bollinger Band: High Above Upper Bollinger Band	Neutral	 High above upper bollinger band(20,2). Average volume(5) is above 100,000. 							
DM: Bullish Directional Movement	Long	-DI(14) crossed below +DI(14)							
Williams %R: Bearish Williams %R	Short	 Williams %R(26) between 0 and -20. Average volume(5) is above 100,000. 							

Disclaimer: The information on this page is provided as a service to readers. It does not constitute financial advice and/or any investment recommendations. Past performance is not indicative of future results. We assume no liability for damages resulting from or arising out of the use of such information. It would be best if you did your own research to make your personal investment decisions wisely or consult a licenced investment advisor.

Condition	Signal	Explanation
Volume: 5 Days large value Buy Up trade	Long	 1. 150K value Buy Up greater than Sell Down by 20% for 5 days. 2. 50K-100K value Buy Up greater than Sell Down by 20% for 5 days. 3. Average volume(10) is above 1000000
Williams %R: Bullish Williams %R	Long	1. Williams %R(26) between -80 and -100. 2. Average volume(5) is above 100,000.

CEO Suite

66

FRIDAY DEC 23 2022 Invest | 22

Cort

BUILDING A MINDSET FOR INVESTING

Unit Trusts and PRS offer a diversification strategy for investors **CEO Suite**

here's a saying in investment, "The biggest risk of all is not taking one." It's been an interesting two years in the investment arena, when a sprinkling of the population woke up to realise they were home-bound in a pandemic, cash rich with limited spending options and so they took to the stock market and other alternative investing streams to try their hand at growing their money.

This was great, but many dropped out eventually as routine kicked back in once normalcy resumed.

The level of awareness on the pertinence of investment is still alarmingly low among the Malaysian public. The Federation of Investment Managers Malaysia (FIMM) conducted an Investors' Financial Literacy Survey on Unit Trusts Schemes (UTS), Private Retirement Schemes (PRS) and Retirement Planning in 2021 and found that one of the key reasons people shied away from investing in these instruments was 'limited knowledge.'

The results of the survey also indicated that many respondents had qualms about their ability to meet retirement goals.

"Awareness has not trickled down to the masses. We have strived to build the foundation over the past two years, but there is still a lot to be done," said Kaleon Leong Rahan, FIMM's CEO. FIMM is striving to grow awareness towards investing in UTS and PRS among more Malaysians



FRIDAY DEC 23 2022 Invest | 23

"

In a bid to engage the public and impart financial literacy, FIMM has created a traction on social media providing the 101 basics on UTS and PRS investing. However, the organisation is now banging on upping the ante in education and awareness, aligned to the rising sophistication and investment understanding of a segment of investors and public.

"Our last annual convention in October covered contemporary issues post-pandemic. We had speakers drive important conversations on the state of the economy post-pandemic and the value of diversification and managing your portfolio towards achieving investment goals,"

"



"

I hope FIMM's efforts can contribute to at least 30 million unit holder accounts by 2030. Kaleon explained.

The session also touched on fees and charges imposed by agents, alternative investment options and discussed the types of investment scams in the market today.

At the current level of 24 million unit holder accounts, back of the envelope calculations suggest there are about 8 million individual investors in the country, assuming each investor holds about three accounts, this translates to an investor population of about 25% only.

"This remaining 75% offers an expansionary opportunity for the unit trust industry."

DRIVING INTEREST IN UTS AND PRS

"There are three key reasons driving the investment appetite for UTS and PRS. The first is to have regular income or retirement savings. This really is a big driving force because many people have started to realise they do not have enough for retirement," Kaleon pointed out.

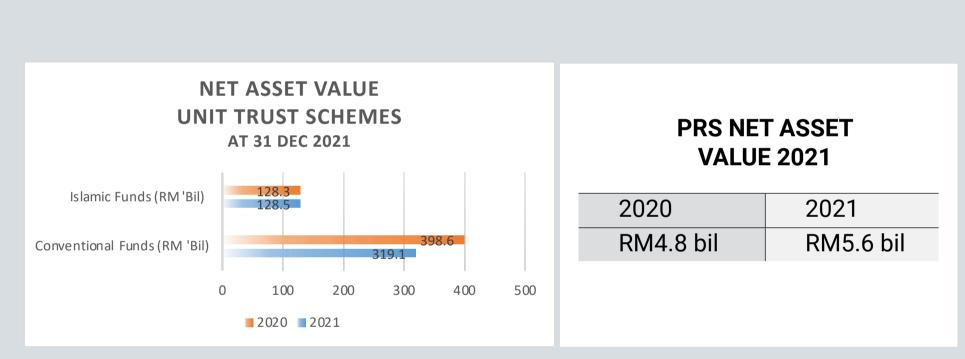
He cited the second reason as seeking fund management expertise. People who want to invest may not necessarily have the skills or knowledge to do so, but through UTS, they get fund management expertise at a minimum cost.

"Some people do debate that it is expensive but this isn't so. Especially when you compare it to the risks and costs involved in yourself learning through trial and error," he stressed.

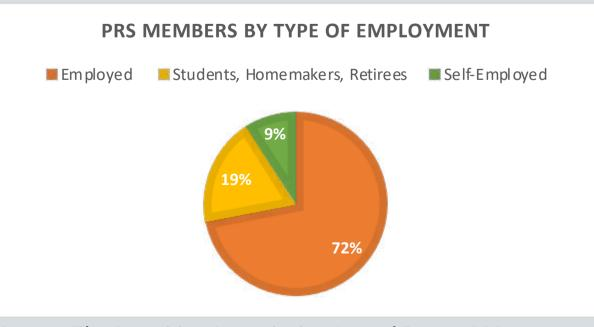
WE DID A SURVEY ON THE FEES AND CHARGES TWO YEARS AGO AND IT HAS ACTUALLY COME DOWN. APART FROM FEES AND CHARGES, INVESTORS SHOULD BE AWARE OF THE SERVICES EXPECTED FROM THEIR CONSULTANTS. Lastly, it's the simplicity in investing that is a draw. It can be done via agents or via digital platforms. Investment funds can also utilise EPF contributions, which add diversity to an individual's investment portfolio.

Kaleon, who was recently appointed as a Board Member of the International Investment Fund Association (IIFA), noted that investment instruments are getting increasingly innovative and simple to engage in. Progression in shifting towards an investing mindset is when excess funds are invested to generate returns. According to the Securities Commission's Annual report 2021, UTS as of 31 December 2021 recorded a net asset value of RM526.9 billion, a 1.4% increase from the previous year.

In terms of PRS, the report stated that Net Asset Value (NAV) in 2021 was RM5.6 billion, up from RM4.8 billion in 2020. The report found that investment in PRS was most prevalent among those aged 30 to 39, at 34%, while 23% of PRS investors were aged below 30 years. Findings revealed that only 9% of PRS investors were self-employed, while students, homemakers and retirees made up 19% of the investors. Nearly three quarters were employed individuals.



Source: The Securities Commission Annual Report 2021



Source: The Securities Commission Annual Report 2021

FRIDAY DEC 23 2022 Invest | 27

Kaleon disclosed that FIMM intends to empower the youth with better financial literacy through programmes conducted at school, colleges and university levels, while another key area of focus was the B40 community.

"We are working with a few government agencies to explore untapped potential. At the same time we are cognizant of the need to remain empathetic towards their plight as this community emerges financially scathed by the effects of the pandemic," he said.

THE IMPETUS TO INVEST

"In today's economy, it's not about having money, it's about growing it," reminds Kaleon.

"In the past, it was always about investing for a rainy day, but now, with high inflation and rising costs, by the time you save up it will rarely suffice to get what you want," he noted.

An important factor in investing is to be well researched - to know your risk appetite and make sure it commensurates with the fund you choose, and most importantly, to read the offer documents that highlights the risks, fees and how the fund works.

"Caveat emptor, buyers beware. We have noticed that a lot of scams happen because the investors do not bother to double check or read about their investments," he pointed out.

With digitalisation, Kaleon said it was very easy to access investment portals and monitor their own investments.

A growing interest in investing today is in ESG funds. ESG assets tend to perform with more resilience. At the height of the Covid-19 crisis, these assets deteriorated at a much lower rate than other assets as noted by the Asian Development Bank Institute. "Awareness for ESG has gotten wider. Two years ago there were about 20 ESG-compliant funds, but this year there are about 30. By 2030, we are looking at about 100 funds available in the market for investors," Kaleon informed.

In 2020, regulatory bodies have prioritised the growth of Sustainable and Responsible Investments (SRI) and leverage on the Islamic Capital market



to drive SRI. The Securities Commission will be developing the Guiding Principles on SRI Taxonomy for the Malaysian capital market, a key pillar into the nation's sustainable agenda to transition into a low carbon economy.

In terms of FIMM's involvement in the ESG-sphere, it participates in the Product and Innovation sub-committee of the Joint Committee on Climate Change (JC3), a collaboration between Bank Negara Malaysia and Securities Commission Malaysia. Additionally, FIMM is also on the International Investment Funds Association's (IIFA) ESG working group. These efforts enable FIMM to learn and observe from domestic and jurisdictional developments.



FRIDAY DEC 23 2022 Invest | 29

GROWTH FOR 2022 LIKELY TO SURPASS EARLIER **FORECAST OF** 6.5% TO 7% - PM

A ccording to Prime Minister Datuk Seri Anwar Ibrahim, who is also the Finance Minister, Malaysia's gross domestic product (GDP) growth for this year is very likely to exceed the earlier projection of between 6.5% and 7%. He said that sentiment remains positive at the end of 2022, with encouraging economic performance following the reopening of the economy amid the transition to the Covid-19 endemic phase. He noted during the tabling of the Consolidated Fund (Expenditure on Account) Bill 2022 and motion for interim development expenditure estimates for 2023 in the Dewan Rakyat that the unemployment rate also dropped to 3.6% in October 2022. However, labour participation has not returned fully to the level before the Covid-19 crisis when the unemployment rate was 3.3%. The jobless rate for youth below 25 years old is still worryingly high at 10%.

He said the entanglement of geopolitical conflicts has led to global inflationary pressures and weakened economic growth, and the surge in commodity and food prices has adversely impacted Malaysians in terms of cost of living. He noted that the International Monetary Fund has forecast that global economic growth would slow from 3.2% in 2022 to 2.7% in 2023. To deal with this significant global impact, the federal government is adopting a whole-of-nation principle. All quarters should join the government in formulating a comprehensive approach. He added that the wealthy and conglomerates that have raked in huge earnings due to rising commodity prices and government subsidies must also contribute towards improving the people's wellbeing, especially the B40 and M40 groups and petty traders. He said Padiberas Nasional Bhd, for example, has agreed to contribute RM10mil this year and RM50mil next year to help poor paddy farmers. The government, will spare no effort to strengthen the economic indicators, restore investor confidence and rebuild the country.

FRIDAY DEC 23 2022 Invest 130

The PM also said he was touched by the reception and support received from other countries that have extended their commitment and assistance to explore potential trade and investment opportunities with Malaysia. For example, His Majesty the Sultan of Brunei (Sultan Hassanal Bolkiah) has offered to have the Brunei Investment Agency explore new investments in Malaysia and hence benefit both countries. He added the International Trade and Industry Ministry and Finance Ministry have been tasked to improve the facilities for business operations and raise the quality of investments in order to generate high-income jobs for Malaysians, especially the youth. At the same time, the administration of foreign workers has been centralised at the Home Ministry to ensure that industry players can flourish, particularly those in the commodity, construction and tourism sectors.

BURSA MALAYSIA AND RAM COLLABORATE ON A NEW DEBT FUNDRAISING PLATFORM

Bursa Malaysia Berhad and RAM Holdings Berhad entered into a shareholders' agreement (SHA) on Thursday (22Dec) to develop a new debt

fundraising platform that will facilitate listed and unlisted small to midsized companies tap into a new pool of capital outside of traditional wholesale markets, offering a new avenue and greater flexibility to these companies looking to raise funds. The platform provides for a 'bond-like' experience allowing investors to invest in investment notes with credit and ESG ratings as easily as they would invest in shares in a transparent and regulated market, facilitating informed investment decisions.

FRIDAY DEC 23 2022 **Invest** | 31

Pursuant to the terms of the SHA, the joint venture shall be carried out through a new company (Newco) to be incorporated under the Companies Act 2016, whereby Bursa Malaysia will hold a 51% equity interest and RAM will hold the remaining 49%. Newco will submit an application for registration under the Securities Commission's (SC) revised Guidelines on Recognized Markets (RMO) which was recently issued on 15 November 2022.

According to Datuk Muhamad Umar Swift, Chief Executive Officer of Bursa Malaysia, this agreement marks a significant milestone in Bursa Malaysia's journey to become a multi-asset exchange. The collaboration with RAM will broaden fund raising avenues for both PLCs and unlisted entities – specifically enabling better access to both conventional and Shariah investment notes. It would be able to provide new fixed income investment opportunities to both retail and sophisticated investors. This will further create an alternative fund-raising avenue for businesses which are currently underserved in this challenging environment and for those that are not yet ready to list on the Exchange.

According to Chris Lee, Group CEO and Executive Director of RAM, to enhance transparency in the ecosystem of debt-based financing and investment, RAM will contribute its expertise in credit rating, ESG ratings and fixed income pricing.

CLOSURE OF BURSA MALAYSIA IN CONJUNCTION WITH THE CHRISTMAS AND NEW YEAR HOLIDAYS

Bursa Malaysia Berhad and its subsidiaries will be closed on these

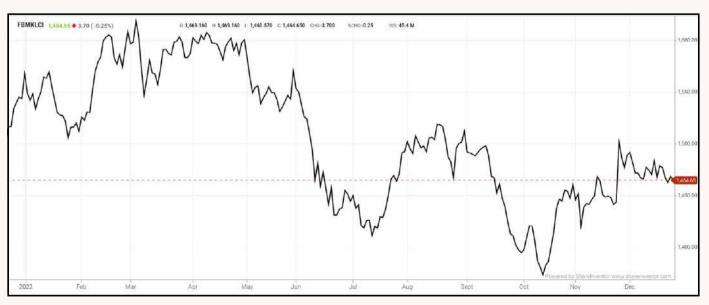
dates in conjunction with the following public holidays:

- Christmas Day: Sunday, 25 December 2022 (Public Holiday on 1. Monday, 26 December 2022) Bursa Malaysia and its subsidiaries will resume operations on Tuesday, 27 December 2022.
- New Year's Day 2023: Sunday, 1 January 2023 (Public Holiday on 2. Monday, 2 January 2023) Bursa Malaysia and its subsidiaries will resume operations on Tuesday, 3 January 2023.

Note From Publisher: Inve\$t will take a break next week. The next issue will be on Jan 6, 2023. We take this opportunity to wish all our Christian readers a Blessed Christmas. We wish everyone else Happy Holidays with the family. See you in the New Year 2023.

EYE ON THE MARKETS

This week, on Friday (23Dec), the Ringgit opened at 4.4350 against the USD from 4.4240 on Monday (19Dec). Meanwhile, the Ringgit was 3.2763 to the Sing Dollar on Friday (23Dec). On Monday (19Dec), the FBM KLCI opened at 1476.72. As at Friday (23Dec) 10:00am, the FBM KLCI is down 11.62 points for the week at 1465.10. Over in US, the overnight Dow Jones Industrial Average closed down 348.99 points (-1.05%) to 33,027.49 whilst the NASDAQ shed 233.25 points (-2.18%) to 10,476.12.



KLCI 1 Year Chart

REGIONAL MARKETS

Invest |33

Over 5 trading days



1. Price > Stock Prices
 2. Select Market: NASDAQ / NYSE / IDX / SET / HKEX / SGX (One bourse at a time)
 3. select Stocks Tab

ShareInvestor WebPro (www.shareinvestor.com/my)

 select Ranking Top Gainers or Top Losers (Over 5 Trading Days)
 Mouse over Column Layout > select Edit Customs > select Name > select Last Done Price > select 5 Days Change > select 52 Weeks High > select 52 Weeks Low > Mouse Over Column Layout > select Custom

NASDAQ (USD)											
	Top Gainers					Top Losers					
Name	Last Done	Change Over 5 Days	52 Weeks High	52 Weeks Low	Name	Last Done	Change Over 5 Days	52 Weeks High	52 Weeks Low		
MADRIGAL PHARMACEUTICALS INC	287.080	+224.180	253.950	52.330	LAM RESEARCH CORP	409.110	-36.950	731.849	299.592		
MERCADOLIBRE INC	873.260	+38.170	1,365.970	600.685	EQUINIX INC	655.080	-36.280	853.420	494.890		
BEIGENE LTD SPON ADS EACH REPR 13	229.300	+21.380	279.960	118.180	TESLA INC	125.350	-32.320	402.667	137.660		
ORD SHS					MONOLITHIC POWER SYSTEM INC	347.600	-25.700	541.390	301.690		
COCA-COLA CONSOLIDATED INC	514.410	+20.290	656.110	405.030	MICROSTRATEGY	166.230	-21.770	621.517	134.090		
OREILLY AUTOMOTIVE INC NEW	823.780	+16.580	870.920	562.900							

				NYSE	E (USD)
	Top Gair	ners			
Name	Last Done	Change Over 5 Days	52 Weeks High	52 Weeks Low	Name
BERKSHIRE HATHAWAY INC	458,700.000	+4080.000	544,389.260	393,012.250	TEXAS PACI
GENERAL ELECTRIC CO	62.210	+51.810	64.340	58.500	NVR INC
WHITE MOUNTAINS INSURANCE GROUP	1,381.800	+39.610	1,435.450	982.600	CHIPOTLE M
MAXAR TECHNOLOGIES INC	51.760	+28.660	51.930	17.510	RENREN INC
AUTOZONE INC	2,403.860	+23.410	2,610.050	1,703.320	45 ORD (POS

Top Losers										
Name	Last Done	Change Over 5 Days	52 Weeks High	52 Weeks Low						
TEXAS PACIFIC LAND CORPORATION	2,459.980	-187.400	2,739.000	946.290						
NVR INC	4,674.990	-167.330	5,978.155	3,576.010						
CHIPOTLE MEXICAN GRILL	1,407.800	-54.310	1,776.670	1,196.280						
FACTSET RESEARCH SYSTEMS	398.500	-32.560	495.395	345.920						
RENREN INC SPON ADS EACH REP 45 ORD (POST SPLIT)	1.820	-30.730	33.910	12.250						

IDX (Rupiah)												
		Top Losers										
Name	Last Done	Change Over 5 Days	52 Weeks High	52 Weeks Low	Name	Last Done	Change Over 5 Days	52 Weeks High	52 Weeks Low			
BAYAN RESOURCES TBK	18,050.000	+4875.000	18,650.000	2,580.000	KROM BANK INDONESIA TBK PT	3,260.000	-920.000	5,723.478	3,081.139			
METROPOLITAN KENTJ	21,825.000	+1500.000	24,925.000	16,950.000	GUDANG GARAM TBK	18,575.000	-575.000	33,575.000	18,100.000			
GRAHA LAYAR PRIMA	4,540.000	+1430.000	4,540.000	1,770.000	INDAH KIAT PULP & PAPER	9,200.000	-500.000	10,400.000	7,125.000			
DCI INDONESIA TBK	37,075.000	+1075.000	51,200.000	31,975.000	SEMEN INDONESIA (PERSERO)TBK	6,725.000	-500.000	8,276.972	5,833.769			
TELEFAST INDONESIA TBK	4,120.000	+860.000	5,900.000	2,620.000	PABRIK KERTAS TJIWI KIMIA	7,350.000	-450.000	8,525.000	6,175.000			

SET (Thai Baht)										
	Top Gainers						Top Losers			
Name	Last Done	Change Over 5 Days	52 Weeks High	52 Weeks Low		Name	Last Done	Change Over 5 Days	52 Weeks High	52 Weeks Low
JTS	51.250	+19.000	594.000	28.250		NEW	100.000	-15.000	121.000	46.000
KYE	330.000	+11.000	377.000	314.000		BBIK	128.000	-10.000	143.500	48.250
СНОТІ	171.000	+5.000	171.000	116.000		DELTA	704.000	-8.000	796.000	287.000
SSC	34.750	+5.000	37.500	27.500		DITTO	57.000	-7.750	94.000	18.300
ТҒМАМА	204.000	+4.500	218.000	192.000		OHTL	460.000	-6.000	610.000	316.000

HKEX (HKD)												
	Top Gainers					Top Losers						
Name	Last Done	Change Over 5 Days	52 Weeks High	52 Weeks Low	Name	Last Done	Change Over 5 Days	52 Weeks High	52 Weeks Low			
YUM CHINA HOLDINGS INC	449.000	+13.000	465.600	281.000	CANSINO BIOLOGICS INC	71.000	-14.700	188.000	40.050			
JD.COM INC	232.600	+11.000	308.200	138.900	NOAH HOLDINGS PRIVATE WEALTH AND	240.000	-10.000	307.800	200.800			
360 DIGITECH INC	77.200	+10.400	77.700	50.000	AS							
3D MEDICINES INC	41.500	+10.050	43.300	27.700	TIANQI LITHIUM CORPORATION	59.000	-8.350	88.750	57.500			
TRIP COM GROUP LTD	278.400	+10.000			ENERGY INTL INV HLDGS LTD	0.890	-7.310	9.600	0.410			
	270.100	10.000	200.200	120.000	SHANGHAI HEARTCARE MEDICAL TECH- NOLO	35.950	-7.150	105.700	27.000			

SGX (SGD)												
Top Gainers						Top Losers						
Name	Last Done	Change Over 5 Days	52 Weeks High	52 Weeks Low		Name	Last Done	Change Over 5 Days	52 Weeks High	52 Weeks Low		
DBS	34.270	+0.310	37.490	29.450		JMH USD	50.580	-0.820	62.100	42.600		
UOB	31.160	+0.290	33.330	25.910		NIO INC. USD OV	11.620	-0.240	25.350	9.000		
AZEUS	7.900	+0.250	8.200	5.180		NANOFILM	1.440	-0.150	3.880	1.180		
SHANGRI-LA HKD	6.330	+0.230	7.200	4.300		VERTEX SPAC	4.530	-0.150	5.250	4.520		
KHONG GUAN	1.500	+0.190	1.560	1.200		AEM SGD	3.580	-0.130	5.340	3.030		

Disclaimer: The information on this page is provided as a service to readers. It does not constitute financial advice and/or any investment recommendations. Past performance is not indicative of future results. We assume no liability for damages resulting from or arising out of the use of such information. It would be best if you did your own research to make your personal investment decisions wisely or consult a licenced investment advisor.

ANOTHER RPT BY GENTING MALAYSIA



Devanesan Evanson

Chief Executive Officer, Minority Shareholders Watch Group

alking about Empire Resorts Inc, shareholders of Genting Malaysia Berhad (GENM) may vividly recall how a related party transaction (RPT) entered by the Company three years ago to acquire stakes in a loss-making casino operator resulted in billion ringgits being wiped out from its market capitalization. Recall that in August 2019, GENM proceeded with an RPT to acquire a 35% stake in the loss-making Empire Resorts from Kien Huat Realty III Limited (KHR) for US\$128.6 million cash. KHR is a family vehicle of Genting Group's head Tan Sri Lim Kok Thay. When news of the RPT was announced publicly, it was met with heavy criticism from the investing fraternity.

Recently, GENM said it is investing another US\$100 million (RM438.5 million) to acquire convertible preferred stock (Series F) in Empire Resorts from KHR, raising its investment in the New York-based gaming company to US\$624.4 million. This raised GENM's investment in the New York-based gaming company to US\$624.4 million. With the latest investment, GENM's stake in Empire will increase to 76.3% assuming the full conversion of all preferred stock.

Apart from the abovementioned, GENM had completed a few rounds of investments in Empire Resorts in the past via:

- On 19 March 2020, GENM announced the subscription of up to US\$40 million of Series G Preferred Stock of Empire Resorts
- On 11 September 2020, GENM announced the subscription of up to US\$150 million of Series L Preferred Stock of Empire Resorts
- On 19 March 2021, GENM announced the subscription of up to US\$20 million of Series L Preferred Stock of Empire Resorts
- On 12 October 2021, GENM announced the subscription of up to US\$150 million of Series L Preferred Stock of Empire Resorts.

In summary, GENM's investment in Empire Resorts includes indirect ownership of 49% common stock, 100% of Series G and Series L preferred stocks. Assuming full conversion of Series F, G and L preferred stock in 2030, GENM's effective shareholding in Empire Resorts will increase to 76.3%, from 49% currently. GENM said the acquisition of preference shares would enable them to "further capitalise on the growth prospects of Empire and reinforce its position in the New York State gaming market".

MSWG'S TAKE

MSWG had commented on the RPTs entered by GENM in the past. In our view, GENM should explain how it sees the investment as being in the best interest of the Company, although the investment is not subject to shareholders' approval. The audit committee should ensure that the RPTs carried out are not detrimental to the interest of the Company and its minority shareholders. We are unsure as to the type of discussions that must have taken place before the Board approved the RPT. It must have been a unanimous or majority decision to undertake the RPT.

Perhaps, the Board may want to explain further its investment in Empire Resorts since GENM would eventually hold a 66.6% stake in Empire Resorts (assuming full conversion of Series G and L preference stock into common stock after 31 December 2030), which would already enable it to consolidate the earnings of the US casino operator into its book. These explanations are crucial to address shareholders' concerns especially given the pessimistic outlook forecasted by analysts.

Some analysts see the further capital injection into Empire Resorts as a downside risk to GENM due to the lacklustre earnings outlook of Empire Resorts. The gaming operator is expected to be loss-making over the next five years, notwithstanding its improving financial performance. Besides, they are concerned that the issuance of up to three New York downstate full casino licences in 2023 might lead to the potential cannibalisation of Resorts World Catskills and Resorts World Hudson Valley (which are operated by Empire Resorts).

As of 30 September 2022, Empire Resorts registered earnings before interest, taxes, depreciation, and amortization (EBITDA) of US\$31.8 million. For the financial year ended 31 December 2021, GENM recorded a lower share of losses in an associate amounting to RM183.8 million compared to RM285.1 million in FY2020.

This article appeared in the The Observer, a weekly newsletter published by The Minority Shareholders Watch Group (MSWG) and reproduced here with their permission. Do follow MSWG's Twitter account at @MSWGMalaysia and share your thought on their tweets from time to time.

DEFINITION: Insider Activity shows the trades made by substantial shareholders or directors of the company. Purchases by the directors and company share buyback may indicate the share price is undervalued and brings confidence to the price trend of the share price.



ShareInvestor WebPro > Fundamental > Insider Trades > click Search tab > Select Bursa > click Stock name > scroll up and leave at <Select Counter> Type Date Range for Announcement Date > click Search

Invest |37

Notice Period is 11 December – 17 December 2022						Notice Period is 11 December – 17 December 2022						
Effective Change Date	Stock Name	Buyer/ Seller Name [Classification]	Bought / (Sold) ['000]	No. of S After Tra			Buyer/ Seller Name [Classification]			Shares ide ['000]		
			Total	Total % Held					Total	Total	% Held	
14 Dec 2022 - 14 Dec 2022	ЗA	MR TEO KWEE HOCK [SSH]	73	43,979	8.993	14 Dec 2022 - 15 Dec 2022	CBIP	ZEE CAPITAL SDN BHD [SSH]	368	26,412	5.526	
12 Dec 2022 - 13 Dec 2022	ЗA	MR TEO KWEE HOCK [SSH]	139	43,906	8.978	09 Dec 2022 - 09 Dec 2022	CBIP	DATUK LIM CHAI BENG [SSH]	50	189,763	39.703	
08 Dec 2022 - 09 Dec 2022	3A	MR TEO KWEE HOCK [SSH]	160	43,766	8.95	09 Dec 2022 - 09 Dec 2022	CBIP	DATUK LIM CHAI BENG [DIR/CEO]	50	189,763	39.703	
12 Dec 2022 - 12 Dec 2022	ABMB	EMPLOYEES PROVIDENT FUND BOARD [SSH]	-1,000	162,302	10.484	09 Dec 2022 - 09 Dec 2022	CBIP	ZEE CAPITAL SDN BHD [SSH]	50	26,044	5.449	
08 Dec 2022 - 08 Dec 2022	ABMB	EMPLOYEES PROVIDENT FUND BOARD [SSH]	-86	163,302	10.549	13 Dec 2022 - 13 Dec 2022	CFM	TAN SRI DATUK SERI (DR) MAZLAN BIN LAZIM [DIR/CEO]	-100	333	0.127	
13 Dec 2022 - 13 Dec 2022	AEON	EMPLOYEES PROVIDENT FUND BOARD [SSH]	-94	151,603	10.798	08 Dec 2022 - 08 Dec 2022	CGB	MR LEE CHEE VUI [DIR/CEO]	-6,023	21,800	15.464	
12 Dec 2022 - 12 Dec 2022	AEON	EMPLOYEES PROVIDENT FUND BOARD [SSH]	721	151,698	10.805	08 Dec 2022 - 08 Dec 2022	CGB	MR LEE CHEE VUI [SSH]	-6,023	21,800	15.464	
08 Dec 2022 - 08 Dec 2022	AEON	EMPLOYEES PROVIDENT FUND BOARD [SSH]	-512	150,977	10.753	08 Dec 2022 - 08 Dec 2022	CGB	MR SOO YU CHAI [SSH]	-6,023	20,750	14.719	
07 Dec 2022 - 07 Dec 2022	AEON	EMPLOYEES PROVIDENT FUND BOARD [SSH]	169	151,489	10.79	08 Dec 2022 - 08 Dec 2022	CGB	RYRT HOLDINGS SDN. BHD. [SSH]	-6,023	20,750	14.719	
15 Dec 2022 - 15 Dec 2022	AIRPORT	KUMPULAN WANG PERSARAAN (DIPERBADANKAN) [SSH]	275	102,437	6.174	14 Dec 2022 - 14 Dec 2022	CHGP	DATO' GOH BOON KOON [SSH]	-640	37,978	7.981	
09 Dec 2022 - 09 Dec 2022 12 Dec 2022 - 12 Dec 2022	AIRPORT	EMPLOYEES PROVIDENT FUND BOARD [SSH]	100	259,727	15.654 7.681	14 Dec 2022 - 14 Dec 2022	CHGP	DATIN LEE TEOH KEE [SSH]	-640 -640	37,328	7.844	
	ALLIANZ	EMPLOYEES PROVIDENT FUND BOARD [SSH]	-0.6	13,670 13,669	7.681	14 Dec 2022 - 14 Dec 2022	CHGP	MR GOH BOON LEONG [SSH] BKNT RESOURCES SDN BHD [SSH]	-640	35,628 35,328	7.487	
08 Dec 2022 - 08 Dec 2022 13 Dec 2022 - 13 Dec 2022	AMBANK	EMPLOYEES PROVIDENT FUND BOARD [SSH]	-0.6	314,803	9.512	14 Dec 2022 - 14 Dec 2022	CHGP	DATO' GOH BOON KOON [SSH]	-640	35,328	8.116	
12 Dec 2022 - 12 Dec 2022	AMBANK	EMPLOYEES PROVIDENT FUND BOARD [SSH] EMPLOYEES PROVIDENT FUND BOARD [SSH]	-342	315,803	9.542	13 Dec 2022 - 13 Dec 2022 13 Dec 2022 - 13 Dec 2022	CHGP	MR GOH BOON LEONG [SSH]	-948	36,267	7.622	
08 Dec 2022 - 08 Dec 2022	AMBANK	EMPLOYEES PROVIDENT FUND BOARD [SSH]	-342	316,145	9.551	13 Dec 2022 - 13 Dec 2022	CHGP	BKNT RESOURCES SDN BHD [SSH]	-768	35,967	7.559	
07 Dec 2022 - 07 Dec 2022	AMBANK	EMPLOYEES PROVIDENT FUND BOARD [SSH]	-1,500	316,146	9.55	12 Dec 2022 - 13 Dec 2022	CHGP	DATIN LEE TEOH KEE [SSH]	-918	37,967	7.979	
09 Dec 2022 - 09 Dec 2022	ANCOMNY	DATO' SIEW KA WEI [DIR/CEO]	-100	202,031	22.663	12 Dec 2022 - 12 Dec 2022	CHGP	DATUK SERI CHIAU BENG TEIK [DIR/CEO]	1,241	317,572	66.739	
09 Dec 2022 - 09 Dec 2022	ANCOMNY	DATO' SIEW KA WEI [SSH]	-100	202,031	22.663	12 Dec 2022 - 12 Dec 2022	CHGP	DATUK SERI CHIAU BENG TEIK [SSH]	1,241	317,572	66.739	
09 Dec 2022 - 09 Dec 2022	APEX	DATO CHOONG CHEE MENG [DIR/CEO]	-27,034	3,316	1.637	12 Dec 2022 - 12 Dec 2022	CHGP	MR CHIAU HAW CHOON [DIR/CEO]	1,241	306,572	64.427	
09 Dec 2022 - 09 Dec 2022	APEX	DATO CHOONG CHEE MENG [DIR/CEO]	-27,034	3,316	1.637	12 Dec 2022 - 12 Dec 2022	CHGP	MR CHIAU HAW CHOON [SSH]	1,241	306,572	64.427	
07 Dec 2022 - 07 Dec 2022	APM	EMPLOYEES PROVIDENT FUND BOARD [SSH]	-300	9,862	5.044	12 Dec 2022 - 12 Dec 2022	CHGP	DIVINE INVENTIONS SDN BHD [SSH]	1,241	306,572	64.427	
15 Dec 2022 - 15 Dec 2022	ARTRONIQ	MR PUA KONG HOI [SSH]	-585	31,688	9.97	12 Dec 2022 - 12 Dec 2022	CHGP	CHIN HIN GROUP BERHAD [SSH]	1,241	306,572	64.427	
15 Dec 2022 - 15 Dec 2022	ARTRONIQ	YEOH GUAN FOOK [SSH]	2,150	20,219	6.362	12 Dec 2022 - 12 Dec 2022	CHGP	DATIN SERI WONG MEE LENG [SSH]	1,241	306,572	64.427	
14 Dec 2022 - 14 Dec 2022	ARTRONIQ	PUA KONG HOI [SSH]	-6,250	32,273	10.154	12 Dec 2022 - 12 Dec 2022	CHGP	PP CHIN HIN REALTY SDN BHD [SSH]	1,241	306,572	64.427	
12 Dec 2022 - 13 Dec 2022	ARTRONIQ	MR PUA KONG HOI [SSH]	-17,146	38,523	12.121	08 Dec 2022 - 08 Dec 2022	CHGP	DATUK SERI CHIAU BENG TEIK [DIR/CEO]	610	316,331	66.767	
12 Dec 2022 - 12 Dec 2022	ASIAPLY	MR LIM TECK SENG [DIR/CEO]	100	1,600	0.172	08 Dec 2022 - 08 Dec 2022	CHGP	DATUK SERI CHIAU BENG TEIK [SSH]	610	316,331	66.767	
13 Dec 2022 - 13 Dec 2022	ASTRO	EMPLOYEES PROVIDENT FUND BOARD ("EPF") [SSH]	-3,000	317,430	6.087	08 Dec 2022 - 08 Dec 2022	CHGP	CHIN HIN GROUP BERHAD [SSH]	610	305,331	64.445	
08 Dec 2022 - 08 Dec 2022	AXIATA	EMPLOYEES PROVIDENT FUND BOARD [SSH]	1	1,533,208	16.707	08 Dec 2022 - 08 Dec 2022	CHGP	MR CHIAU HAW CHOON [SSH]	610	305,331	64.445	
13 Dec 2022 - 13 Dec 2022	AXREIT	EMPLOYEES PROVIDENT FUND BOARD [SSH]	-286	258,323	15.741	08 Dec 2022 - 08 Dec 2022	CHGP	MR CHIAU HAW CHOON [DIR/CEO]	610	305,331	64.445	
12 Dec 2022 - 12 Dec 2022	AXREIT	EMPLOYEES PROVIDENT FUND BOARD [SSH]	-558	258,609	15.759	08 Dec 2022 - 08 Dec 2022	CHGP	DIVINE INVENTIONS SDN BHD [SSH]	610	305,331	64.445	
08 Dec 2022 - 08 Dec 2022	AXREIT	EMPLOYEES PROVIDENT FUND BOARD [SSH]	-262	259,167	15.793	08 Dec 2022 - 08 Dec 2022	CHGP	DATIN SERI WONG MEE LENG [SSH]	610	305,331	64.445	
07 Dec 2022 - 07 Dec 2022	AXREIT	EMPLOYEES PROVIDENT FUND BOARD [SSH]	-154	259,429	15.809	08 Dec 2022 - 08 Dec 2022	CHGP	PP CHIN HIN REALTY SDN BHD [SSH]	610	305,331	64.445	
15 Dec 2022 - 15 Dec 2022	BAUTO	KUMPULAN WANG PERSARAAN (DIPERBADANKAN) [SSH]	-152	59,423	5.108	08 Dec 2022 - 09 Dec 2022	CHGP	DATIN LEE TEOH KEE [SSH]	-300	38,886	8.172	
14 Dec 2022 - 14 Dec 2022	BAUTO	ABRDN PLC [SSH]	-422	69,575	5.983	13 Dec 2022 - 13 Dec 2022	СННВ	TAN SRI LEE KIM TIONG @ LEE KIM YEW [SSH]	-1,500	171,024	57.635	
14 Dec 2022 - 14 Dec 2022	BAUTO	ABRDN HOLDINGS LIMITED (FORMERLY KNOWN AS ABER- DEEN ASSET MANAGEMENT PLC) [SSH]	-422	69,575	5.983	13 Dec 2022 - 13 Dec 2022	СННВ	TAN SRI LEE KIM TIONG @ LEE KIM YEW [DIR/CEO]	-1,500	171,024	57.635	
14 Dec 2022 - 14 Dec 2022	BAUTO	ABRDN MALAYSIA SDN BHD [SSH]	-422	68,456	5.887	13 Dec 2022 - 15 Dec 2022	CHINHIN	DATUK SERI CHIAU BENG TEIK JP [DIR/CEO]	2,300	981,317	55.46	
13 Dec 2022 - 13 Dec 2022	BAUTO	EMPLOYEES PROVIDENT FUND BOARD [SSH]	-683	192,404	16.545	13 Dec 2022 - 15 Dec 2022	CHINHIN	DATUK SERI CHIAU BENG TEIK JP [SSH]	2,300	981,317	55.46	
14 Dec 2022 - 14 Dec 2022	BAUTO	KUMPULAN WANG PERSARAAN (DIPERBADANKAN) [SSH]	-422	59,575	5.123	08 Dec 2022 - 12 Dec 2022	CHINHIN	DATUK SERI CHIAU BENG TEIK JP [SSH]	1,845	979,018	55.33	
12 Dec 2022 - 12 Dec 2022	BAUTO	EMPLOYEES PROVIDENT FUND BOARD [SSH]	-153	193,087	16.604	08 Dec 2022 - 12 Dec 2022	CHINHIN	DATUK SERI CHIAU BENG TEIK JP [DIR/CEO]	1,845	979,018	55.33	
09 Dec 2022 - 09 Dec 2022	BAUTO	EMPLOYEES PROVIDENT FUND BOARD [SSH]	-1,100	193,239	16.617	14 Dec 2022 - 14 Dec 2022	CIMB	KUMPULAN WANG PERSARAAN (DIPERBADANKAN) [SSH]	-32	696,084	6.53	
09 Dec 2022 - 09 Dec 2022	BAUTO	KUMPULAN WANG PERSARAAN (DIPERBADANKAN) [SSH]	-400	59,997	5.159	13 Dec 2022 - 13 Dec 2022	CIMB	KUMPULAN WANG PERSARAAN (DIPERBADANKAN) [SSH]	1,034	696,115	6.53	
07 Dec 2022 - 07 Dec 2022	BAUTO	EMPLOYEES PROVIDENT FUND BOARD [SSH]	-97	194,339	16.712	12 Dec 2022 - 12 Dec 2022	CIMB	EMPLOYEES PROVIDENT FUND BOARD [SSH]	-3,771	1,422,550	13.34	
13 Dec 2022 - 13 Dec 2022	BIMB	EMPLOYEES PROVIDENT FUND BOARD [SSH]	-105	305,518	14.175	09 Dec 2022 - 09 Dec 2022	CIMB	EMPLOYEES PROVIDENT FUND BOARD [SSH]	8,019	1,426,320	13.37	
12 Dec 2022 - 12 Dec 2022	BIMB	EMPLOYEES PROVIDENT FUND BOARD [SSH]	-278	305,623	14.18	08 Dec 2022 - 08 Dec 2022	CIMB	EMPLOYEES PROVIDENT FUND BOARD [SSH]	8,989	1,418,301	13.3	
07 Dec 2022 - 07 Dec 2022	ВІМВ	EMPLOYEES PROVIDENT FUND BOARD [SSH]	250	305,901	14.193	08 Dec 2022 - 08 Dec 2022	CIMB	KUMPULAN WANG PERSARAAN (DIPERBADANKAN) [SSH]	500 12,022	695,082 1,409,312	6.52 13.21	
09 Dec 2022 - 09 Dec 2022	BJCORP	TAN SRI DATO' SERI VINCENT TAN CHEE YIOUN [DIR/CEO]	-45,000	1,892,414	33.738	07 Dec 2022 - 07 Dec 2022	СІМВ		7,205	1,397,290	13.21	
09 Dec 2022 - 09 Dec 2022	BJCORP	TAN SRI DATO' SERI VINCENT TAN CHEE YIOUN [SSH]	-45,000	1,865,145	33.252	06 Dec 2022 - 06 Dec 2022 05 Dec 2022 - 05 Dec 2022	СІМВ	EMPLOYEES PROVIDENT FUND BOARD [SSH] EMPLOYEES PROVIDENT FUND BOARD [SSH]	6,690	1,397,290	13.03	
09 Dec 2022 - 09 Dec 2022	BJFOOD	TAN SRI DATO' SERI VINCENT TAN CHEE YIOUN [SSH]	95	979,707	55.847	13 Dec 2022 - 13 Dec 2022	CLMT	EMPLOYEES PROVIDENT FOND BOARD [SSH]	-216	300,581	13.62	
15 Dec 2022 - 15 Dec 2022	BJLAND	BERJAYA CORPORATION BERHAD [SSH]	100,000	3,869,722	78.645	12 Dec 2022 - 12 Dec 2022	CLMT	EMPLOYEES PROVIDENT FUND BOARD [SSH]	-608	300,796	13.63	
15 Dec 2022 - 15 Dec 2022	BJLAND	BERJAYA GROUP BERHAD [SSH]	100,000	3,451,622	70.148	08 Dec 2022 - 08 Dec 2022	CLMT	EMPLOYEES PROVIDENT FUND BOARD [SSH]	-600	301,404	13.657	
15 Dec 2022 - 15 Dec 2022	BJLAND	TERAS MEWAH SDN BHD [SSH]	100,000	1,036,489	21.065	07 Dec 2022 - 07 Dec 2022	CLMT	EMPLOYEES PROVIDENT FUND BOARD [SSH]	-100	302,004	13.684	
14 Dec 2022 - 15 Dec 2022	BJLAND	TAN SRI DATO' SERI VINCENT TAN CHEE YIOUN [SSH]	100,082	4,173,460	84.818	13 Dec 2022 - 13 Dec 2022	CTOS	EMPLOYEES PROVIDENT FUND BOARD [SSH]	600	158,606	6.866	
12 Dec 2022 - 13 Dec 2022	BJLAND	TAN SRI DATO' SERI VINCENT TAN CHEE YIOUN [SSH]	513	4,073,378	82.784	12 Dec 2022 - 12 Dec 2022	CTOS	EMPLOYEES PROVIDENT FUND BOARD [SSH]	436	158,007	6.84	
08 Dec 2022 - 09 Dec 2022	BJLAND	TAN SRI DATO' SERI VINCENT TAN CHEE YIOUN [SSH]	600	4,072,865	82.774	09 Dec 2022 - 09 Dec 2022	CTOS	EMPLOYEES PROVIDENT FUND BOARD [SSH]	1,178	157,570	6.821	
12 Dec 2022 - 12 Dec 2022	BONIA	MR CHIANG SANG SEM [DIR/CEO]	-1,800	144,936	72.11	08 Dec 2022 - 08 Dec 2022	CTOS	EMPLOYEES PROVIDENT FUND BOARD [SSH]	719	156,392	6.77	
12 Dec 2022 - 12 Dec 2022	BONIA	MR CHIANG SANG SEM [SSH]	-1,800	132,502	65.923	07 Dec 2022 - 07 Dec 2022	CTOS	EMPLOYEES PROVIDENT FUND BOARD [SSH]	737	155,673	6.739	
12 Dec 2022 - 12 Dec 2022	BORNOIL	DATUK JOSEPH LEE YOK MIN @ AMBROSE [DIR/CEO]	13,000	1,560,217	16.148	15 Dec 2022 - 15 Dec 2022	CYPARK	DATUK ABDUL MALEK BIN ABDUL AZIZ [DIR/CEO]	-50	12	0.002	
08 Dec 2022 - 08 Dec 2022	BURSA	EMPLOYEES PROVIDENT FUND BOARD [SSH]	200	81,391	10.057	14 Dec 2022 - 14 Dec 2022	CYPARK	MR CHUNG CHEE YANG [SSH]	700	75,000	12.737	
07 Dec 2022 - 07 Dec 2022	BURSA	EMPLOYEES PROVIDENT FUND BOARD [SSH]	500	81,191	10.032	12 Dec 2022 - 12 Dec 2022	CYPARK	MR CHUNG CHEE YANG [SSH]	400	74,300	12.618	
14 Dec 2022 - 14 Dec 2022	CAB	MR CHUAH AH BEE [DIR/CEO]	10	320,758	45.734	08 Dec 2022 - 08 Dec 2022	CYPARK	MR CHUNG CHEE YANG [SSH]	300	73,900	12.55	
14 Dec 2022 - 14 Dec 2022	CAB	MADAM CHAN KIM KEOW [SSH]	10	122,926	17.527	14 Dec 2022 - 14 Dec 2022	D&O	MR WONG MENG TAK [DIR/CEO]	-25	1,448	0.117	
14 Dec 2022 - 15 Dec 2022	CBIP	DATUK LIM CHAI BENG [SSH]	368	190,131	39.78	13 Dec 2022 - 13 Dec 2022	DIALOG	EMPLOYEES PROVIDENT FUND BOARD [SSH]	612	816,157	14.46	
14 Dec 2022 - 15 Dec 2022	CBIP	DATUK LIM CHAI BENG [DIR/CEO]	368	190,131	39.78	14 Dec 2022 - 14 Dec 2022	DIALOG	KUMPULAN WANG PERSARAAN (DIPERBADANKAN) [SSH]	7	527,435	9.35	
		tivity is extracted from www.shareinvestor.com/fundam										

The Information in Insider Activity is extracted from <u>www.shareinvestor.com/fundamental/insider_trades</u>. The information on this page is provided as a service to readers. It does not constitute financial advice and/or any investment recommendations. We assume no liability for damages resulting from or arising out of the use of such information. Whilst every effort is made to ensure accuracy, the information presented is not the official record of shareholder filings. Readers are advised to read the original filings on the Bursa Malaysia website at www.bursamalaysia.com





www.purnellwatches.com



Notice Period is 11 December – 17 December 2022

FRIDAY DEC 23, 2022

Notice Period is 11 December – 17 December 2022

Invest |38

		ecember 2022	Bought	No. of Shares				– 17 December 2022		ought Sold) After Tred	
Effective Change Date	Stock Name	Buyer/ Seller Name [Classification]	/ (Sold) ['000]	After Tra		Effective Change Date	Stock Name	Buyer/ Seller Name [Classification]		After Tra	
	Nume		Total	Total	% Held		Nume		Total	Total	% Held
12 Dec 2022 - 12 Dec 2022	DIALOG	EMPLOYEES PROVIDENT FUND BOARD [SSH]	230	815,545	14.45	09 Dec 2022 - 09 Dec 2022	HARNLEN	MR LOW KWEK LEE [SSH]	25	118,488	57.785
13 Dec 2022 - 13 Dec 2022	DIALOG	KUMPULAN WANG PERSARAAN (DIPERBADANKAN) [SSH]	138	527,427	9.35	09 Dec 2022 - 09 Dec 2022	HARNLEN	MR LOW KUECK SHIN [DIR/CEO]	25	118,438	57.76
09 Dec 2022 - 09 Dec 2022	DIALOG	EMPLOYEES PROVIDENT FUND BOARD [SSH]	522	815,315	14.45	09 Dec 2022 - 09 Dec 2022	HARNLEN	LOW KUEK KONG [DIR/CEO]	25	118,388	57.736
12 Dec 2022 - 12 Dec 2022	DIALOG	KUMPULAN WANG PERSARAAN (DIPERBADANKAN) [SSH]	52	527,289	9.35	09 Dec 2022 - 09 Dec 2022	HARNLEN	MR LOW KUEK KONG [SSH]	25	118,388	57.736
08 Dec 2022 - 08 Dec 2022	DIALOG	EMPLOYEES PROVIDENT FUND BOARD [SSH]	918	814,793	14.44	09 Dec 2022 - 09 Dec 2022	HARNLEN	MR LOW KUECK SHIN [SSH]	25	118,388	57.736
09 Dec 2022 - 09 Dec 2022	DIALOG	KUMPULAN WANG PERSARAAN (DIPERBADANKAN) [SSH]	118	527,237	9.35	09 Dec 2022 - 09 Dec 2022	HARNLEN	TAN SRI DATO' LOW NAM HUI (DECEASED) [SSH]	25	117,988	57.541
07 Dec 2022 - 07 Dec 2022	DIALOG	EMPLOYEES PROVIDENT FUND BOARD [SSH]	534	813,874	14.42	09 Dec 2022 - 09 Dec 2022	HARNLEN	LNH ENTERPRISE SDN. BHD. [SSH]	25	49,837	24.305
12 Dec 2022 - 12 Dec 2022 09 Dec 2022 - 09 Dec 2022	DIGI	EMPLOYEES PROVIDENT FUND BOARD [SSH] EMPLOYEES PROVIDENT FUND BOARD [SSH]	253 304	1,148,994 1,148,741	9.794 9.792	07 Dec 2022 - 07 Dec 2022 07 Dec 2022 - 07 Dec 2022	HARNLEN	MR LOW KWEK LEE [DIR/CEO] MR LOW KWEK LEE [SSH]	-25 -25	118,513 118,463	57.797 57.773
08 Dec 2022 - 08 Dec 2022	DIGI	EMPLOYEES PROVIDENT FOND BOARD [SSH]	304	1,148,437	9.792	13 Dec 2022 - 13 Dec 2022	HLBANK	EMPLOYEES PROVIDENT FUND BOARD [SSH]	354	206,964	9.919
07 Dec 2022 - 07 Dec 2022	DIGI	EMPLOYEES PROVIDENT FUND BOARD [SSH]	548	1,148,115	9.787	12 Dec 2022 - 12 Dec 2022	HLBANK	EMPLOYEES PROVIDENT FUND BOARD [SSH]	-264	206,610	9.902
09 Dec 2022 - 09 Dec 2022	DIGISTA	MEJAR (K) DATUK WIRA LEE WAH CHONG [DIR/CEO]	-5,800	88,376	25.455	09 Dec 2022 - 09 Dec 2022	HLBANK	EMPLOYEES PROVIDENT FUND BOARD [SSH]	557	206,874	9.914
09 Dec 2022 - 09 Dec 2022	DIGISTA	MEJAR (K) DATUK WIRA LEE WAH CHONG [SSH]	-5,800	88,376	25.455	08 Dec 2022 - 08 Dec 2022	HLBANK	EMPLOYEES PROVIDENT FUND BOARD [SSH]	44	206,317	9.888
09 Dec 2022 - 09 Dec 2022	DIGISTA	LWC CAPITAL SDN BHD [SSH]	-4,439	88,157	25.392	07 Dec 2022 - 07 Dec 2022	HLBANK	EMPLOYEES PROVIDENT FUND BOARD [SSH]	1,324	206,273	9.886
05 Dec 2022 - 06 Dec 2022	DOLPHIN	MR YEO BOON HO [DIR/CEO]	-2,500	31,356	2.344	13 Dec 2022 - 13 Dec 2022	інн	EMPLOYEES PROVIDENT FUND BOARD [SSH]	2,199	891,670	10.126
13 Dec 2022 - 13 Dec 2022	DPHARMA	EMPLOYEES PROVIDENT FUND BOARD [SSH]	32	96,657	10.15	12 Dec 2022 - 12 Dec 2022	ІНН	EMPLOYEES PROVIDENT FUND BOARD [SSH]	927	889,471	10.101
09 Dec 2022 - 09 Dec 2022	DPHARMA	EMPLOYEES PROVIDENT FUND BOARD [SSH]	436	96,624	10.147	09 Dec 2022 - 09 Dec 2022	ІНН	EMPLOYEES PROVIDENT FUND BOARD [SSH]	12	888,545	10.09
08 Dec 2022 - 08 Dec 2022	DPHARMA	EMPLOYEES PROVIDENT FUND BOARD [SSH]	570	96,188	10.101	08 Dec 2022 - 08 Dec 2022	ІНН	EMPLOYEES PROVIDENT FUND BOARD [SSH]	1,525	888,532	10.09
07 Dec 2022 - 07 Dec 2022	DPHARMA	EMPLOYEES PROVIDENT FUND BOARD [SSH]	356	95,618	10.041	07 Dec 2022 - 07 Dec 2022	ІНН	EMPLOYEES PROVIDENT FUND BOARD [SSH]	1,036	887,007	10.073
13 Dec 2022 - 13 Dec 2022	DRBHCOM	EMPLOYEES PROVIDENT FUND BOARD [SSH]	-214	202,479	10.474	12 Dec 2022 - 12 Dec 2022	IJM	AMANAHRAYA TRUSTEES BERHAD - AMANAH SAHAM BUMIPUTERA [SSH]	20,000	282,091	8.029
12 Dec 2022 - 12 Dec 2022	DRBHCOM	EMPLOYEES PROVIDENT FUND BOARD [SSH]	-63	202,693	10.485	08 Dec 2022 - 08 Dec 2022	IJM	EMPLOYEES PROVIDENT FUND BOARD [SSH]	-293	604,238	17.198
08 Dec 2022 - 08 Dec 2022	DRBHCOM	EMPLOYEES PROVIDENT FUND BOARD [SSH]	-19	202,756	10.488	14 Dec 2022 - 14 Dec 2022	IMASPRO	MR YU KUAN CHON [SSH]	-200	12,337	15.421
07 Dec 2022 - 07 Dec 2022 13 Dec 2022 - 13 Dec 2022	DRBHCOM DSONIC	EMPLOYEES PROVIDENT FUND BOARD [SSH] MR CHEW BEN BEN [SSH]	-150 355	202,775 183,331	10.489 6.472	12 Dec 2022 - 13 Dec 2022	IMASPRO	MR YU KUAN CHON [SSH]	-400	12,537	15.671
09 Dec 2022 - 09 Dec 2022	DSONIC	MR CHEW BEN BEN [SSH]	-300	183,331	6.472	09 Dec 2022 - 09 Dec 2022	IMASPRO	MR YU KUAN CHON [SSH]	-200	12,937	16.171
12 Dec 2022 - 12 Dec 2022	DSONIC	MR CHEW CHI HONG [DIR/CEO]	50	153,642	5.424	12 Dec 2022 - 13 Dec 2022	IMPIANA	DATO SERI ISMAIL @ FAROUK BIN ABDULLAH [SSH]	-504	127,612	44.177
12 Dec 2022 - 12 Dec 2022	DSONIC	MR CHEW CHI HONG [SSH]	50	153,642	5.424	12 Dec 2022 - 13 Dec 2022	IMPIANA	DATO' SERI ISMAIL @ FAROUK BIN ABDULLAH [DIR/CEO]	-504	127,612	44.177
12 Dec 2022 - 12 Dec 2022	ECONBHD	EMPLOYEES PROVIDENT FUND BOARD [SSH]	400	121,630	8.581	12 Dec 2022 - 13 Dec 2022	IMPIANA	IMPIANA SDN BHD [SSH]	-504	68,863	23.839
12 Dec 2022 - 13 Dec 2022	EG	DATO' KANG PANG KIANG [DIR/CEO]	620	63,309	15.468	08 Dec 2022 - 08 Dec 2022	INARI	EMPLOYEES PROVIDENT FUND BOARD [SSH]	119	390,717	10.467
12 Dec 2022 - 13 Dec 2022	EG	DATO' KANG PANG KIANG [SSH]	620	63,309	15.468	07 Dec 2022 - 07 Dec 2022 12 Dec 2022 - 12 Dec 2022	INARI	EMPLOYEES PROVIDENT FUND BOARD [SSH]	3,000 -85	390,598 41,416	10.464 5.867
12 Dec 2022 - 12 Dec 2022	EPMB	HKFAEX GROUP LIMITED [SSH]	10,040	13,570	6.16	09 Dec 2022 - 09 Dec 2022	INNATURE	PRUDENTIAL PLC [SSH] PRUDENTIAL PLC [SSH]	-85	41,416	5.867
12 Dec 2022 - 12 Dec 2022	EPMB	ENCIK HAMIDON BIN ABDULLAH [SSH]	-10,040	44,196	20.091	09 Dec 2022 - 09 Dec 2022	INNATURE	EASTSPRING INVESTMENTS BERHAD [SSH]	-80	35,322	5.004
12 Dec 2022 - 12 Dec 2022	EPMB	ENCIK HAMIDON BIN ABDULLAH [DIR/CEO]	-10,040	44,196	20.063	08 Dec 2022 - 08 Dec 2022	INNATURE	PRUDENTIAL PLC [SSH]	-71	41,581	5.891
12 Dec 2022 - 12 Dec 2022	EPMB	MUTUAL CONCEPT SDN. BHD. [SSH]	-10,040	31,684	14.383	08 Dec 2022 - 08 Dec 2022	INNATURE	EASTSPRING INVESTMENTS BERHAD [SSH]	-71	35,402	5.015
13 Dec 2022 - 13 Dec 2022	F&N	EMPLOYEES PROVIDENT FUND BOARD [SSH]	36	48,644	13.263	13 Dec 2022 - 13 Dec 2022	IOICORP	EMPLOYEES PROVIDENT FUND BOARD [SSH]	3,000	636,648	10.255
12 Dec 2022 - 12 Dec 2022 09 Dec 2022 - 09 Dec 2022	F&N F&N	EMPLOYEES PROVIDENT FUND BOARD [SSH] EMPLOYEES PROVIDENT FUND BOARD [SSH]	12	48,608 48,597	13.253 13.25	12 Dec 2022 - 12 Dec 2022	IOICORP	EMPLOYEES PROVIDENT FUND BOARD [SSH]	2,524	633,648	10.207
09 Dec 2022 - 09 Dec 2022	F&N	EMPLOYEES PROVIDENT FUND BOARD [SSH]	2	48,597	13.248	09 Dec 2022 - 09 Dec 2022	IOICORP	EMPLOYEES PROVIDENT FUND BOARD [SSH]	180	631,124	10.166
08 Dec 2022 - 08 Dec 2022	F&N	EMPLOYEES PROVIDENT FUND BOARD [SSH]	2	48,590	13.248	08 Dec 2022 - 08 Dec 2022	IOICORP	EMPLOYEES PROVIDENT FUND BOARD [SSH]	1,645	630,944	10.163
13 Dec 2022 - 13 Dec 2022	FGV	FEDERAL LAND DEVELOPMENT AUTHORITY (FELDA) [SSH]	20,000	2,978,559	81.646	07 Dec 2022 - 07 Dec 2022	IOICORP	EMPLOYEES PROVIDENT FUND BOARD [SSH]	1,687	629,299	10.137
07 Dec 2022 - 07 Dec 2022	FLBHD	MR LIN HAO WEN [SSH]	-9,781	29,425	13.987	13 Dec 2022 - 13 Dec 2022	IOIPG	EMPLOYEES PROVIDENT FUND BOARD [SSH]	-500	441,096	8.011
07 Dec 2022 - 07 Dec 2022	FLBHD	MR LIN HAO YU [SSH]	-9,781	28,146	13.379	12 Dec 2022 - 12 Dec 2022	IOIPG	EMPLOYEES PROVIDENT FUND BOARD [SSH]	-199	441,596	8.02
07 Dec 2022 - 07 Dec 2022	FLBHD	MR LIN HAO WEN [DIR/CEO]	-9,781	29,425	13.987	08 Dec 2022 - 08 Dec 2022	IOIPG	EMPLOYEES PROVIDENT FUND BOARD [SSH]	-379	441,794	8.024
07 Dec 2022 - 07 Dec 2022	FLBHD	MR LIN HAO YU [DIR/CEO]	-9,781	28,146	13.379	07 Dec 2022 - 07 Dec 2022 15 Dec 2022 - 15 Dec 2022	IOIPG ITMAX	EMPLOYEES PROVIDENT FUND BOARD [SSH] MISS NG NEN SIN [DIR/CEO]	-656 -100	442,173 100	8.031 0.01
13 Dec 2022 - 13 Dec 2022	GAMUDA	EMPLOYEES PROVIDENT FUND BOARD (EPF BOARD) [SSH]	1,150	400,270	15.31	12 Dec 2022 - 12 Dec 2022	ITMAX	MISS HENG AI SHAN [DIR/CEO]	200	200	0.019
12 Dec 2022 - 12 Dec 2022	GAMUDA	EMPLOYEES PROVIDENT FUND BOARD (EPF BOARD) [SSH]	-1,229	399,119	15.27	12 Dec 2022 - 12 Dec 2022	ITMAX	MISS NG NEN SIN [DIR/CEO]	200	200	0.02
09 Dec 2022 - 09 Dec 2022	GAMUDA	EMPLOYEES PROVIDENT FUND BOARD (EPF BOARD) [SSH]	-327	400,348	15.32	12 Dec 2022 - 13 Dec 2022	IWCITY	MR LIM CHEN HERNG [DIR/CEO]	-760	316	0.34
08 Dec 2022 - 08 Dec 2022	GAMUDA	EMPLOYEES PROVIDENT FUND BOARD (EPF BOARD) [SSH]	256	400,675	15.33	12 Dec 2022 - 12 Dec 2022	JADEM	DATO DR IR GOH YONG CHEE [SSH]	-13,026	48,211	11.082
07 Dec 2022 - 07 Dec 2022 15 Dec 2022 - 15 Dec 2022	GBGAQRS	EMPLOYEES PROVIDENT FUND BOARD [SSH] MR CHEN KHAI VOON [SSH]	-421 115	27,092	4.991 19.987	09 Dec 2022 - 09 Dec 2022	JADEM	MR CALVIN LAU [DIR/CEO]	400	8,400	1.931
14 Dec 2022 - 14 Dec 2022	GENETEC	MR CHEN KHAI VOON [SSH]	120	136,187	19.97	12 Dec 2022 - 12 Dec 2022	JIANKUN	MR WONG YEON CHAI [SSH]	17,500	17,500	5.104
09 Dec 2022 - 09 Dec 2022	GENETEC	MR CHEN KHAI VOON [SSH]	129	136,067	19.953	15 Dec 2022 - 15 Dec 2022	КАВ	DATO' LAI KENG ONN [SSH]	2,950	618,680	34.23
12 Dec 2022 - 12 Dec 2022	GLOMAC	SHAPADU CAPITAL SDN. BHD. [SSH]	750	85,732	11.17	15 Dec 2022 - 15 Dec 2022	КАВ	DATO' LAI KENG ONN [DIR/CEO]	2,950	618,680	34.23
09 Dec 2022 - 09 Dec 2022	GLOMAC	SHAPADU CAPITAL SDN. BHD. [SSH]	994	84,982	11.072	12 Dec 2022 - 13 Dec 2022	KAB	MR KINGTON TONG KUM LOONG [SSH]	3,801	283,434	15.68
12 Dec 2022 - 12 Dec 2022	GREATEC	DATO' TAN ENG KEE [SSH]	-5,000	814,009	64.973	09 Dec 2022 - 12 Dec 2022	KAB	DATO' LAI KENG ONN [DIR/CEO]	17,000	615,730	34.058
12 Dec 2022 - 12 Dec 2022	GREATEC	DATO' TAN ENG KEE [DIR/CEO]	-5,000	814,009	64.973	09 Dec 2022 - 12 Dec 2022	KAB	DATO' LAI KENG ONN [SSH]	17,000	615,730	34.058
12 Dec 2022 - 12 Dec 2022	GREATEC	GTECH HOLDINGS SDN BHD [SSH]	-5,000	809,169	64.587	08 Dec 2022 - 08 Dec 2022 13 Dec 2022 - 13 Dec 2022	KERJAYA KLK	EMPLOYEES PROVIDENT FUND BOARD [SSH] EMPLOYEES PROVIDENT FUND BOARD [SSH]	78 585	89,872 111,723	7.127
08 Dec 2022 - 08 Dec 2022	GREATEC	DATO' TAN ENG KEE [SSH]	-5,000	819,009	65.372	12 Dec 2022 - 12 Dec 2022	KLK	EMPLOYEES PROVIDENT FUND BOARD [SSH]	18	111,139	10.302
08 Dec 2022 - 08 Dec 2022	GREATEC	DATO' TAN ENG KEE [DIR/CEO]	-5,000	819,009	65.372	09 Dec 2022 - 09 Dec 2022	KLK	EMPLOYEES PROVIDENT FOND BOARD [SSH]	465	111,120	10.306
08 Dec 2022 - 08 Dec 2022	GREATEC	GTECH HOLDINGS SDN BHD [SSH]	-5,000	814,169	64.986	07 Dec 2022 - 07 Dec 2022	KLK	EMPLOYEES PROVIDENT FUND BOARD [SSH]	174	110,130	10.215
15 Dec 2022 - 15 Dec 2022		MR LOW QUEK KIONG [SSH]	30 30	124,818	60.871	09 Dec 2022 - 09 Dec 2022	LBS	TAN SRI DATO' SRI LIM HOCK SAN JP [DIR/CEO]	50	598,762	38.534
15 Dec 2022 - 15 Dec 2022 15 Dec 2022 - 15 Dec 2022	HARNLEN	MR LOW QUEK KIONG [DIR/CEO] PUAN SRI DATIN CHAN PUI LEORN [SSH]	30 30	124,818 123,358	60.871 60.16	09 Dec 2022 - 09 Dec 2022	LBS	TAN SRI DATO' SRI LIM HOCK SAN JP [SSH]	50	594,009	38.229
15 Dec 2022 - 15 Dec 2022 15 Dec 2022 - 15 Dec 2022	HARNLEN	PUAN SRI DATIN CHAN PUI LEORN [SSH] PUAN SRI DATIN CHAN PUI LEORN [DIR/CEO]	30	123,358	60.16	14 Dec 2022 - 14 Dec 2022	LIONIND	TAN SRI CHENG HENG JEM [DIR/CEO]	117,769	353,307	34.597
15 Dec 2022 - 15 Dec 2022	HARNLEN	MR LOW KOK YONG [SSH]	30	123,346	60.154	14 Dec 2022 - 14 Dec 2022	LIONIND	DATUK SERI UTAMA RAJA NONG CHIK BIN DATO' RAJA ZAINAL ABIDIN [DIR/CEO]	100	300	0.03
15 Dec 2022 - 15 Dec 2022	HARNLEN	MR LOW KOK YONG [DIR/CEO]	30	123,346	60.154	15 Dec 2022 - 15 Dec 2022	MAGNI	MR TAN POAY SENG [DIR/CEO]	300	110,180	25.42
15 Dec 2022 - 15 Dec 2022	HARNLEN	MR LOW KOK YAOW [SSH]	30	122,963	59.967	12 Dec 2022 - 14 Dec 2022	MAGNI	MR TAN POAY SENG [DIR/CEO]	1,492	109,880	25.35
15 Dec 2022 - 15 Dec 2022	HARNLEN	MR LOW KOK YAOW [DIR/CEO]	30	122,963	59.967						
15 Dec 2022 - 15 Dec 2022	HARNLEN	MR LOW KWEK LEE [DIR/CEO]	30	118,538	57.809	09 Dec 2022 - 09 Dec 2022	MAGNI	MR TAN POAY SENG [DIR/CEO]	380	108,388	25
15 Dec 2022 - 15 Dec 2022	HARNLEN	MR LOW KWEK LEE [SSH]	30	118,518	57.799	09 Dec 2022 - 09 Dec 2022 12 Dec 2022 - 14 Dec 2022	MALPAC	MR KAN AH CHUN [DIR/CEO] TAN SRI LIM SIEW CHOON [DIR/CEO]	12 480	2,440 230,180	3.254 43.583
15 Dec 2022 - 15 Dec 2022	HARNLEN	MR LOW KUECK SHIN [DIR/CEO]	30	118,468	57.775	12 Dec 2022 - 14 Dec 2022	MALTON	TAN SRI LIM SIEW CHOON [UIR/CEO] TAN SRI LIM SIEW CHOON [SSH]	480	230,180	43.583
15 Dec 2022 - 15 Dec 2022	HARNLEN	MR LOW KUEK KONG [SSH]	30	118,418	57.75	07 Dec 2022 - 09 Dec 2022	MALTON	TAN SRI LIM SIEW CHOON [JSH]	327	229,700	43.492
15 Dec 2022 - 15 Dec 2022	HARNLEN	MR LOW KUEK KONG [DIR/CEO]	30	118,418	57.75	07 Dec 2022 - 09 Dec 2022	MALTON	TAN SRI LIM SIEW CHOON [SSH]	327	229,700	43.492
			30	118,418	57.75	14 Dec 2022 - 14 Dec 2022	MATRIX	DATO' SERI LEE TIAN HOCK [DIR/CEO]	11,000	432,137	34.534
15 Dec 2022 - 15 Dec 2022	HARNLEN	MR LOW KUECK SHIN [SSH]	00		57.556						34.534
15 Dec 2022 - 15 Dec 2022	HARNLEN	TAN SRI DATO' LOW NAM HUI (DECEASED) [SSH]	30	118,018		14 Dec 2022 - 14 Dec 2022	MATRIX	DATO' SERI LEE TIAN HOCK [SSH]	11,000	432,137	
15 Dec 2022 - 15 Dec 2022 15 Dec 2022 - 15 Dec 2022	HARNLEN	TAN SRI DATO' LOW NAM HUI (DECEASED) [SSH] LNH ENTERPRISE SDN. BHD. [SSH]	30	49,867	24.319	14 Dec 2022 - 14 Dec 2022 14 Dec 2022 - 14 Dec 2022	MATRIX MATRIX	DATO' HAJI MOHAMAD HASLAH BIN MOHAMAD AMIN	11,000 2,000	432,137 4,514	0.361
15 Dec 2022 - 15 Dec 2022 15 Dec 2022 - 15 Dec 2022 12 Dec 2022 - 12 Dec 2022	HARNLEN HARNLEN HARNLEN	TAN SRI DATO' LOW NAM HUI (DECEASED) [SSH] LNH ENTERPRISE SDN. BHD. [SSH] LOW KWEK LEE [DIR/CEO]	30 -30	49,867 118,508	24.319 57.795	14 Dec 2022 - 14 Dec 2022	MATRIX	DATO' HAJI MOHAMAD HASLAH BIN MOHAMAD AMIN [DIR/CEO]	2,000	4,514	
15 Dec 2022 - 15 Dec 2022 15 Dec 2022 - 15 Dec 2022 12 Dec 2022 - 12 Dec 2022 12 Dec 2022 - 12 Dec 2022	HARNLEN HARNLEN HARNLEN HARNLEN	TAN SRI DATO' LOW NAM HUI (DECEASED) [SSH] LNH ENTERPRISE SDN. BHD. [SSH] LOW KWEK LEE [DIR/CEO] MR LOW KWEK LEE [SSH]	30 -30 -30	49,867 118,508 118,488	24.319 57.795 57.785	14 Dec 2022 - 14 Dec 2022 13 Dec 2022 - 13 Dec 2022	MATRIX	DATO' HAJI MOHAMAD HASLAH BIN MOHAMAD AMIN [DIR/CEO] EMPLOYEES PROVIDENT FUND BOARD [SSH]	2,000 4,088	4,514 1,570,256	13.027
15 Dec 2022 - 15 Dec 2022 15 Dec 2022 - 15 Dec 2022 12 Dec 2022 - 12 Dec 2022	HARNLEN HARNLEN HARNLEN	TAN SRI DATO' LOW NAM HUI (DECEASED) [SSH] LNH ENTERPRISE SDN. BHD. [SSH] LOW KWEK LEE [DIR/CEO]	30 -30	49,867 118,508	24.319 57.795	14 Dec 2022 - 14 Dec 2022 13 Dec 2022 - 13 Dec 2022 12 Dec 2022 - 12 Dec 2022	MATRIX MAYBANK MAYBANK	DATO' HAJI MOHAMAD HASLAH BIN MOHAMAD AMIN [DIR/CEO] EMPLOYEES PROVIDENT FUND BOARD [SSH] EMPLOYEES PROVIDENT FUND BOARD [SSH]	2,000 4,088 1,403	4,514 1,570,256 1,566,168	13.027 12.993
15 Dec 2022 - 15 Dec 2022 15 Dec 2022 - 15 Dec 2022 12 Dec 2022 - 12 Dec 2022 12 Dec 2022 - 12 Dec 2022 09 Dec 2022 - 09 Dec 2022	HARNLEN HARNLEN HARNLEN HARNLEN HARNLEN	TAN SRI DATO' LOW NAM HUI (DECEASED) [SSH] LNH ENTERPRISE SDN. BHD. [SSH] LOW KWEK LEE [DIR/CEO] MR LOW KWEK LEE [SSH] MR LOW QUEK KIONG [SSH]	30 -30 -30 25	49,867 118,508 118,488 124,788	24.319 57.795 57.785 60.857	14 Dec 2022 - 14 Dec 2022 13 Dec 2022 - 13 Dec 2022 12 Dec 2022 - 12 Dec 2022 09 Dec 2022 - 09 Dec 2022	MATRIX MAYBANK MAYBANK MAYBANK	DATO' HAJI MOHAMAD HASLAH BIN MOHAMAD AMIN [DIR/CEO] EMPLOYEES PROVIDENT FUND BOARD [SSH] EMPLOYEES PROVIDENT FUND BOARD [SSH] EMPLOYEES PROVIDENT FUND BOARD [SSH]	2,000 4,088 1,403 2,341	4,514 1,570,256 1,566,168 1,564,765	13.027 12.993 12.981
15 Dec 2022 - 15 Dec 2022 15 Dec 2022 - 15 Dec 2022 12 Dec 2022 - 12 Dec 2022 12 Dec 2022 - 12 Dec 2022 09 Dec 2022 - 09 Dec 2022 09 Dec 2022 - 09 Dec 2022	HARNLEN HARNLEN HARNLEN HARNLEN HARNLEN	TAN SRI DATO' LOW NAM HUI (DECEASED) [SSH] LNH ENTERPRISE SDN. BHD. [SSH] LOW KWEK LEE [DIR/CEO] MR LOW KWEK LEE [SSH] MR LOW QUEK KIONG [SSH] MR LOW QUEK KIONG [DIR/CEO]	30 -30 -30 25 25	49,867 118,508 118,488 124,788 124,788	24.319 57.795 57.785 60.857 60.857	14 Dec 2022 - 14 Dec 2022 13 Dec 2022 - 13 Dec 2022 12 Dec 2022 - 12 Dec 2022	MATRIX MAYBANK MAYBANK	DATO' HAJI MOHAMAD HASLAH BIN MOHAMAD AMIN [DIR/CEO] EMPLOYEES PROVIDENT FUND BOARD [SSH] EMPLOYEES PROVIDENT FUND BOARD [SSH]	2,000 4,088 1,403	4,514 1,570,256 1,566,168	13.027 12.993
15 Dec 2022 - 15 Dec 2022 15 Dec 2022 - 15 Dec 2022 12 Dec 2022 - 12 Dec 2022 12 Dec 2022 - 12 Dec 2022 09 Dec 2022 - 09 Dec 2022	HARNLEN HARNLEN HARNLEN HARNLEN HARNLEN HARNLEN	TAN SRI DATO' LOW NAM HUI (DECEASED) [SSH] LNH ENTERPRISE SDN. BHD. [SSH] LOW KWEK LEE [DIR/CEO] MR LOW KWEK LEE [SSH] MR LOW QUEK KIONG [SSH] MR LOW QUEK KIONG [DIR/CEO] PUAN SRI DATIN CHAN PUI LEORN [SSH]	30 -30 -30 25 25 25 25	49,867 118,508 118,488 124,788 124,788 123,328	24.319 57.795 57.785 60.857 60.857 60.145	14 Dec 2022 - 14 Dec 2022 13 Dec 2022 - 13 Dec 2022 12 Dec 2022 - 12 Dec 2022 09 Dec 2022 - 09 Dec 2022 08 Dec 2022 - 08 Dec 2022	MATRIX MAYBANK MAYBANK MAYBANK MAYBANK	DATO' HAJI MOHAMAD HASLAH BIN MOHAMAD AMIN [DIR/CEO] EMPLOYEES PROVIDENT FUND BOARD [SSH] EMPLOYEES PROVIDENT FUND BOARD [SSH] EMPLOYEES PROVIDENT FUND BOARD [SSH] EMPLOYEES PROVIDENT FUND BOARD [SSH] EMPLOYEES PROVIDENT FUND BOARD [SSH] CITIGROUP NOMINEES (TEMPATAN) SDN BHD URUSHARTA	2,000 4,088 1,403 2,341 3,000	4,514 1,570,256 1,566,168 1,564,765 1,562,424	13.027 12.993 12.981 12.962
15 Dec 2022 - 15 Dec 2022 15 Dec 2022 - 15 Dec 2022 12 Dec 2022 - 12 Dec 2022 12 Dec 2022 - 12 Dec 2022 09 Dec 2022 - 09 Dec 2022	HARNLEN HARNLEN HARNLEN HARNLEN HARNLEN HARNLEN HARNLEN	TAN SRI DATO' LOW NAM HUI (DECEASED) [SSH] LNH ENTERPRISE SDN. BHD. [SSH] LOW KWEK LEE [DIR/CEO] MR LOW KWEK LEE [SSH] MR LOW QUEK KIONG [SSH] MR LOW QUEK KIONG [DIR/CEO] PUAN SRI DATIN CHAN PUI LEORN [SSH] PUAN SRI DATIN CHAN PUI LEORN [DIR/CEO]	30 -30 -30 25 25 25 25 25 25	49,867 118,508 118,488 124,788 124,788 123,328 123,328	24.319 57.795 57.785 60.857 60.857 60.145 60.145	14 Dec 2022 - 14 Dec 2022 13 Dec 2022 - 13 Dec 2022 12 Dec 2022 - 12 Dec 2022 09 Dec 2022 - 09 Dec 2022 08 Dec 2022 - 08 Dec 2022 07 Dec 2022 - 07 Dec 2022 13 Dec 2022 - 13 Dec 2022	MATRIX MAYBANK MAYBANK MAYBANK MAYBANK MAYBANK MHB	DATO' HAJI MOHAMAD HASLAH BIN MOHAMAD AMIN [DIR/CEO] EMPLOYEES PROVIDENT FUND BOARD [SSH] EMPLOYEES PROVIDENT FUND BOARD [SSH] EMPLOYEES PROVIDENT FUND BOARD [SSH] EMPLOYEES PROVIDENT FUND BOARD [SSH] EMPLOYEES PROVIDENT FUND BOARD [SSH] CITIGROUP NOMINEES (TEMPATAN) SDN BHD URUSHARTA JAMAAH SDN BHD (1)-IC [SSH]	2,000 4,088 1,403 2,341 3,000 2,480 -750	4,514 1,570,256 1,566,168 1,564,765 1,562,424 1,559,424 82,361	13.027 12.993 12.981 12.962 12.937 5.148
15 Dec 2022 - 15 Dec 2022 15 Dec 2022 - 15 Dec 2022 12 Dec 2022 - 12 Dec 2022 12 Dec 2022 - 12 Dec 2022 09 Dec 2022 - 09 Dec 2022	HARNLEN HARNLEN HARNLEN HARNLEN HARNLEN HARNLEN HARNLEN HARNLEN	TAN SRI DATO' LOW NAM HUI (DECEASED) [SSH] LNH ENTERPRISE SDN. BHD. [SSH] LOW KWEK LEE [DIR/CEO] MR LOW KWEK LEE [SSH] MR LOW QUEK KIONG [SSH] MR LOW QUEK KIONG [DIR/CEO] PUAN SRI DATIN CHAN PUI LEORN [SSH] PUAN SRI DATIN CHAN PUI LEORN [DIR/CEO] MR LOW KOK YONG [SSH]	30 -30 -30 25 25 25 25 25 25 25 25	49,867 118,508 118,488 124,788 124,788 123,328 123,328 123,316	24.319 57.795 57.785 60.857 60.857 60.145 60.145 60.139	14 Dec 2022 - 14 Dec 2022 13 Dec 2022 - 13 Dec 2022 12 Dec 2022 - 12 Dec 2022 09 Dec 2022 - 09 Dec 2022 08 Dec 2022 - 08 Dec 2022 07 Dec 2022 - 07 Dec 2022	MATRIX MAYBANK MAYBANK MAYBANK MAYBANK MAYBANK	DATO' HAJI MOHAMAD HASLAH BIN MOHAMAD AMIN [DIR/CEO] EMPLOYEES PROVIDENT FUND BOARD [SSH] EMPLOYEES PROVIDENT FUND BOARD [SSH] EMPLOYEES PROVIDENT FUND BOARD [SSH] EMPLOYEES PROVIDENT FUND BOARD [SSH] EMPLOYEES PROVIDENT FUND BOARD [SSH] CITIGROUP NOMINEES (TEMPATAN) SDN BHD URUSHARTA	2,000 4,088 1,403 2,341 3,000 2,480	4,514 1,570,256 1,566,168 1,564,765 1,562,424 1,559,424	13.027 12.993 12.981 12.962 12.937
15 Dec 2022 - 15 Dec 2022 15 Dec 2022 - 15 Dec 2022 12 Dec 2022 - 12 Dec 2022 12 Dec 2022 - 12 Dec 2022 09 Dec 2022 - 09 Dec 2022	HARNLEN HARNLEN HARNLEN HARNLEN HARNLEN HARNLEN HARNLEN HARNLEN HARNLEN	TAN SRI DATO' LOW NAM HUI (DECEASED) [SSH] LNH ENTERPRISE SDN. BHD. [SSH] LOW KWEK LEE [DIR/CEO] MR LOW KWEK LEE [SSH] MR LOW QUEK KIONG [SSH] MR LOW QUEK KIONG [DIR/CEO] PUAN SRI DATIN CHAN PUI LEORN [SSH] PUAN SRI DATIN CHAN PUI LEORN [DIR/CEO] MR LOW KOK YONG [SSH] MR LOW KOK YONG [DIR/CEO]	30 -30 25 25 25 25 25 25 25 25 25	49,867 118,508 118,488 124,788 124,788 123,328 123,328 123,316 123,316	24.319 57.795 57.785 60.857 60.857 60.145 60.145 60.139 60.139	14 Dec 2022 - 14 Dec 2022 13 Dec 2022 - 13 Dec 2022 12 Dec 2022 - 12 Dec 2022 09 Dec 2022 - 09 Dec 2022 08 Dec 2022 - 08 Dec 2022 07 Dec 2022 - 07 Dec 2022 13 Dec 2022 - 13 Dec 2022	MATRIX MAYBANK MAYBANK MAYBANK MAYBANK MAYBANK MHB	DATO' HAJI MOHAMAD HASLAH BIN MOHAMAD AMIN [DIR/CEO] EMPLOYEES PROVIDENT FUND BOARD [SSH] EMPLOYEES PROVIDENT FUND BOARD [SSH] EMPLOYEES PROVIDENT FUND BOARD [SSH] EMPLOYEES PROVIDENT FUND BOARD [SSH] CITIGROUP NOMINEES (TEMPATAN) SDN BHD URUSHARTA JAMAAH SDN BHD (1)-IC [SSH] CITIGROUP NOMINEES (TEMPATAN) SDN BHD URUSHARTA	2,000 4,088 1,403 2,341 3,000 2,480 -750	4,514 1,570,256 1,566,168 1,564,765 1,562,424 1,559,424 82,361	13.027 12.993 12.981 12.962 12.937 5.148

Disclaimer: The Information in Insider Activity is extracted from <u>www.shareinvestor.com/fundamental/insider_trades</u>. The information on this page is provided as a service to readers. It does not constitute financial advice and/or any investment recommendations. We assume no liability for damages resulting from or arising out of the use of such information. Whilst every effort is made to ensure accuracy, the information presented is not the official record of shareholder filings. Readers are advised to read the original filings on the Bursa Malaysia website at www.bursamalaysia.com

FRIDAY DEC 23, 2022

Invest |39

Notice Period is 11 December – 17 December 2022					– Notice Period is 11 December – 17 December 2022						
Effective Change Date Stock Name		Ruver/Seller Name (Classification)	Bought / (Sold) ['000]	No. of Shares After Trade ['000]		Effective Change Date	Stock Name	Buyer/ Seller Name [Classification]	Bought / (Sold) ['000]		Shares ade ['000]
			Total	Total	% Held				Total	Total	% Held
14 Dec 2022 - 14 Dec 2022	MICROLN	TAN SRI MAZLAN BIN LAZIM [DIR/CEO]	200	1,900	0.178	15 Dec 2022 - 15 Dec 2022	PWF	MISS OOI KI WEI [DIR/CEO]	157	823	0.41
12 Dec 2022 - 12 Dec 2022 09 Dec 2022 - 09 Dec 2022	MISC	EMPLOYEES PROVIDENT FUND BOARD [SSH] EMPLOYEES PROVIDENT FUND BOARD [SSH]	2 800	565,812 565,811	12.68 12.68	15 Dec 2022 - 15 Dec 2022 13 Dec 2022 - 13 Dec 2022	RHBBANK	KUMPULAN WANG PERSARAAN (DIPERBADANKAN) [SSH]	1,000	228,309 1,755,242	5.375 41.325
09 Dec 2022 - 09 Dec 2022	MISC	EMPLOYEES PROVIDENT FUND BOARD [SSH]	387	565,011	12.66	12 Dec 2022 - 12 Dec 2022	RHBBANK	EMPLOYEES PROVIDENT FUND BOARD [SSH]	298	1,753,742	41.29
07 Dec 2022 - 07 Dec 2022	MISC	EMPLOYEES PROVIDENT FUND BOARD [SSH]	900	564,623	12.65	13 Dec 2022 - 13 Dec 2022	RHBBANK	KUMPULAN WANG PERSARAAN (DIPERBADANKAN) [SSH]	371	227,309	5.351
16 Dec 2022 - 16 Dec 2022	MNHLDG	MR DANG SIONG DIANG [DIR/CEO]	100	52,126	12.753	09 Dec 2022 - 09 Dec 2022	RHBBANK	EMPLOYEES PROVIDENT FUND BOARD [SSH]	321	1,753,444	41.283
16 Dec 2022 - 16 Dec 2022	MNHLDG	MR DANG SIONG DIANG [SSH]	100	52,126	12.753	08 Dec 2022 - 08 Dec 2022	RHBBANK	EMPLOYEES PROVIDENT FUND BOARD [SSH]	1,500	1,753,123	41.275
16 Dec 2022 - 16 Dec 2022	MNHLDG MNHLDG	MISS LAU CHYUN IN [DIR/CEO]	-100 -230	406 506	0.099	07 Dec 2022 - 07 Dec 2022	RHBBANK	EMPLOYEES PROVIDENT FUND BOARD [SSH]	2,735 500	1,751,623	41.24
02 Nov 2022 - 09 Dec 2022 09 Dec 2022 - 12 Dec 2022	MSNIAGA	MISS LAU CHYUN IN [DIR/CEO] SHAPADU CAPITAL SDN. BHD. [SSH]	-230	16,505	0.124 27.33	12 Dec 2022 - 12 Dec 2022 12 Dec 2022 - 12 Dec 2022	RL	MR THIEN CHIET CHAI [SSH] MR THIEN CHIET CHAI [DIR/CEO]	500	93,090 93,090	32.051 32.051
08 Dec 2022 - 08 Dec 2022	MSNIAGA	SHAPADU CAPITAL SDN. BHD. [SSH]	2	16,486	27.293	12 Dec 2022 - 12 Dec 2022	RL	DATO' WAN HASSAN BIN MOHD JAMIL [SSH]	500	85,359	29.389
13 Dec 2022 - 13 Dec 2022	MYEG	EMPLOYEES PROVIDENT FUND BOARD [SSH]	-1,462	499,282	6.713	12 Dec 2022 - 12 Dec 2022	RL	DATO' WAN HASSAN BIN MOHD JAMIL [DIR/CEO]	500	85,359	29.389
12 Dec 2022 - 12 Dec 2022	MYEG	EMPLOYEES PROVIDENT FUND BOARD [SSH]	937	500,744	6.732	12 Dec 2022 - 12 Dec 2022	RL	ENCIK MAD HAIMI BIN ABU HASSAN [SSH]	500	78,801	27.131
09 Dec 2022 - 09 Dec 2022	MYEG	EMPLOYEES PROVIDENT FUND BOARD [SSH]	209	499,807	6.72	12 Dec 2022 - 12 Dec 2022	RL	RESERVOIR LINK HOLDINGS SDN BHD [SSH]	500	76,175	26.227
07 Dec 2022 - 07 Dec 2022 09 Dec 2022 - 13 Dec 2022	MYEG NCT	EMPLOYEES PROVIDENT FUND BOARD [SSH]	-3,240 810	496,780 610,078	6.679 53.542	14 Dec 2022 - 14 Dec 2022 13 Dec 2022 - 13 Dec 2022	SAPIND	MR KOH KOK HOOI [SSH] MR KOH KOK HOOI [SSH]	3	5,936 5,933	8.156
09 Dec 2022 - 13 Dec 2022	NCT	DATO' SRI YAP NGAN CHOY [SSH]	810	610,078	53.542	09 Dec 2022 - 09 Dec 2022	SAPIND	MR KOH KOK HOOI [SSH]	1	5,932	8.151
09 Dec 2022 - 13 Dec 2022	NCT	DATO' YAP FOOK CHOY [DIR/CEO]	810	608,158	53.373	12 Dec 2022 - 14 Dec 2022	SCIENTX	MR LIM PENG JIN [DIR/CEO]	1,368	886,617	57.161
09 Dec 2022 - 13 Dec 2022	NCT	DATO' YAP FOOK CHOY [SSH]	810	608,158	53.373	12 Dec 2022 - 14 Dec 2022	SCIENTX	MR LIM PENG JIN [SSH]	1,368	886,525	57.156
09 Dec 2022 - 13 Dec 2022	NCT	YBG YAP CONSOLIDATED SDN. BHD. [SSH]	810	603,372	52.953	12 Dec 2022 - 14 Dec 2022	SCIENTX	MR LIM PENG CHEONG [DIR/CEO]	1,368	840,293	54.175
13 Dec 2022 - 13 Dec 2022 12 Dec 2022 - 12 Dec 2022	NESTLE	EMPLOYEES PROVIDENT FUND BOARD [SSH]	0.9 5	20,528	8.754 8.754	12 Dec 2022 - 14 Dec 2022 12 Dec 2022 - 14 Dec 2022	SCIENTX	MR LIM PENG CHEONG [SSH] SCIENTEX INFINITY SDN BHD [SSH]	1,368 1,368	834,275 702,321	53.787 45.28
09 Dec 2022 - 09 Dec 2022	NESTLE	EMPLOYEES PROVIDENT FUND BOARD [SSH]	1	20,523	8.752	12 Dec 2022 - 14 Dec 2022	SCIENTX	MR ANG KIM SWEE [DIR/CEO]	60	860	0.055
08 Dec 2022 - 08 Dec 2022	NESTLE	EMPLOYEES PROVIDENT FUND BOARD [SSH]	68	20,522	8.751	15 Dec 2022 - 15 Dec 2022	SERNKOU	MR LOW PENG SIAN @ CHUA PENG SIAN [DIR/CEO]	6,500	44,720	31.377
07 Dec 2022 - 07 Dec 2022	NESTLE	EMPLOYEES PROVIDENT FUND BOARD [SSH]	30	20,453	8.722	14 Dec 2022 - 14 Dec 2022	SERNKOU	MR LOO ENG HUA [DIR/CEO]	100	900	0.096
08 Dec 2022 - 08 Dec 2022	NGGB	DATO' GAN KONG HIOK [SSH]	10	153,176	19.543	13 Dec 2022 - 13 Dec 2022	SERNKOU	MR LOW PENG SIAN @ CHUA PENG SIAN [DIR/CEO]	-1,250	51,220	35.886
16 Dec 2022 - 16 Dec 2022 13 Dec 2022 - 13 Dec 2022	NWP OCK	MR HON TIAN KOK @ WILLIAM [SSH]	6,850 422	31,850	5.614 6.313	14 Dec 2022 - 14 Dec 2022 14 Dec 2022 - 14 Dec 2022	SHANG SHANG	ABRDN PLC [SSH] ABRDN HOLDINGS LIMITED (FORMERLY KNOWN AS ABER-	-5 -5	32,444 32,444	7.374
13 Dec 2022 - 13 Dec 2022	OCK	EMPLOYEES PROVIDENT FUND BOARD [SSH] EMPLOYEES PROVIDENT FUND BOARD [SSH]	202	66,572 66,150	6.273	14 Dec 2022 - 14 Dec 2022	SHANG	DEEN ASSET MANAGEMENT PLC) [SSH]	-5	32,444	7.374
09 Dec 2022 - 09 Dec 2022	OSKVI	MISS ONG YEE MIN [DIR/CEO]	5	3,014	1.534	14 Dec 2022 - 14 Dec 2022	SHANG	ABRDN ASIA LIMITED [SSH]	-5	25,956	5.899
15 Dec 2022 - 15 Dec 2022	PA	TAN SRI CHAN KONG CHOY [SSH]	200	116,281	7.853	12 Dec 2022 - 12 Dec 2022	SHANG	ABRDN HOLDINGS LIMITED (FORMERLY KNOWN AS ABER- DEEN ASSET MANAGEMENT PLC) [SSH]	-45	32,450	7.375
15 Dec 2022 - 15 Dec 2022	PA	TAN SRI CHAN KONG CHOY [DIR/CEO]	200	116,281	7.853	12 Dec 2022 - 12 Dec 2022	SHANG	ABRDN PLC [SSH]	-45	32,450	7.375
15 Dec 2022 - 15 Dec 2022	PA	MR TAN SENG KIAT [DIR/CEO]	1,000	3,946	0.267	12 Dec 2022 - 12 Dec 2022	SHANG	ABRDN ASIA LIMITED [SSH]	-45	25,961	5.9
15 Dec 2022 - 15 Dec 2022 15 Dec 2022 - 15 Dec 2022	PADINI	YONG PANG CHAUN [SSH] CHONG CHIN LIN [DIR/CEO]	10 10	300,904 300,904	45.736 45.736	09 Dec 2022 - 09 Dec 2022	SHANG	ABRDN PLC [SSH] ABRDN HOLDINGS LIMITED (FORMERLY KNOWN AS ABER-	-12	32,494	7.385
15 Dec 2022 - 15 Dec 2022	PADINI	YONG PANG CHAUN [DIR/CEO]	10	300,904	45.736	09 Dec 2022 - 09 Dec 2022	SHANG	DEEN ASSET MANAGEMENT PLC) [SSH]	-12	32,494	7.385
15 Dec 2022 - 15 Dec 2022	PADINI	CHONG CHIN LIN [SSH]	10	300,904	45.736	09 Dec 2022 - 09 Dec 2022	SHANG	ABRDN ASIA LIMITED [SSH]	-12	26,006	5.91
12 Dec 2022 - 12 Dec 2022	PADINI	YONG PANG CHAUN [DIR/CEO]	0.9	300,894	45.735	08 Dec 2022 - 08 Dec 2022	SHANG	ABRDN HOLDINGS LIMITED (FORMERLY KNOWN AS ABER- DEEN ASSET MANAGEMENT PLC) [SSH]	-13	32,507	7.388
12 Dec 2022 - 12 Dec 2022	PADINI	CHONG CHIN LIN [SSH]	0.9	300,894	45.734	08 Dec 2022 - 08 Dec 2022	SHANG	ABRDN PLC [SSH]	-13	32,507	7.388
12 Dec 2022 - 12 Dec 2022 12 Dec 2022 - 12 Dec 2022	PADINI	YONG PANG CHAUN [SSH]	0.9	300,894	45.735	08 Dec 2022 - 08 Dec 2022	SHANG	ABRDN ASIA LIMITED [SSH]	-13	26,018	5.913
12 Dec 2022 - 12 Dec 2022	PADINI	CHONG CHIN LIN [DIR/CEO] MR BENJAMIN YONG TZE JET [DIR/CEO]	0.9	300,894 144	45.734	15 Dec 2022 - 15 Dec 2022	SHH	DATO' TEO WEE CHENG [SSH]	126	17,286	17.287
09 Dec 2022 - 09 Dec 2022	PADINI	CHONG CHIN LIN [DIR/CEO]	1	300,893	45.734	15 Dec 2022 - 15 Dec 2022 15 Dec 2022 - 15 Dec 2022	SHH SHH	DATO TEO WEE CHENG [DIR/CEO] DATIN TEO CHAN HUAT [DIR/CEO]	126 126	17,286 17,286	17.287
09 Dec 2022 - 09 Dec 2022	PADINI	YONG PANG CHAUN [DIR/CEO]	1	300,893	45.735	15 Dec 2022 - 15 Dec 2022	знн	DATIN TEO CHAN HUAT [SHI]	126	17,286	17.287
09 Dec 2022 - 09 Dec 2022	PADINI	YONG PANG CHAUN [SSH]	1	300,893	45.735	13 Dec 2022 - 13 Dec 2022	SIAB	DATO DR CHANG LIK SEAN [SSH]	-500	55,084	11.25
09 Dec 2022 - 09 Dec 2022	PADINI	CHONG CHIN LIN [SSH]	1	300,893	45.734	12 Dec 2022 - 12 Dec 2022	SIME	AMANAHRAYA TRUSTEES BERHAD - AMANAH SAHAM BUMIPUTERA [SSH]	70,000	2,693,188	39.515
09 Dec 2022 - 09 Dec 2022 13 Dec 2022 - 13 Dec 2022	PADINI PANAMY	MR BENJAMIN YONG TZE JET [DIR/CEO] EMPLOYEES PROVIDENT FUND BOARD [SSH]	-0.3	143 8,047	0.022	12 Dec 2022 - 12 Dec 2022	SIME	YAYASAN PELABURAN BUMIPUTRA [SSH]	70,000	348,359	5.111
12 Dec 2022 - 12 Dec 2022	PANAMY	EMPLOYEES PROVIDENT FUND BOARD [SSH]	-0.1	8,047	13.240	12 Dec 2022 - 12 Dec 2022	SIME	PERMODALAN NASIONAL BERHAD [SSH]	70,000	348,359	5.111
08 Dec 2022 - 08 Dec 2022	PANAMY	EMPLOYEES PROVIDENT FUND BOARD [SSH]	-0.3	8,047	13.247	09 Dec 2022 - 12 Dec 2022	SIME	EMPLOYEES PROVIDENT FUND BOARD [SSH]	6,445	748,914	10.988
07 Dec 2022 - 07 Dec 2022	PANAMY	EMPLOYEES PROVIDENT FUND BOARD [SSH]	-4	8,047	13.247	09 Dec 2022 - 09 Dec 2022	SIME	KUMPULAN WANG PERSARAAN (DIPERBADANKAN) [SSH]	883	536,015	7.871
09 Dec 2022 - 09 Dec 2022	PARLO	YAN FOONG SDN. BHD. [SSH]	-28	23,818	5.076	06 Dec 2022 - 09 Dec 2022	SIME	AMANAHRAYA TRUSTEES BERHAD - AMANAH SAHAM BUMIPUTERA [SSH]	-11,712	2,623,188	38.52
09 Dec 2022 - 09 Dec 2022 13 Dec 2022 - 13 Dec 2022	PARLO PBBANK	MR YAP FU FAH [SSH]	-28 6,000	23,818 2,859,977	5.076 14.73	06 Dec 2022 - 07 Dec 2022	SIME	EMPLOYEES PROVIDENT FUND BOARD [SSH]	9,000	742,469	10.903
13 Dec 2022 - 13 Dec 2022	PBBANK	EMPLOYEES PROVIDENT FUND BOARD [SSH] EMPLOYEES PROVIDENT FUND BOARD [SSH]	10,200	2,859,977	14.73	12 Dec 2022 - 13 Dec 2022	SIMEPLT	EMPLOYEES PROVIDENT FUND BOARD [SSH]	2,324	962,762	13.921
09 Dec 2022 - 09 Dec 2022	PBBANK	EMPLOYEES PROVIDENT FUND BOARD [SSH]	7,500	2,843,777	14.65	12 Dec 2022 - 12 Dec 2022	SIMEPLT	AMANAHRAYA TRUSTEES BERHAD - AMANAH SAHAM BUMIPUTERA [SSH]	25,900	3,185,357	46.06
08 Dec 2022 - 08 Dec 2022	PBBANK	EMPLOYEES PROVIDENT FUND BOARD [SSH]	6,373	2,836,277	14.61	13 Dec 2022 - 13 Dec 2022	SIMEPLT	KUMPULAN WANG PERSARAAN (DIPERBADANKAN) [SSH]	40	458,615	6.631
07 Dec 2022 - 07 Dec 2022	PBBANK	EMPLOYEES PROVIDENT FUND BOARD [SSH]	6,300	2,829,904	14.58	09 Dec 2022 - 09 Dec 2022	SIMEPLT	EMPLOYEES PROVIDENT FUND BOARD [SSH]	1,151	960,438	13.888
12 Dec 2022 - 12 Dec 2022	PCCS	MR CHAN CHOW TEK [SSH]	204	11,536	5.231	08 Dec 2022 - 08 Dec 2022 07 Dec 2022 - 07 Dec 2022	SIMEPLT	EMPLOYEES PROVIDENT FUND BOARD [SSH] EMPLOYEES PROVIDENT FUND BOARD [SSH]	698 1,797	959,287 958,590	13.871
12 Dec 2022 - 12 Dec 2022 09 Dec 2022 - 09 Dec 2022	PCCS PCCS	MR CHAN CHOW TEK [DIR/CEO] MR CHAN CHOW TEK [DIR/CEO]	204 346	11,536 11,333	5.231 5.139	13 Dec 2022 - 13 Dec 2022	SIMEPLI	EMPLOYEES PROVIDENT FUND BOARD [SSH] EMPLOYEES PROVIDENT FUND BOARD [SSH]	-513	622,846	9.158
09 Dec 2022 - 09 Dec 2022	PCCS	MR CHAN CHOW TEK [SSH]	346	11,333	5.139	12 Dec 2022 - 12 Dec 2022	SIMEPROP	EMPLOYEES PROVIDENT FUND BOARD [SSH]	-249	623,359	9.166
13 Dec 2022 - 13 Dec 2022	PCHEM	EMPLOYEES PROVIDENT FUND BOARD ("EPF BOARD") [SSH]	677	705,355	8.817	12 Dec 2022 - 12 Dec 2022	SIMEPROP	AMANAHRAYA TRUSTEES BERHAD - AMANAH SAHAM BUMIPUTERA [SSH]	33,037	3,056,954	44.95
12 Dec 2022 - 12 Dec 2022	PCHEM	EMPLOYEES PROVIDENT FUND BOARD ("EPF BOARD") [SSH]	2,227	704,678	8.808	12 Dec 2022 - 12 Dec 2022	SIMEPROP	PERMODALAN NASIONAL BERHAD [SSH]	-33,037	374,184	5.502
09 Dec 2022 - 09 Dec 2022	PCHEM	EMPLOYEES PROVIDENT FUND BOARD ("EPF BOARD") [SSH]	2,222	702,452	8.781	12 Dec 2022 - 12 Dec 2022	SIMEPROP	YAYASAN PELABURAN BUMIPUTRA [SSH]	-33,037	374,184	5.502
08 Dec 2022 - 08 Dec 2022 07 Dec 2022 - 07 Dec 2022	PCHEM PCHEM	EMPLOYEES PROVIDENT FUND BOARD ("EPF BOARD") [SSH] EMPLOYEES PROVIDENT FUND BOARD ("EPF BOARD") [SSH]	4,822 6,994	700,230 695,409	8.753 8.693	08 Dec 2022 - 08 Dec 2022	SIMEPROP	EMPLOYEES PROVIDENT FUND BOARD [SSH]	-145	623,608	9.17
13 Dec 2022 - 07 Dec 2022	PENTA	EMPLOYEES PROVIDENT FUND BOARD (EPP BOARD) [SSH]	200	57,639	8.103	07 Dec 2022 - 07 Dec 2022	SIMEPROP	EMPLOYEES PROVIDENT FUND BOARD [SSH]	-680	623,753	9.172
12 Dec 2022 - 12 Dec 2022	PENTA	EMPLOYEES PROVIDENT FUND BOARD [SSH]	200	57,439	8.075	09 Dec 2022 - 09 Dec 2022 13 Dec 2022 - 13 Dec 2022	SKPRES SMTRACK	EMPLOYEES PROVIDENT FUND BOARD [SSH] MR AZMI BIN OSMAN [SSH]	300 41,361	85,042 57,361	5.443
09 Dec 2022 - 09 Dec 2022	PENTA	EMPLOYEES PROVIDENT FUND BOARD [SSH]	-150	57,239	8.047	13 Dec 2022 - 13 Dec 2022 13 Dec 2022 - 13 Dec 2022	SMTRACK	MR AZMI BIN OSMAN [SSH] MR AZMI BIN OSMAN [DIR/CEO]	41,361	57,361	5.987
08 Dec 2022 - 08 Dec 2022	PESONA	MR WIE HOCK KIONG [DIR/CEO]	-117,420	288,700	41.54	07 Dec 2022 - 07 Dec 2022	SOLUTN	ENCIK MOHD SHAHRIN BIN SAPARIN @ ABD RAHMAN [DIR/	-50	1,054	0.24
08 Dec 2022 - 08 Dec 2022 08 Dec 2022 - 08 Dec 2022	PESONA PESONA	MR WIE HOCK KIONG [SSH]	-117,420 -288,700	288,700 117,420	41.54 16.895	12 Dec 2022 12 Dec 2022	SDEETIA	CEO]	-760	242 427	E 072
08 Dec 2022 - 08 Dec 2022 08 Dec 2022 - 08 Dec 2022	PESONA	MR WIE HOCK BENG [SSH] MR WIE HOCK BENG [DIR/CEO]	-288,700	117,420	16.895	13 Dec 2022 - 13 Dec 2022 12 Dec 2022 - 12 Dec 2022	SPSETIA	EMPLOYEES PROVIDENT FUND BOARD [SSH] EMPLOYEES PROVIDENT FUND BOARD [SSH]	-760 -188	243,427 244,187	5.973
08 Dec 2022 - 08 Dec 2022	PETGAS	EMPLOYEES PROVIDENT FUND BOARD [SSH]	20	286,688	14.488	08 Dec 2022 - 08 Dec 2022	SPSETIA	EMPLOYEES PROVIDENT FUND BOARD [SSH]	-18	244,187	5.992
07 Dec 2022 - 07 Dec 2022	PETGAS	EMPLOYEES PROVIDENT FUND BOARD [SSH]	13	286,668	14.487	07 Dec 2022 - 07 Dec 2022	SPSETIA	EMPLOYEES PROVIDENT FUND BOARD [SSH]	-204	244,875	6.008
14 Dec 2022 - 14 Dec 2022	PMBTECH	MR KOON POH MING [DIR/CEO]	4,149	252,885	20.368	16 Dec 2022 - 16 Dec 2022	SUCCESS	BLUEJAY LUX 1 S.À R.L. [SSH]	-33	13,528	5.9
14 Dec 2022 - 14 Dec 2022	PMBTECH	MADAM ONG SOO FAN [SSH]	4,149	252,885	20.368	14 Dec 2022 - 14 Dec 2022	SUCCESS	FMR LLC [SSH]	-33	13,528	5.9
14 Dec 2022 - 14 Dec 2022	PMBTECH PPB	MR KOON POH MING [SSH]	4,149	252,885	20.368	14 Dec 2022 - 14 Dec 2022	SUCCESS	483A BAY STREET HOLDINGS MANAGEMENT LIMITED [SSH]	-33	13,528	5.9
13 Dec 2022 - 13 Dec 2022 12 Dec 2022 - 12 Dec 2022	РРВ	EMPLOYEES PROVIDENT FUND BOARD [SSH] EMPLOYEES PROVIDENT FUND BOARD [SSH]	124 530	142,374 142,250	9.999	14 Dec 2022 - 14 Dec 2022 14 Dec 2022 - 14 Dec 2022	SUCCESS	PANDANUS ASSOCIATES INC. [SSH] ABIGAIL P. JOHNSON [SSH]	-33 -33	13,528 13,528	5.9 5.9
09 Dec 2022 - 09 Dec 2022	PPB	EMPLOYEES PROVIDENT FORD BOARD [SSH]	319	141,720	9.962	14 Dec 2022 - 14 Dec 2022 14 Dec 2022 - 14 Dec 2022	SUCCESS	FIDELITY MANAGEMENT & RESEARCH COMPANY LLC [SSH]	-33	13,528	5.9
07 Dec 2022 - 07 Dec 2022	PPB	EMPLOYEES PROVIDENT FUND BOARD [SSH]	78	141,401	9.94	14 Dec 2022 - 14 Dec 2022	SUCCESS	FIL LIMITED [SSH]	-33	13,528	5.9
15 Dec 2022 - 15 Dec 2022	РРНВ	MR KOAY TENG LIANG [SSH]	17,549	19,541	7.352	14 Dec 2022 - 14 Dec 2022	SUCCESS	FIDELITY INVESTMENTS CANADA ULC [SSH]	-33	13,528	5.9
15 Dec 2022 - 15 Dec 2022	PPHB	MR KOAY TENG LIANG [DIR/CEO]	17,549	19,541	7.352	14 Dec 2022 - 14 Dec 2022	SUCCESS	483A BAY STREET HOLDINGS MANAGEMENT LLC [SSH]	-33	13,528	5.9
15 Dec 2022 - 15 Dec 2022	PPHB PPHB	MR KOAY TENG KHEONG [SSH] MR KOAY TENG KHEONG [DIR/CEO]	17,549	19,429	7.307	12 Dec 2022 - 12 Dec 2022	SUNCON	EMPLOYEES PROVIDENT FUND BOARD [SSH]	124	121,064	9.389 9.38
15 Dec 2022 - 15 Dec 2022		IND DUAT LENG DEFUNG IUR/CEOI	17,549	19,429	7.307	08 Dec 2022 - 08 Dec 2022	SUNCON	EMPLOYEES PROVIDENT FUND BOARD [SSH]	179	120,940	1 4 38

Disclaimer: The Information in Insider Activity is extracted from <u>www.shareinvestor.com/fundamental/insider_trades</u>. The information on this page is provided as a service to readers. It does not constitute financial advice and/or any investment recommendations. We assume no liability for damages resulting from or arising out of the use of such information. Whilst every effort is made to ensure accuracy, the information presented is not the official record of shareholder filings. Readers are advised to read the original filings on the Bursa Malaysia website at www.bursamalaysia.com

FRIDAY DEC 23, 2022

Invest |40

Notice Period is 11 Decer	ecember 2022	Notice Period is 11 December - 17 December 2022										
Effective Change Date	Stock Name	Buyer/ Seller Name [Classification]	Bought / (Sold) ['000] No. of Shares After Trade ['000]			Effective Change Date	Stock Name	Buyer/ Seller Name [Classification]	Bought / (Sold) ['000]	No. of S After Tra		
		Total Total % Held				Total	Total	% Held				
07 Dec 2022 - 07 Dec 2022	SUNCON	EMPLOYEES PROVIDENT FUND BOARD [SSH]	30	120,761	9.366	14 Dec 2022 - 14 Dec 2022	TSH	TAN AIK PEN [DIR/CEO]	500	331,799	24.04	
08 Dec 2022 - 08 Dec 2022	SWSCAP	PUAN SRI DATIN SERI CHAN MEI CHENG [SSH]	-1,555	20,194	7.342	13 Dec 2022 - 13 Dec 2022	TSH	TAN AIK PEN [SSH]	500	331,299	24.004	
13 Dec 2022 - 13 Dec 2022	SYMLIFE	DATO CHUA HEOK WEE [DIR/CEO]	-98,091	25,132	3.51	13 Dec 2022 - 13 Dec 2022	TSH	TAN AIK PEN [DIR/CEO]	500	331,299	24.004	
13 Dec 2022 - 15 Dec 2022	TAFI	DATO' SRI ANDREW LIM ENG GUAN [SSH]	1,016	203,884	53.734	12 Dec 2022 - 12 Dec 2022	TSH	TAN AIK PEN [SSH]	500	330,799	23.968	
13 Dec 2022 - 15 Dec 2022	TAFI	DATO' SRI ANDREW LIM ENG GUAN [DIR/CEO]	1,016	203,884	53.734	12 Dec 2022 - 12 Dec 2022	TSH	TAN AIK PEN [DIR/CEO]	500	330,799	23.968	
13 Dec 2022 - 13 Dec 2022	TAFI	DATO' SRI WONG SZE CHIEN [SSH]	580	203,330	53.588	09 Dec 2022 - 09 Dec 2022	TSH	TAN AIK PEN [SSH]	500	330,299	23.932	
13 Dec 2022 - 13 Dec 2022	TAFI	DATO' SRI WONG SZE CHIEN [DIR/CEO]	580	203,330	53.588	13 Dec 2022 - 13 Dec 2022	TUNEPRO	MISS AIREEN OMAR [DIR/CEO]	50	450	0.06	
13 Dec 2022 - 13 Dec 2022	TAFI	DATO' SRI AZLAN BIN AZMI [SSH]	580	196,948	51.906	09 Dec 2022 - 09 Dec 2022	TUNEPRO	MISS AIREEN OMAR [DIR/CEO]	50	400	0.053	
13 Dec 2022 - 13 Dec 2022	TAFI	DATO' SRI AZLAN BIN AZMI [DIR/CEO]	580	196,948	51.906	14 Dec 2022 - 14 Dec 2022	TWL	DATO' TAN WEI LIAN [SSH]	-13,000	1,219,463	30.883	
13 Dec 2022 - 13 Dec 2022	TAFI	ARMANI SYNERGY SDN. BHD. [SSH]	580	196,783	51.863	14 Dec 2022 - 14 Dec 2022	TWL	MISS TAN LEE CHIN [DIR/CEO]	-13,000	1,219,463	30.882	
09 Dec 2022 - 12 Dec 2022	TAFI	DATO' SRI ANDREW LIM ENG GUAN [SSH]	769	202,868	53.466	14 Dec 2022 - 14 Dec 2022	TWL	DATO' TAN WEI LIAN [DIR/CEO]	-13,000	1,219,463	30.883	
09 Dec 2022 - 12 Dec 2022	TAFI	DATO' SRI ANDREW LIM ENG GUAN [DIR/CEO]	769	202,868	53.466	14 Dec 2022 - 14 Dec 2022	TWL	DATIN SEK CHIAN NEE [DIR/CEO]	-13,000	1,219,463	30.883	
09 Dec 2022 - 12 Dec 2022	TAFI	DATO' SRI WONG SZE CHIEN [SSH]	769	202,750	53.435	14 Dec 2022 - 14 Dec 2022	TWL	MISS TAN LEE CHIN [SSH]	-13,000	1,219,463	30.882	
09 Dec 2022 - 12 Dec 2022	TAFI	DATO' SRI WONG SZE CHIEN [DIR/CEO]	769	202,750	53.435	14 Dec 2022 - 14 Dec 2022	TWL	DATIN SEK CHIAN NEE [SSH]	13,000	1,219,463	30.883	
09 Dec 2022 - 12 Dec 2022	TAFI	DATO' SRI AZLAN BIN AZMI [SSH]	769	196,368	51.753	14 Dec 2022 - 14 Dec 2022	TWL	TWL CAPITAL BERHAD [SSH]	-13,000	1,219,463	30.883	
09 Dec 2022 - 12 Dec 2022	TAFI	DATO' SRI AZLAN BIN AZMI [DIR/CEO]	769	196,368	51.753	13 Dec 2022 - 13 Dec 2022	UMW	EMPLOYEES PROVIDENT FUND BOARD [SSH]	-52	134,229	11.489	
09 Dec 2022 - 12 Dec 2022	TAFI	ARMANI SYNERGY SDN. BHD. [SSH]	769	196,203	51.71	14 Dec 2022 - 14 Dec 2022	UMW	KUMPULAN WANG PERSARAAN (DIPERBADANKAN) (KWAP)	-6	105,342	9.017	
13 Dec 2022 - 13 Dec 2022	TAKAFUL	EMPLOYEES PROVIDENT FUND BOARD [SSH]	-25	105,255	12.571			[SSH]				
12 Dec 2022 - 12 Dec 2022	TAKAFUL	EMPLOYEES PROVIDENT FUND BOARD [SSH]	-20	105,280	12.574	09 Dec 2022 - 09 Dec 2022	UMW	EMPLOYEES PROVIDENT FUND BOARD [SSH]	-78	134,281	11.494	
08 Dec 2022 - 08 Dec 2022	TAKAFUL	EMPLOYEES PROVIDENT FUND BOARD [SSH]	-64	105,300	12.576	12 Dec 2022 - 12 Dec 2022	UMW	KUMPULAN WANG PERSARAAN (DIPERBADANKAN) (KWAP) [SSH]	-10	105,349	9.017	
14 Dec 2022 - 14 Dec 2022	TANCO	DATO' SRI ANDREW TAN JUN SUAN [SSH]	-16,000	985,459	55.294	08 Dec 2022 - 08 Dec 2022	UMW	EMPLOYEES PROVIDENT FUND BOARD [SSH]	-742	134,359	11.5	
14 Dec 2022 - 14 Dec 2022	TANCO	DATO' SRI ANDREW TAN JUN SUAN [DIR/CEO]	-16,000	985,459	55.294	09 Dec 2022 - 09 Dec 2022	UMW	KUMPULAN WANG PERSARAAN (DIPERBADANKAN) (KWAP)	-12	105,359	9.018	
13 Dec 2022 - 14 Dec 2022	TASHIN	MR FOONG KOK CHUIN [DIR/CEO]	95	645	0.185			[SSH]				
09 Dec 2022 - 09 Dec 2022	TDEX	MR TAN BOON WOOI [DIR/CEO]	2,400	38,585	4.573	13 Dec 2022 - 13 Dec 2022	UTDPLT	EMPLOYEES PROVIDENT FUND BOARD [SSH]	1,157	31,902	7.691	
16 Dec 2022 - 16 Dec 2022	TELADAN	MISS FOO YIT LAN [DIR/CEO]	18	78	0.01	12 Dec 2022 - 12 Dec 2022	UTDPLT	EMPLOYEES PROVIDENT FUND BOARD [SSH]	14	30,745	7.412	
15 Dec 2022 - 15 Dec 2022	TENAGA	KUMPULAN WANG PERSARAAN (DIPERBADANKAN) [SSH]	-330	418,885	7.28	09 Dec 2022 - 09 Dec 2022	UTDPLT	EMPLOYEES PROVIDENT FUND BOARD [SSH]	823	30,730	7.409	
12 Dec 2022 - 12 Dec 2022	TENAGA	AMANAHRAYA TRUSTEES BERHAD - AMANAH SAHAM	25,000	582,400	10.12	08 Dec 2022 - 08 Dec 2022	UTDPLT	EMPLOYEES PROVIDENT FUND BOARD [SSH]	63	29,907	7.21	
		BUMIPUTERA [SSH]				07 Dec 2022 - 07 Dec 2022	UTDPLT	EMPLOYEES PROVIDENT FUND BOARD [SSH]	65	29,844	7.195	
09 Dec 2022 - 09 Dec 2022	TENAGA	EMPLOYEES PROVIDENT FUND BOARD [SSH]	-180	903,745	15.71	13 Dec 2022 - 13 Dec 2022	UWC	EMPLOYEES PROVIDENT FUND BOARD [SSH]	117	75,747	6.878	
12 Dec 2022 - 12 Dec 2022	TENAGA	KUMPULAN WANG PERSARAAN (DIPERBADANKAN) [SSH]	100	419,215	7.29	12 Dec 2022 - 12 Dec 2022	UWC	EMPLOYEES PROVIDENT FUND BOARD [SSH]	57	75,630	6.867	
13 Dec 2022 - 13 Dec 2022	TEOSENG	MR NAM HIOK JOO [DIR/CEO]	300	1,445	0.492	09 Dec 2022 - 09 Dec 2022	UWC	EMPLOYEES PROVIDENT FUND BOARD [SSH]	10	75,573	6.862	
15 Dec 2022 - 15 Dec 2022	TIMECOM	KUMPULAN WANG PERSARAAN (DIPERBADANKAN) ("KWAP") [SSH]	-382	105,620	5.751	08 Dec 2022 - 08 Dec 2022	UWC	EMPLOYEES PROVIDENT FUND BOARD [SSH]	-31	75,563	6.861	
13 Dec 2022 - 13 Dec 2022	TIMECOM	EMPLOYEES PROVIDENT FUND BOARD [SSH]	-455	107,183	5.836	14 Dec 2022 - 14 Dec 2022	UZMA	DATO' CHE NAZAHATUHISAMUDIN BIN CHE HARON [DIR/ CEO]	-185	4,159	1.181	
09 Dec 2022 - 09 Dec 2022	TIMECOM	EMPLOYEES PROVIDENT FUND BOARD [SSH]	2,225	107,638	5.861	13 Dec 2022 - 13 Dec 2022	WANGZNG	MR HUI CHING CHI [SSH]	20	95,352	60.13	
08 Dec 2022 - 08 Dec 2022	TIMECOM	EMPLOYEES PROVIDENT FUND BOARD [SSH]	1,487	105,413	5.74	13 Dec 2022 - 13 Dec 2022	WANGZNG	MR HUI CHING CHI [DIR/CEO]	20	95,352	60.13	
07 Dec 2022 - 07 Dec 2022	TIMECOM	EMPLOYEES PROVIDENT FUND BOARD [SSH]	515	103,927	5.659	13 Dec 2022 - 13 Dec 2022	WIDAD	TAN SRI MUHAMMAD IKMAL OPAT BIN ABDULLAH [SSH]	4,705	1,407,062	51.119	
15 Dec 2022 - 15 Dec 2022	ТМ	KUMPULAN WANG PERSARAAN (DIPERBADANKAN) [SSH]	1,942	396,187	10.368	08 Dec 2022 - 08 Dec 2022	WPRTS	EMPLOYEES PROVIDENT FUND BOARD [SSH]	66	296,204	8.686	
13 Dec 2022 - 13 Dec 2022	тм	KUMPULAN WANG PERSARAAN (DIPERBADANKAN) [SSH]	33	394,245	10.317	07 Dec 2022 - 07 Dec 2022	WPRTS	EMPLOYEES PROVIDENT FUND BOARD [SSH]	593	296,204	8.684	
15 Dec 2022 - 15 Dec 2022	TOYOVEN	MR THAM KUT CHEONG [SSH]	3,469	15,734	13.368	07 Dec 2022 - 07 Dec 2022	YINSON	EMPLOYEES PROVIDENT FUND BOARD [SSH]	278	498,584	17.221	
15 Dec 2022 - 15 Dec 2022	TOYOVEN	MR THAM KUT CHEONG [DIR/CEO]	3,469	15,734	13.368	09 Dec 2022 - 09 Dec 2022	YINSON	EMPLOYEES PROVIDENT FUND BOARD [SSH]	64	498,306	17.221	
15 Dec 2022 - 15 Dec 2022	TOYOVEN	MR THAM WENG SENG [SSH]	3,469	7,469	6.346	08 Dec 2022 - 08 Dec 2022 07 Dec 2022 - 07 Dec 2022	YINSON	EMPLOYEES PROVIDENT FUND BOARD [SSH]	450	498,306	17.211	
16 Dec 2022 - 16 Dec 2022	TSH	TAN AIK PEN [DIR/CEO]	500	332,799	24.113	12 Dec 2022 - 12 Dec 2022	YSPSAH	DR LEE FANG CHUAN @ LEE FANG CHEN [DIR/CEO]	450	498,242 54,592	38.71	
15 Dec 2022 - 15 Dec 2022	TSH	TAN AIK PEN [SSH]	500	332,299	24.077	12 Dec 2022 - 12 Dec 2022	YSPSAH	DR LEE FANG CHUAN @ LEE FANG CHEN [DR/CEO]	4	54,592	38.71	
15 Dec 2022 - 15 Dec 2022	TSH	TAN AIK PEN [DIR/CEO]	500	332,299	24.077	12 Dec 2022 - 12 Dec 2022	TOPSAN	DR LEE FANG CHUAN @ LEE FANG CHEN [SSH]	4	34,392	36.71	

Disclaimer: The Information in Insider Activity is extracted from www.shareinvestor.com/fundamental/insider_trades. The information on this page is provided as a service to readers. It does not constitute financial advice and/or any investment recommendations. We assume no liability for damages resulting from or arising out of the use of such information. Whilst every effort is made to ensure accuracy, the information presented is not the official record of shareholder filings. Readers are advised to read the original filings on the Bursa Malaysia website at www.bursamalaysia.com



14 Dec 2022 - 14 Dec 2022



500

331,799

24.04

TAN AIK PEN [SSH

TSH

C² Chart is WebPro's new feature-packed technical analysis tool for the modern stock investor



Over 100 Indicators

Select your preferred indicators to best suit your technical strategies



0

Drawing Tools

Multiple drawing tools to easily identify chart patterns

Events Indicators Key events can be pinned onto your charts for a better overview



Compare Tool

Conveniently compare multiple stock prices at the same time



Over 10 Chart Styles Various charts to suit your preferred style

Extract price data from over 30 years

CHKR

PLAY



No App Needed

Access your charts from any computer or mobile

Easy Zoom

Historical Data

Intuitive zooming function on charts

FRIDAY DEC 23 2022 Invest |41

FOCUS POINT

On behalf of the Board of Focus Point Holdings Berhad (FOCUSP), RHBIB wishes to announce that the listing application in relation to the Proposed Transfer of the listing and quotation of the entire issued share capital of Focus Point from the Ace Market to the Main Market of Bursa Malaysia Securities Berhad has been submitted to Bursa Securities on 20 December 2022.

On behalf of the Board of Affin Bank Berhad (AFFIN), Affin Hwang IB wishes to announce that AFFIN

will be allotting and issuing 61,559,377 new AFFIN Shares pursuant to the 5th dividend reinvestment plan (DRP Shares), based on the valid dividend reinvestment forms (DRF) received by Tricor Investor & Issuing House Services Sdn Bhd, the share registrar of AFFIN for the 5th DRP, as at 5.00 p.m. on 19 December 2022, being the last time and date for the DRF to be received by the Share Registrar.

The DRP Shares to be allotted and issued represent approximately 43.74% of the total number of 140,752,006 new AFFIN Shares that would have been allotted and issued pursuant to the 5th dividend reinvestment plan had all the entitled shareholders of AFFIN reinvested their entire electable portion of the Special Dividend and Interim Dividend into new AFFIN Shares. Barring any unforeseen circumstances, the DRP Shares are expected to be listed on the Main Market of Bursa Securities on 30 December 2022.

INVESTOR RELATIONS

FRIDAY DEC 23 2022 Inveșt | 42

capital

The Board of Directors of Capital A Berhad **(CAPITALA)** wishes to announce that Bursa Securities had vide its letter dated 20 December 2022 granted the company an extension of time of six (6)



months until 7 July 2023, for Capital A to submit its regularisation plan to the regulatory authorities. The extension of time is without prejudice to Bursa Securities' right to proceed to suspend the trading of the listed securities of Capital A and to de-list the company in the event:-

- (i) the CAPITALA fails to submit the regularisation plan to the regulatory authorities on or before 7 July 2023;
- (ii) the CAPITALA fails to obtain the approval from any of the regulatory authorities necessary for the implementation of its regularisation plan; or
- (iii) the CAPITALA fails to implement its regularisation plan within the time frame or extended time frame stipulated by any of the regulatory authorities.

Upon occurrence of any of the events set out in (i) to (iii) above, Bursa Securities shall suspend the trading of the listed securities of Capital A on the 6th market day after the date of notification of suspension by Bursa Securities and de-list the CAPITALA, subject to the CAPITALA's right to appeal against the delisting.

CAPITALA also wishes to announce that it has appointed Public Investment Bank Berhad as the Independent Adviser to advise the non-interested directors and the non-interested shareholders of the CAPITALA in relation to the proposed regularisation plan. CAPITALA will make the necessary announcement(s) regarding the development of the proposed regularisation plan accordingly.

INVESTOR RELATIONS

FRIDAY DEC 23 2022 Invest | 43



CAPITALAND MALAYSIA TRUST

- (I) PROPOSED ACQUISITION;
- (II) PROPOSED PLACEMENT;
- (III) PROPOSED



PLACEMENT TO THE SPONSORS; AND (IV)PROPOSED PLACEMENT TO THE MAJOR UNITHOLDERS, (COLLECTIVELY, THE "PROPOSALS")

On behalf of the Board of Capitaland Malaysia Trust (CLMT), CIMB wishes to announce that after taking into consideration the progress of the bank borrowings to part finance the Proposed Acquisition, the effects of (and assumptions used for) the funding for the Proposed Acquisition shall now include an additional parameter whereby it is assumed that at least 30% of the total purchase consideration of the QBM Property, is to be satisfied via cash proceeds to be raised from the Proposed Placement and the remainder is to be satisfied via bank borrowings. The remaining terms of the Proposals remain unchanged.



The Board of Directors of Gamuda Berhad (GAMUDA) is pleased to declare an interim dividend of 6.00 sen per ordinary share in Gamuda (Share) in respect of the financial year ending 31 July 2023 (First Interim

Dividend).

The Board had also determined that the Dividend Reinvestment Plan (DRP), which was approved by the shareholders of the Company at the Extraordinary General Meeting of the Company held on 5 December

INVESTOR RELATIONS

2019, shall apply to the First Interim Dividend whereby shareholders will be given an option to elect to reinvest their First Interim Dividend into new Shares. The listing of, and quotation for the new Shares to be issued



pursuant to the DRP will be subjected to the approval of Bursa Malaysia Securities Berhad (Bursa Securities) of which an application will be submitted in due course. The decision of Bursa Securities and the entitlement date for the First Interim Dividend will be determined and announced in due course.

Gamuda Berhad (GAMUDA) wishes to announce that the M1 Motorway Extension to Raymond Terrace: Black Hill to Tomago Works ("Project") has been awarded by Transport for New South Wales, procurement entity for the New South Wales Government in Australia to a Joint Venture comprising the Company and John Holland Pty Ltd, on 22 December 2022.

Upcoming PO												
NAME OF COMPANY	OFFER OPENING	PERIOD CLOSING	ISSUE PRICE (Per Ordinary Share)	LISTING SOUGHT	DATE OF LISTING							
NATIONGATE HOLDINGS BERHAD	12 Dec 2022	30 Dec 2022	RM0.38	ACE MARKET	12 Jan 2023							
DS SIGMA HOLDINGS BERHAD	13 Dec 2022	21 Dec 2022	RM0.55	ACE MARKET	06 Jan 2023							
L&P GLOBAL BERHAD	13 Dec 2022	19 Dec 2022	RM0.30	ACE MARKET	03 Jan 2023							

Disclaimer: The information in the Investor Relations page is extracted from individual companies' announcements in www.bursamalaysia.com. The information on this page is provided as a service to readers. We assume no liability for damages resulting from or arising out of the use of such information. Whilst every effort is made to ensure accuracy, the information presented has been simplified for your reading pleasure. Readers are advised to read the original and complete filings on the Bursa Malaysia website at <a href="https://www.bursamalaysia.com/market_information/announcements/company_announcements/comp

FRIDAY DEC 23 2022 Invest 45

Hood life

GIVE ME A BOAT AND I'LL SAIL FOR A LIFETIME

you don't need to own a boat To enjoy the boating lifestyle

SZH16

or Clement Chua, Director of The Boat Shop Asia, it was instant love. His first boating trip out with a friend poignantly recorded the moment in his must-do-it brain sector, and immediately he pictured himself sailing off into the sunset with his wife.

Fortunately, his better half was game, and together they obtained the license but then they could not get a boat. No one rented out boats without a skipper, so a charter meant you could not test your skippering skills. Long story short, Clement and his wife decided it was time to bring the boating lifestyle to Singapore.

Today, Clement has played a significant role growing the boating community in Singapore to about 3,000-plus and The Boat Shop Asia has some activities planned such as convoys to surrounding areas

like Indonesia. He also aspires to create a network of marinas in the region to enable more people to charter boats at a wider selection of locations.

"We hope to also grow the boating community in Malaysia and expand our convoys," he said.

Clement disclosed that one of the key challenges in growing the boating lifestyle is creating awareness of boat chartering. While people are aware of the standard boat charter with a skipper, many do not realise that they



In 2013 when I got my license, there were about 20,000 people with licenses and only around 1000+ pleasure crafts in Singapore. My wife saw the business opportunity immediately.



can charter their own boat to skipper, provided they get licensed.

In Malaysia, a license is not required to drive a boat, but Clement points out that to be safe at sea, anyone considering a boating lifestyle should think of getting one.

"When you do the license,



the course teaches you how to navigate safely, manage situations in high or low tides and to manoeuvre the boat in unfamiliar territory like mangroves which can be very tricky," Clement pointed out.

Clement explained that while driving a boat is very similar to a car, to navigate around the port limits with shipping traffic might be challenging. He stressed that as a responsible boater, getting the license not only keeps you safe, but also the people you invite on the trip.



We advocate prevention. So we teach our students to use apps and predict the weather and not go out if a storm is anticipated. The course also teaches you how to predict the weather, so you are not caught in a storm, however weather cannot be controlled, so the course teaches you how to manage the vessel in a storm, and navigate safely back to the marina. Once you are in the marina, generally it is safe because the waters are calmer.

The Boat Shop Asia's licensing course is based on International Yacht Training (IYT)

and as the authorised trainer in Malaysia, the organisation has licensed close to 50 people since commencing operations barely a year ago. The license is recognised in Europe, US and Australia, and costs RM3,999. It runs once a month and requires a minimum of seven to eight people.

A BOATING LIFESTYLE WITHOUT OWNING A BOAT

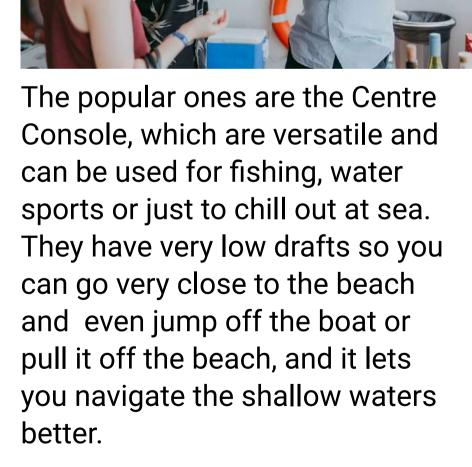
The Boat Shop Asia offers the exclusivity of enjoying the boating lifestyle minus the associated costs attached to owning a boat.

The boat charter business is typically targeted at people who have completed the course only, and not the general public. The model is based on interested boaters completing their course first, then they can charter at one of the charter locations. They can take the boat out to sea and return it at the end of the charter period.

"All our course completers are privy to exclusive boat rental privileges so they can enjoy the perks and glamour of owning a boat and taking it out to sea, but not be burdened by the maintenance of it," explained Clement.

This privilege lowers the entry barrier, broadening the market for more boat enthusiasts to try their hand at boating. The affordable rental costs can also be easily shared among friends. However, those interested can buy their own boat too.

"There are ranges of boats out there, but we typically focus on the smaller boats," said Clement.





FRIDAY DEC 23 2022 Invest | 49

There's also the Cabin Cruisers, which have toilets and some even have air-conditioning. These are best for families with children since the cabin allows you to keep the children inside when conditions are not suitable to be on deck.

"There are other types of boats as well, like the Catamarans which are double hulled boats with a large real estate.. There are also Fly Bridges, similar to Cabin Cruisers but they are two-storeys as well so you can drive upstairs and relax downstairs," Clement explained.



The Boat Shop Asia requires its charterers to first sit through a course before taking the boat out. At the more luxury extreme are the Superyachts, over 100 feet of floating real estate.

FRIDAY DEC 23 2022 **Invest** | 50

The Boat Shop Asia sold about four to five boats in Malaysia during the pandemic, and it more than doubled last year to 12 boats. This year, as borders reopened and travel seemed to top the personal agenda, sales dropped to about five.

Nonetheless, Clement finds that interest is rising among the hobbyists seeking boats to indulge in their passion for fishing, diving and other water sports. An emerging category are those who just enjoy chilling out at the ocean. This category may not use the boat as much, perhaps a weekend or two out, where they invite family or friends to just have some fun at sea.

"Another rising category is the Superyachts. Sales have increased in this category recently," he added.

"We don't just charter our boats out to just about anyone. It's targeted at that 50 to 60 people with the passion and perseverance to go through the boating course, and only then are they ready to skipper the vessel," Clement explained.

FRIDAY DEC 23 2022 Invest | 51

However, he added that he is also initiating boat charters with a skipper to selected destinations, like Pulau Ketam and for fishing trips. This will open up the market to those who have not taken its boating course and give them an opportunity to try out boating before embarking on the course.

CHECKLIST FOR BOAT SHOPPERS

Thinking of taking the plunge and owning a vessel? Here's what you should look out for:

1. What's the boat for?

The type of activities you intend to use the boat for will determine what type of boat you should get. If your use is water skiing, you need to look at a fast boat.

2. What is your budget?

The size of your budget will determine the size of your boat. For the same purpose of water skiing for example, your budget will determine if you should get a 15ft or 30ft boat. It will also determine if you should go for a new boat or second hand.

3. What are the running costs involved?

Deciding the types of running costs you can afford involves decisions like which marina to dock the boat. In Port Klang, choices are limited, while Port Dickson has a larger number of marina options.

4. How to store your boat?

Decisions on whether to put it on the dry land or wet docked have a significant cost impact. Boats in the wet tend to cost more for maintenance in the long run. Wet docked boats require anti-fouling paint on the bottom of the boats which costs about RM2,000 for a 20-30 footer, once every 2 years.

5. What engines to look for?

There are two types of engines, petrol and diesel. The petrol engines need to be serviced once every 100 hours of use or once a year at least, while diesel is longer – 250 hours at least. Servicing costs start at about RM500 and vary according to the age of the engine. However if there is water damage, an overhaul is required. In newer engines, there is usually a warranty that covers this.

For a second-hand boat, you can look to anything from RM100,000 to RM1 million or more. The prices vary depending on the size of the boat, the equipment and its beam (the greatest breadth of the boat). The bigger the beam, the bigger real estate you get on board. Similar to cars, the brand of manufacturer also contributes to its price tag.

For a brand new boat, do be prepared to invest at least RM500,000. The Boat Shop Asia has a range from Europe called Quicksilver that retails as low as RM200,000 for a 15-feet boat, trending upwards to RM1 million for bigger boats of 30-feet.

According to Clement, for a beginner, smaller boats with less moving parts are the best to start with so the main focus for maintenance will only be the engine.

"If you are new to boating, get a new boat because there are fewer issues and get a smaller boat because it is easier to maintain and costs are low," Clement advises.

INDULGE





has your list all wrapped up with watches for every style and occasion. Order online in time for the holidays or use the convenient digital gifting service 4GIFT for last-minute giving.

A GIFT THAT'S FOREVER

Make it a holiday to remember with these Santa Squad selects.



For Him

ENDURANCE PRO

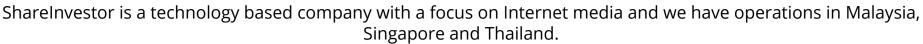
Designed to be both a lightweight watch for athletes and a casual, everyday sports chronograph, the Endurance Pro perfectly blends high precision & innovative technology with a vibrant & colorful design. It is the ultimate athleisure watch. It features an ultra-light Breitlight® case, a robust material 3.3 times lighter than titanium and 5.8 times lighter than stainless steel. Non-magnetic, thermally stable and hypoallergenic, Breitlight® is highly resistant to scratches, traction and corrosion. It also has a touch that is warmer than metal and a slightly textured effect accentuating the originality of the design. For more details and price.

For Her SUPEROCEAN AUTOMATIC 36

Performance and style for all water-based pursuits. The watch is water resistant to 300 m (1000 ft), as well as being shock-, sand- and saltwater-resistant. Its scratchproof ceramic inlayed bezel will never wear or fade. Best of all, this is no longer strictly a dive watch—surf with it, swim with it, hit the beach bar with it, then wear it out to dinner. The Superocean perfectly balances the nostalgia of its heritage with a fresh new look. For more details and price.



CAREER WITH US



We are the market leader in providing a combination of market data, analysis and news on various platforms to traders and investors.

Our websites include <u>www.shareinvestor.com</u> and <u>www.bursastation.com</u>. More information about our products and services can be found at <u>www.shareinvestorholdings.com</u>

We're looking for Drupal Developers who will be in charge of front-end development and backend/module development. This role requires expertise in PHP, HTML, CSS, JS, and an eye for design aesthetics. The candidates should be familiar and have a passion working with content management systems.

Interested candidates are encouraged to apply with full resume, present and expected salary and a recent photograph. Please send these to <u>hr.my@shareinvestor.com</u> for processing. ShareInvestor regrets that only shortlisted candidates shall be notified.

Drupal Developers (2 vacancies)

Job Responsibilities:

- Active participation in all UI / UX decisions
- Contribute actively to the continuous development and maintenance of development projects
- Enhance Drupal development quality
- Provide solutions to issues and suggestions for improvements.
- Designing and implementing new features to the system
- Ensuring optimal performance

Required Skills:

- At least 3 years of Drupal Theming and Front-End Development experience
- Proficient in PHP, HTML5/XHTML, CSS, Javascript, jQuery, AJAX, XML, Json
- Good Diploma/Degree in Computer Science/Computer Engineering.
- Experience working with Drupal's main modules, such as CTools, Views, Rules, Webform, and so on
- Ability to create custom Drupal modules
- Strong troubleshooting skills to fix bugs

Benefits:

- Career & growth opportunities
- Interesting projects
- Medical Insurance
- Incentives

Ruby on Rails Developer (1 vacancy)

Job Responsibilities:

- Develop quality web-based software modules on schedule with a focus on Ruby and Ruby on Rails applications.
- Explore and utilize the latest web-based technologies.
- Document design specifications, logic concepts and module description.
- Maintain and enhance existing web-based applications.

Required Skills:

- Experience in web-based programming/scripting is essential. Candidate must be able to explain clearly technical aspects of his/her past experiences and projects.
- Passion for programming and desire to learn new languages like Go.
- Good Diploma/Degree in Computer Science/Computer Engineering.
- Able to work well in a team and be able to follow documentation and coding standards.
- Knowledge in any of the following would be an added advantage
 - Ruby and Ruby on Rails Framework
 - Javascript and jQuery library
 - Go
 - Perl

CAREER WITH US

FRIDAY DEC 23 2022 Invest | 55

Application Developer (C++/STL) (1 vacancy)

Job Responsibilities

- Deliver quality software modules on schedule.
- Document design specifications, conceptions, module description.
- Maintain and enhance existing applications.

Required Skills:

- Passion for programming and desire to learn.
- Good Diploma/Degree in Computer Science/Computer Engineering.
- Skills in C++ is essential.
- Experience with Visual Studio, networking stack and Golang would be an advantage.
- Proactive, resourceful and self-motivated with strong analytical skills.
- Good interpersonal, written and communication skills.
- Able to work with little supervision.

Graphic Designer (1 vacancy)

Vacancy Filled

Job Responsibilities

- Conceptualise and create visual artwork for inhouse publications, promotional posters, web banners, social media posts, infographics, and other marketing collaterals
- Understand creative directions and objectives
- Experienced in desktop publishing
- Meticulous with housekeeping and good organisational skills to manage design assets

Required Skills

- Diploma / Degree in Advertising/Visual Communications, Graphic Design or equivalent
- Minimum 2 years of Designer experience
- Highly proficient with Adobe CC apps (Adobe InDesign, Illustrator, Photoshop, etc) and Microsoft Office software
- Proven experience in graphic design with a strong portfolio
- Video production and web design experience will be an advantage

Marketing Executive (1 vacancy)



Job Responsibilities

- Assist MarCom Manager in all marketing undertakings
- Coordinating with all relevant parties to ensure timely delivery of projects
- Manage social media assets and digital marketing campaigns
- · Execution of online & on-ground events

Required Skills

- Graduate with Degree/Diploma in any Marketing disciplines.
- Minimum 1 year experience
- Excellent command of English and BM, both written and spoken.
- Familiar with digital platforms. (Google, Facebook, YouTube, LinkedIn, Instagram, WhatsApp and Telegram).

Interested candidates are encouraged to apply with full resume, present and expected salary and a recent photograph. Please send these to <u>hr.my@shareinvestor.com</u> for processing. ShareInvestor regrets that only shortlisted candidates shall be notified.