Invest

A free weekly e-Publication by SHAREINVESTOR.com





- O2 BURSA INKS MOU WITH
 OCBC, ALLIANCE TO
 INTRODUCE SUSTAINABLE
 FINANCING FOR PLCS
- 04 LEADERBOARD
- 06 BEHIND THE ACTION
- 08 FROM THE OBSERVER

- 10 SHARIAH HOT STOCKS
- 11 CAREERS AT SHAREINVESTOR
- 12 SHARIAH MOMENTUM UP STOCKS
- 13 NON SHARIAH HOT STOCKS
- 14 UP TRENDING STOCKS

- 15 GROWTH STOCKS
- 16 DIVIDEND STOCKS
- 17 LONG COMPANIES
- 18 insider activity
- 22 INVESTOR RELATIONS
- 23 REGIONAL MARKETS





Invest with Knowledge

Corporate

Managing Director (Malaysia) | Edward Stanislaus & Publisher edward@shareinvestor.com

Sales & Marketing

Director

| Elizabeth Tan

elizabeth.tan@shareinvestor.com

Online IR

Manager

| Letticia Wong

letticia.wong@shareinvestor.com

Advertising & Sponsorship Sales

Manager

| Sharon Lee sharon.lee@shareinvestor.com

Market Data Analytics: (marketdata.my@shareinvestor.com)

Account Manager

| Heidee Ahmad heidee.ahmad@shareinvestor.com

Assistant Manager

| Foo Yong Jui yongjui.foo@shareinvestor.com

Coordinator | Watie Nordin

Market Data Analytics & Editorial

Market Data & Media Coordinator Market Data Analyst | Silas Emmanuel Joseph silas.joseph@shareinvestor.com

| Nickson Aw

nickson.aw@shareinvestor.com

Marketing Communications

Marcomm Manager

| Danny Ng

Creative & Design

Manager Asst. Manager Web Developer | Andric See | Ivy Yap | Nurul Atiqah | Aiman Jasmin | Izwan Rusli | Hamed Bohloul

IT Apps

Project Manager Sr. Software Engineer Software Engineer

| Amir Yusoff | Mohd. Qasem | Lian Kok Keong

Finance, Admin & HR

Manager

Accounts Executive

| Shireen Goh | Jessie Ho

Shareinvestor Holdings

Chairman **Group CEO Group COO Group CFO**

| Patrick Daniel | Christopher Lee | Lim Dau Hee | Teo Siew May

Decisions through in our dealings Collective Leadership Relentless FOCUS on SUCCESS through Customer our People Satisfaction

GIVE A MAN A FISH AND YOU FEED HIM FOR A DAY; TEACH A MAN TO FISH AND YOU FEED HIM FOR A LIFETIME

ShareInvestor Malaysia Sdn. Bhd. (200001023956) (526564-M) (Formerly known as SI Portal.com Sdn. Bhd.)

Unit No. DF2-07-03A. Level 7, Persoft Tower, 6B Persiaran Tropicana, 47410 Petaling Jaya, Selangor Darul Ehsan.

Hotline: 603 7803 1791 Mobile : **011 6343 8939** : 603 7803 1792

Website: www.ShareInvestor.com.my www.ShareInvestorHoldings.com www.Facebook.com/ShareInvestorMalaysia

ADVERTISEMENT ENQUIRY

Bursa inks MoU with OCBC, Alliance to introduce sustainable financing for PLCs

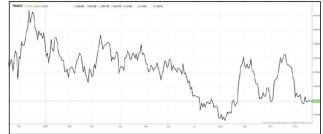
ccording to Datuk Muhamad Umar Swift, chief executive officer (CEO) of Bursa Malaysia, the exchange operator and regulator has entered into a memorandum of understanding (MoU) with Alliance Bank Malaysia Bhd and OCBC Bank (Malaysia) Bhd to establish #financing4ESG, an initiative to improve Malaysian public listed companies' (PLCs) environmental, social and governance (ESG) adoption. Bursa Malaysia said it will collaborate with both banks to develop sustainable financing options that recognise PLCs' ESG credentials in accordance with the FTSE4Good assessment criteria. The initiative enables PLCs the opportunity to accelerate their ESG adoption while also improving their ESG ratings for inclusion into the domestic capital market's ESG index, FTSE4Good Bursa Malaysia Index. FTSE Bursa Malaysia EMAS Index constituents are eligible for the sustainability financing under the initiative as they form the FTSE4Good ESG assessment universe. The signing of the MoU with Alliance Bank and OCBC Bank underscores Bursa's commitment towards accelerating ESG adoption among PLCs, in line with the aspiration to elevate PLCs as regional leaders in this space. He is optimistic that this collaboration will spur the growth of sustainable finance while also enhancing PLCs' appeal to investors. He noted that for PLCs, ESG is no longer nice-to-have but has become need- tohave. Joel Kornreich, group CEO of Alliance Bank, speaking at the event, noted that it is important to help business owners adopt ESG practices and innovation to reduce carbon footprint as the sustainable choices they make can be a force for good for the community and environment. He added that sustainable choices will result in positive climate impact, social outcomes, and business profitability in the long term and that their collaboration with Bursa Malaysia will enable them to help businesses, large and small, innovate and grow sustainably. Also present at the MoU was Tan Ai Chin, managing director, senior banker and head of investment banking of OCBC Bank, who said that the bank will collaborate with Bursa Malaysia by synergising OCBC Bank's leading experience in pioneering various sustainable finance transactions and capitalising on Bursa Malaysia's ESG database to provide optimal financing solutions for PLCs. They aim to mainstream the adoption of sustainable finance to further accelerate the PLCs' sustainability agendas, as a means to support the Malaysian government's commitment towards achieving carbon neutrality by 2050. Besides the competitive financing from Alliance Bank and OCBC Bank, PLCs will obtain non-monetary benefits from the collaboration's branding and capacity building exercises. Bursa Malaysia will also provide access to its investor relations engagements and event platforms, along with the opportunity to participate in specialised technical workshops on climate-related disclosures. The #financing4ESG initiative sets the foundation for Bursa Malaysia to collaborate with other ecosystem players to advance the nation's ESG adoption, which is in line with the Exchange's vision to be all eading sustainable and globally connected marketplace. PLCs interested in learning more about the initiative or improving their general ESG practices may approach the Exchange's Index & Sustainable Business unit via email at isb@bursamalaysia.com

Govt to unveil MSC 2.0 to attract more digital investment — Mustapa

According to Minister in the Prime Minister's Department (Economy) Datuk Seri Mustapa Mohamed, the government will unveil MSC 2.0 with a new branding and further improvements to address the digital divide, meet current challenges and constraints, and enhance Malaysia's value proposition to attract more digital investment nationwide. This effort is in line with the 12th Malaysia Plan (12MP), Malaysia Digital Economy Blueprint (MyDIGITAL), and United Nations Sustainable Development Goals. He said the decision was made at the fourth meeting of the National Digital Economy and Fourth National Industrial Revolution (4IR) Council, which was chaired by Prime Minister Datuk Seri Ismail Sabri Yaakob. For 25 years, the Malaysia Digital Economy Corporation (MDEC) through the MSC Malaysia initiative, has succeeded to increase the contribution of the digital economy from 0% to more than 20% to gross domestic product by 2021. As at Dec 31, 2020, MSC Malaysia had helped the country raise investments of more than RM384 billion and revenue of RM588 billion. The country has grown into a global digital economic power, having been ranked among the top three of the Kearney Global Services Location Index since 2004 through this initiative. Hence, efforts to digitise the people's economy and popularise the digital economy will continue. The government was satisfied with the implementation of the National Digital Network Plan (JENDELA) through the Malaysian Communications and Multimedia Commission (MCMC) with a total of 6.427 million premises covered with fibre optic, average mobile broadband speed increased to 31.34 Mbps, and 4G coverage increased to 94.03% in populated areas until the third quarter of 2021. The 5G network throughout Malaysia will be implemented aggressively to achieve the target of 80% coverage in populated areas by 2024 to ensure the country is back on par with neighbouring countries in the near term. To encourage the adoption of digital technology by micro, small and medium enterprises (MSMEs), the MvDIGITAL Corporation will be organising the National MSME Digitisation Empowerment Programme 2021 from Nov 21 to 23. The programme will be held in collaboration with the Ministry of Communications and Multimedia, Ministry of Entrepreneur Development and Cooperatives, Ministry of International Trade and Industry (MITI), MDEC, MCMC, and other relevant government agencies and private entities. The prime minister will be launching the programme which will be held in Bera, Pahang. The programme aims at sharing information on the stimulus or support packages provided by the federal and state governments, the private sector, as well as to share the experiences of entrepreneurs who have achieved success from the various assistance. It was decided that the Ministry of Science, Technology and Innovation, through early-stage start-up influencer Cradle Fund Sdn Bhd, would coordinate and monitor the implementation of the Malaysia Startup Ecosystem Roadmap (SUPER) 2021-2030 through the MYStartup platform in an effort to place Malaysia in the top 20 of the global start-up ecosystem by 2030. It was also decided that the achievements of the MyDIGITAL initiative be used as a key performance indicator (KPI) for ministers and department heads, in line with the importance of the digital economy.

Eye On The Markets

This week, on Friday (19Nov), the Ringgit opened at 4.1800 against the USD from 4.1640 on Monday (15Nov). Meanwhile, the Ringgit was 3.0804 to the Sing Dollar on Friday (19Nov). On Monday (15Nov), the FBM KLCI opened at 1531.38. As at Friday (19Nov) 10:00am, the FBM KLCI is down 7.59 points for the week at 1523.79 Over in US, the overnight Dow Jones Industrial Average closed down 60.10 points (-0.17%) to 35,870.95 whilst the NASDAQ added 72.10 points (+0.45%) to 15,993.70.



KLCI 1 Year Chart





Leaderboard

www.shareinvestor.com - market data at your fingertips



ShareInvestor WebPro (www.shareinvestor.com/my)

mouse over Ranking > select Top Active > all Shariah stocks are denoted with an [5] > mouse over Column Layout > select Edit Customs > select Name > select Volume > select Last Done Price > Mouse Over Column Layout > select Custom

- mouse over Ranking > select Top Turnover > all Shariah stocks are denoted with an [S] > mouse over Column Layout > select Edit Customs > select Name > select Last Done Price > select Value > Mouse Over Column Layout > select Stoom
 mouse over Ranking > select Top Gainers (Over 5 Trading Days) > mouse over Column Layout > select Edit Customs > select Name
- > select Last Done Price > select 5 Days Change > select 5 Days % Change > Mouse Over Column Layout > select Custom
 4. mouse over Ranking > select Top Losers (Over 5 Trading Days)
 5. mouse over Ranking > select Top % Gainers (Over 5 Trading Days)
 6. mouse over Ranking > select Top % Losers (Over 5 Trading Days)

Shariah Top Actives

| Name | Price (RM) | Volume |
|-------------|------------|-----------|
| WZSATU [S] | 0.235 | 1,433,201 |
| VSOLAR [S] | 0.015 | 822,992 |
| DNEX [S] | 0.835 | 462,774 |
| SOLUTN [S] | 0.595 | 460,606 |
| AAX [S] | 0.080 | 405,357 |
| HIBISCS [S] | 0.790 | 401,726 |
| INARI [S] | 4.220 | 375,937 |
| NWP [S] | 0.350 | 354,067 |
| TANCO [S] | 0.270 | 336,529 |
| KAB [S] | 0.340 | 314,236 |

Shariah Top Turnover

| Name | Price (RM) | Value (RM) |
|-------------|------------|-------------|
| INARI [S] | 4.220 | 157,351,922 |
| TOPGLOV [S] | 2.400 | 49,784,382 |
| PMETAL [S] | 5.550 | 43,049,107 |
| PCHEM [S] | 8.310 | 40,696,815 |
| DNEX [S] | 0.835 | 38,354,553 |
| CTOS [S] | 1.970 | 37,258,874 |
| BSLCORP [S] | 1.870 | 37,022,899 |
| WZSATU [S] | 0.235 | 36,062,220 |
| CAREPLS [S] | 1.020 | 32,138,378 |
| TAFI [S] | 2.650 | 32,017,749 |

Top Gainers

5 Trading days as at Yesterday)

| (over 5 Trading days as at resterday) | | | | |
|---------------------------------------|------------|-------------|--|--|
| Name | Price (RM) | Change (RM) | | |
| ADVENTA | 1.220 | +0.400 | | |
| INARI | 4.220 | +0.310 | | |
| BSLCORP | 1.870 | +0.300 | | |
| PMETAL | 5.550 | +0.260 | | |
| PMBTECH | 12.620 | +0.220 | | |
| DLADY | 33.000 | +0.200 | | |
| HONGSENG | 3.400 | +0.200 | | |
| PECCA | 3.570 | +0.200 | | |
| SHANG | 3.580 | +0.200 | | |
| GETS | 1.340 | +0.190 | | |

Top % Gainers

r 5 Trading days as at Yesterday)

| Name | Price (RM) | Change (%) |
|---------|------------|------------|
| ADVENTA | 1.220 | +48.78 |
| CME | 0.055 | +37.50 |
| HLT | 0.490 | +34.25 |
| AAX | 0.080 | +33.33 |
| EDUSPEC | 0.020 | +33.33 |
| CUSCAPI | 0.295 | +31.11 |
| WZSATU | 0.235 | +30.56 |
| FSBM | 0.245 | +25.64 |
| NEXGRAM | 0.025 | +25.00 |
| KIALIM | 0.520 | +23.81 |

Top Losers

| (over 5 Trading days as at resterday) | | | | |
|---------------------------------------|------------|-------------|--|--|
| Name | Price (RM) | Change (RM) | | |
| CARZO | 2.450 | -1.110 | | |
| TAFI | 2.650 | -1.110 | | |
| GENETEC | 44.400 | -1.000 | | |
| ATAIMS | 1.580 | -0.990 | | |
| SAM | 21.360 | -0.920 | | |
| F&N | 25.900 | -0.740 | | |
| CARLSBG | 20.600 | -0.600 | | |
| KESM | 12.020 | -0.580 | | |
| FPI | 3.800 | -0.570 | | |
| RAPID | 9.980 | -0.520 | | |

Top % Losers

(over 5 Trading days as at Yesterday)

| (ever 5 maining days as at rester day) | | | | | |
|--|------------|------------|--|--|--|
| Name | Price (RM) | Change (%) | | | |
| МСОМ | 0.050 | -50.00 | | | |
| PDZ | 0.065 | -50.00 | | | |
| ATAIMS | 1.580 | -38.52 | | | |
| CARZO | 2.450 | -31.18 | | | |
| TAFI | 2.650 | -29.52 | | | |
| FINTEC | 0.015 | -25.00 | | | |
| ORION | 0.035 | -22.22 | | | |
| KEINHIN | 0.915 | -19.03 | | | |
| IPMUDA | 1.740 | -18.69 | | | |
| ASDION | 0.160 | -17.95 | | | |

Disclaimer: The information on this page is provided as a service to readers. It does not constitute financial advice and/or any investment recommendations. Past performance is not indicative of future results. We assume no liability for damages resulting from or arising out of the use of such information. It would be best if you did your own research to make your personal investment decisions wisely or consult a licenced investment advisor.



C² Chart is WebPro's new feature-packed technical analysis tool for the modern stock investor





Over 100 Indicators

Select your preferred indicators to best suit your technical strategies



Drawing Tools

Multiple drawing tools to easily identify chart patterns



Events Indicators

Key events can be pinned onto your charts for a better overview



Compare Tool

Conveniently compare multiple stock prices at the same time



Historical Data

Extract price data from over 30 years



Over 10 Chart Styles

Various charts to suit your preferred style



No App Needed

Access your charts from any computer or mobile



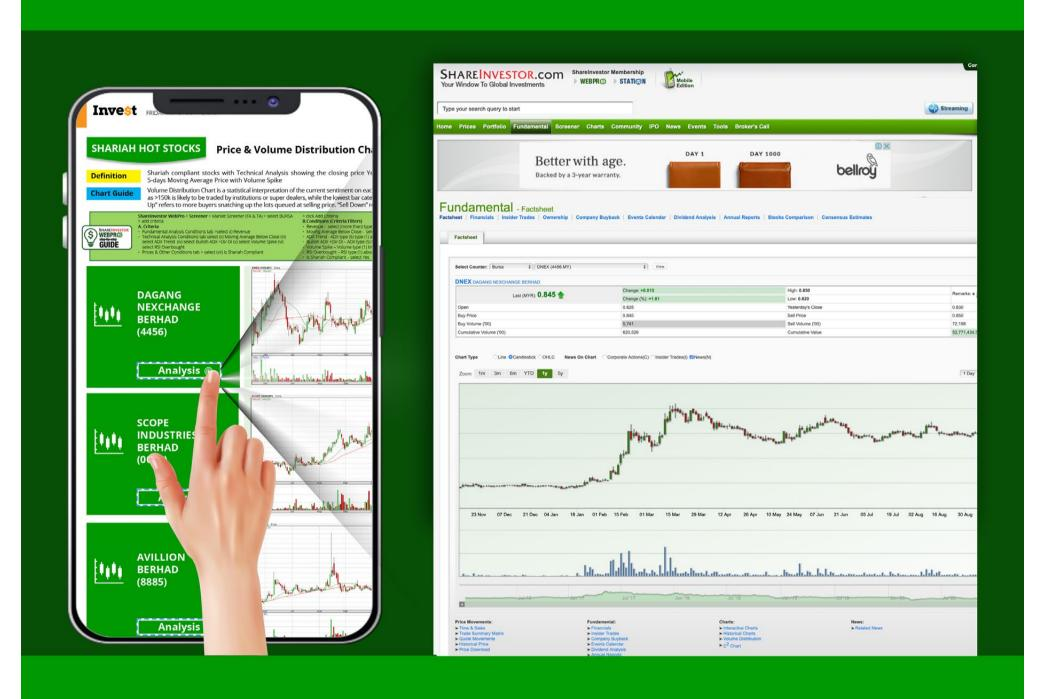
Easy Zoom

Intuitive zooming function on charts

COMPANY ANALYSIS AT YOUR FINGERTIPS

Click the Analysis buttons to access the Factsheets of any company featured on the Hot Stocks, Momentum-Up, Up-Trending, Growth and Dividend Stocks pages.

Invest with knowledge



Company Background Candlestick Chart

Current Price

Key Statistics

Peer Comparison Total Shareholder Returns Price Movements IPO performance

Financial Reports Historical Price Data

Latest News

More







Pankaj C Kumar

Greed Vs. Fear

Markets

It is rather rare to hear the CEO of a top investment bank commenting on markets and where it is today. Hence, when Goldman Sachs' CEO, David Solomon, said that markets could face a rocky time ahead as the global economy seeks to emerge from the abrupt impact of the pandemic, it did not go unnoticed. He reckons that there is now a greater concern of accelerating inflation posing a bigger challenge to a sustained recovery, as central banks may be forced to raise interest rates sooner rather than later.

Economy

Out of the US, the preliminary University of Michigan Consumer Sentiment for November registered a lower than expected reading of just 66.8 against 71.7 in the preceding month, reflecting consumers' concern about rising prices. However, it was a different scenario on retail spending as the US October Retail Sales surged 1.7% m-o-m and 16.3% y-o-y. Meanwhile, the US housing market continues to show weakness as October Housing Starts fell by 0.7% m-o-m to an annualized rate of 1.52mil units, which was lower than the market forecast of 1.576mil units. Nevertheless, the Building Permits trend remains positive as October data showed an increase of 4% m-o-m to an annualized rate of 1.65mil units.

Japan's 3Q of 2021 economic performance was well below expectations as the world's third-largest economy contracted by 3.0% annualized rate against the market forecast of a 0.8% decline, as global supply disruptions and fresh Covid-19 cases hit business and consumer spending. Key data from China this week saw the release of the October data points for retail sales and industrial production, which grew by 4.9% and 3.5% y-o-y respectively, as well as fixed asset investment data, which expanded by 6.1% for the first ten months of 2021.

Meanwhile, Thailand's 3Q GDP came in slightly ahead of expectations as the reported 0.3% contraction was smaller than the consensus estimate of a 0.8% y-o-y decline. The kingdom's economy for the quarterly period was mainly dragged by a 3.2% y-o-y contraction in private consumption. Across the causeway, Singapore's October non-oil domestic exports surged to the fastest pace in four years as growth accelerated to 17.9% y-o-y.

Locally, Malaysia's 3Q GDP came in well below expectations as the economy contracted by 4.5% y-o-y, mainly dragged by a 20.6% dive in construction-related activities while the services sector too was weak, contracting by 4.9% y-o-y, as economic closure

due to Covid-19 impacted domestic demand. Technically, Malaysia is back into recession, as on a q-o-q basis, the economy contracted for the second consecutive quarter with a 3.6% decline, larger than the preceding quarter's 1.9% q-o-q fall. In other news, the Malaysian Automotive Association reported October Total Industry Volume (TIV) at 63,489 units, up 43.4% m-o-m and 10.0% y-o-y. For the first 10 months of 2021, TIV is now at 382,379 units, down 4.8% y-o-y.

Corporate

WZ Satu is exploring the potential of acquiring Citaglobal Engineering Services Sdn Bhd (CESSB) for RM140mil via the issuance of RM80mil new WZ Satu shares and RM60mil new WZ Satu Redeemable Convertible Preference Shares (RCPS), to be issued at RM0.19 each.

In contract news, Yinson has been awarded two Letters of Intent (LOI) by Petrobas for the provision of floating production storage and offloading facility and operation and maintenance services during the charter phase with an aggregate value of US\$5.2bil for a period of 22.5 years from the date of the final acceptance. Kimlun Corporation too was in the news this week as it won a RM780mil construction and maintenance contract for the Sarawak-Sabah Link Road project (the Lawas-Long Lopeng junction).

In quarterly results, Supermax Corporation's 1Q FY2022 performance was again impacted by the declining Average Selling Price (ASP) of gloves as revenue and net earnings fell by 22.4% and 33.4% q-o-q, while compared to a year ago, although 1Q FY2022 revenue improved by 7.6% y-o-y to RM1.46bil, net earnings fell by 19.1% y-o-y to RM638.5mil. Despite the drop in ASPs, Supermax's EBITDA margin remains healthy at 63.9% in the 1Q of FY2022 against 65.6% in the preceding quarter and a high of 77.6% a year ago. Meanwhile, Dato' Seri Stanley Thai will assume the position of Executive Chairman of the company with effect from December 8, 2021.

Other corporate news was on KNM Group as the company informed Bursa Malaysia that a non-payment event has occurred on the bonds issued by KNM in Thailand amounting to THB2.78bil or RM 352.6mil. These bonds are guaranteed by a trust fund managed by the Asian Development Bank. The bonds had matured on 18 November and KNM has up to 14 days, being 2 December 2021, to pay the principal sum, and up to 21 days after the maturity date, being 9 December 2021, to make the coupon payments, failing which, an event of default shall be deemed to have occurred.

Equity

World equity markets closed mostly mixed to firmer this week. Markets that rose gained between 0.3% and 2.2% while markets that fell declined by between 0.1% and 0.8%. Locally, the benchmark index closed marginally firmer after several weeks of losses on the back of light bargain hunting activities. At the close of Thursday's trading session, the KLCI gained 4.94 pts or 0.3% higher at 1,523.79 pts. For the week ended November 17, foreigners maintained their net buying interest in the local bourse with an inflow of RM359.1mil, followed by a net inflow of RM211.1mil among retail investors. This left the local institutions as the largest net sellers with an outflow amounting to RM570.2mil.

Eye on Week Ahead

Later today, the European Central Bank's President, Ms. Christian Lagarde is scheduled to speak at the 31st Frankfurt European Banking Congress and the market will likely be paying attention to her narrative on current economic and financial market conditions. Next week, on Monday, November 22, the US October Existing Home Sales data is due with the market looking at a 6.2mil annualized rate. On Tuesday, November 23, the IHS Markit Flash November Eurozone Composite Purchasing Managers' Index (PMI) and the Manufacturing PMI will be released.

Next week Wednesday, November 24 is a heavy day for markets as the market's attention will first switch to the Reserve Bank of New Zealand as there is a possibility that RBNZ may hike the interest rate for the second time in a row, having raised rates by 25bps last month to 0.5%. On the same day, the US October Durable Goods Order data, the headline, and the core Personal Consumption Expenditure (PCE) economic data are due as well. This will give investors a greater grip on the rate of inflation in the US as it is the key barometer watched by the Fed for any rate decisions. Not to be missed, the US October New Home Sales and the University of Michigan Final November Consumer Sentiment print will be out as well. In addition, markets will also be on the lookout for the minutes of the Federal Open Market Committee (FOMC) latest meeting, just ahead of the Thanksgiving weekend.

Locally, on Monday, November 22, Bank Negara will release Malaysia's International Reserves position as at November 15.







BursaStation Professional is a state-of-the-art Stock Market Tracker / Share Market Tracker cum Charting Software (Charting Tool) that places in your hands the power to make better investment decisions.

BursaStation is designed with you, the user, in mind, as a user-friendly yet full of powerful features that will appeal to investors/traders who need instant access to fundamental, technical, and trading data, via the Internet, anywhere, anytime.







Ticker



Intraday Charts



Portfolio Management



World Indices



Bursa news



Financial; Results



Stock Alerts



Dynamic Data Exchange



Devanesan Evanson Chief Executive Officer, Minority Shareholders Watch Group

When things come to a head – the Serba Dinamik saga

On 8 November 2021, Serba Dinamik Holdings Berhad announced that it had taken legal action against the frontline regulator of capital market Bursa Malaysia Securities Berhad (Bursa Securities). This action is unprecedented based on the facts of the case. One of the factors on which the legal action pivots, is the contents of the 'Factual Finding Update' of the Special Independent Review (SIR) conducted by Ernst & Young (EY) Consulting Sdn Bhd (who incidentally is also being sued by Serba Dinamik).

On 22 October 2021, Bursa Securities suspended the trading of securities (including all structured warrants) of Serba Dinamik and issued a directive to the Company to disclose the contents of the 'Factual Finding Update' by 26 October 2021. The non-compliance to the directive would result in the continued trading suspension of Serba Dinamik's securities on the next market day (27 October 2021) after the directive deadline. In a media release, Bursa Securities noted that the findings from the 'Factual Findings Update' as at 30 September 2021 on the SIR have been communicated to 3 out of 4 Serba Dinamik's independent non-executive directors, on 21 October 2021. It was also reported that the presentation by EY Consulting was also attended by representatives from Bursa Securities.

Bursa Securities was of the view that the contents of the 'Factual Finding Update' are material enough to be disseminated to the public to ensure the orderly and fair trading of Serba Dinamik's securities. However, Serba Dinamik disagreed. Consequently, Serba Dinamik did not disclose the findings of the 'Factual Finding Update'. The Company gave its reasons why it was unable to disclose the contents. There is thus a difference of opinion between Serba Dinamik and Bursa Securities. Bursa Securities then continued to maintain the suspension on the trading of Serba Dinamik's securities due to this non-disclosure. MSWG is not aware of the contents of the 'Factual Finding Update' and as such is unable to opine on the materiality of the

On 12 November, 2021, the SC, as the statutory regulator of the capital market, has assured the investing public that it has made progress on its investigation into Serba Dinamik and additional resources have been added to the team to ensure the investigation is completed in a timely manner. As Serba Dinamik has taken legal action against Bursa Malaysia (and EY Consulting), the issue is now in the realm of the courts and MSWG awaits the timely resolution of the case in the interest of minority shareholders.

Concocting a winning formula: Convergence of Shariah and ESG investing

Environmental, Social, Governance (ESG) and Shariah-compliant investing are often viewed as distinctly separate investment approaches. This is despite both sharing similar principles: the promotion of stewardship, social responsibility and value creation.

In fact, adopting an ESG screening process with a Shariah overlay can offer attractive sustainable returns over time. After all, Shariah investing seeks to promote responsible behaviour by being good stewards of the society and environment. In a nutshell, Shariah investing focuses on:

- i. the prohibition of interest-bearing instruments, security lending and short selling;
- the use of negative screening to exclude high leverage companies, prohibited goods or services defined by rules of Shariah such as (industries involved in tobacco, alcohol, weapons and non-halal products).

Similarly, ESG investing seeks to promote responsible behaviour by integrating responsible investing elements to achieve sustainable outcomes. The ESG approach focuses on more intricate issues to mitigate risks, hence enhancing long-term returns. In so doing, a screen might be used to exclude the highest emitters of greenhouse gases from a portfolio (negative screening) or to target only the lowest emitters (positive screening). "Shariah and ESG both promote ethical considerations and social responsibility due to the selection criteria for their underlying investments," justified RHB Investment Bank's regional head of research Alexander Chia in a recent market strategy note. "For example, Shariah principles call for justice, empowerment for all stakeholders, ethical practices and social responsibilities – the same philosophies at the centre of ESG investing." As such, investors who are concerned about ESG factors in their investments can consider Shariah funds as an alternative considering such funds can also be classified as ESG-based investments. "Inversely, enforcing ESG values within the practices of Shariah investments will motivate investors to not only deliberate on the Shariah principles, but also question the purposes and impacts of the business on society and the environment," opined Chia.

Whencomparing both investing methodologies, ESG investing tends to be a broad approach where there are no widely accepted guidelines while Shariah investing is clearly defined and regulated with clear guidelines based on acknowledged Shariah principles. "This is due to the relative maturity of Islamic finance development as compared to the more recent emergence of ESG integration in investing," Chia pointed out. Zooming into the future, RHB Research foresees that Shariah investing will not merely consider compliance alone but will go beyond - taking into account social and environmental impacts in order to contribute to the community as a whole. "It should no longer be viewed from an Islamic legal perspective alone as Shariah makes no distinction between legal imperatives and moral obligations," envisages Chia. "A good starting point is Bursa Malaysia's recently launched FTSE4Good Bursa Malaysia Shariah Index which will meet the investment community's sustainable and Shariahcompliant investment needs."

Bright prospects

Globally, demand to invest in funds which focus on ESG factors accelerated in 2020, driving assets under management up 29% in 4Q 2020 to nearly US\$1.7 trillion, according to industry tracker Morningstar. Inflows into sustainable funds also hit a record high during the same period, up 88% to US\$152.3 billion with Europe-domiciled funds accounting for almost 80% of the total inflows. According to Eastspring Al-Wara Malaysia's head of investments Tan Ming Han, there are currently

a total 22 ESG funds with 12 Islamic funds focused on ESG. As of end-December 2020, Islamic ESG funds make up about RM2.1 billion or 1% of the total Shariah assets under management of RM216.8 billion in Malaysia. "Going forward, the demand for Islamic ESG funds is expected to increase from both retail and institutional investors," projected Tan. "Institutional investors such as the Employee Provident Fund (EPF) have announced their commitment towards ESG best practices. The pension fund became a United Nations Principles for Responsible Investment (UN PRI) signatory in 2019." In fact, EPF is expected to announce a sector-specific sustainability policy framework by end-2021 as part of its guidance for future investments that will comply with ESG practices. Its chief investment officer Rohaya Mohammad Yusof said a lot of investors are now looking at integrating ESG into their investment making decisions, and that ESG practices as well as sustainability have become extremely important in mitigating risk and value enhancement. "We have identified three important sectors in Malaysia and come up with sectoral policies as well as issue policies, and one of the key issues is climate change," she told a recent panel session on "How Malaysia has Developed an Equity Market that Emphasises Sustainability" at the virtually-staged Sustainable Finance Week held in conjunction with Malaysia's participation at the Expo 2020 Dubai.

Malaysia's first ESG index also known as FTSE4Good Bursa Malaysia index has outperformed both the FBM EMAS index and FBM KLCI index but came in second to the FBM EMAS Shariah index, suggesting that the combination of both ESG screening side-by-side and a Shariah overlay can offer attractive sustainable returns over time.

Formulating the right combo

In 1996, the Malaysian Government established a Shariah Advisory Council (SAC) as part of its overall initiative to develop an Islamic banking and finance industry in the country. The primary task of the council is to advise the Securities Commission (SC) on all matters related to the development of the Islamic capital market as well as to function as a reference body for Shariah-related issues. Given the growing importance of Islamic and ESG policy, Eastspring's Tan expects further cooperation and education between regulators and investment professionals which will lead to policies and initiatives such as promoting transparency and disclosure from investors, fund managers and companies on integrating ESG issues. "Fiscal incentives to improve the practice plus adoption of sustainable standards for corporations and integrating Islamic principles into ESG policies would facilitate greater adoption," he reckoned. "Both Shariah and ESG investing are becoming popular. Both Muslim and non-Muslim investors are placing increasing emphasis on the impact of climate change on their portfolios and allocating their portfolios accordingly."

As such, potential investors should consider the fact that Islamic principles combined with ESG investing offers competitive risk-adjusted returns across multiple time periods. This supports the belief that it is possible to do well while doing good.



Extraordinary moments happen on ordinary days. Let's set the stage for the extraordinary to happen every day.



XTRA

XTRA FURNITURE SDN BHD
The Gardens Mall, Mid Valley City
Lot S-201A & B (2nd flr centre escalator)
Lingkaran Syed Putra, 59200 Kuala Lumpur
Facebook @XTRAfurniture
Instagram @xtrafurnituremsia
www.malaysia.bulthaup.com



SHARIAH HOT STOCKS

Price & Volume Distribution Charts (as at Yesterday)



Definition

Shariah compliant stocks with Technical Analysis showing the closing price Yesterday is higher than previous closing price and 5-days Moving Average Price with Volume Spike



Volume Distribution Chart is a statistical interpretation of the current sentiment on each stock in graphical format. The highest bar categorized as >150k is likely to be traded by institutions or super dealers, while the lowest bar categorized as <15k usually represents retail investors. "Buy Up" refers to more buyers snatching up the lots queued at selling price. "Sell Down" refers to sellers selling their shares to the buying queue







ShareInvestor WebPro > Screener > Market Screener (FA & TA) > select BURSA

ndamental Analysis Conditions tab >select (i) Revenue Technical Analysis Conditions tab select (ii) Moving Average Below Close (iii) select ADX Trend (iv) select Bullish ADX +DI/-DI (v) select Volume Spike (vi)

select RSI Overbought
Prices & Other Conditions tab > select (vii) Is Shariah Compliant

- > click Add Criteria

 B. Conditions (Criteria Filters)

 Revenue select (more than) type (1) for the past select (1) financial year(s)

 Moving Average Below Close select (MA) type (5) below close price for type (1) days

 ADX Trend ADX type (5) type (1) above type (20) for type (1) days

 Bullish ADX +DI/-DI ADX type (5) type (1): +DI above -DI

 Volume Spike Volume type (1) times greater than type (5) days average

 RSI Overbought RSI type (1) above (99) for (1) days

 Is Shariah Compliant select Vas

- Is Shariah Compliant select Yes

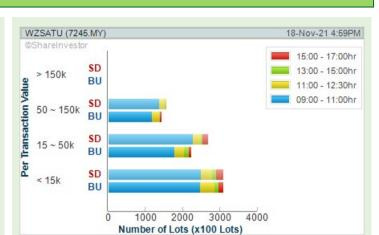
- > click Save Template > Create New Template type (Shariah Hot
- > click Screen Now (may take a few minutes) > Sort By: Select (Vol) Select (Desc)
- > Mouse over stock name > Charts > click Interactive Charts or

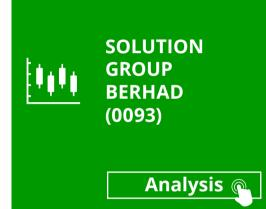


WZ **SATU BERHAD** (7245)

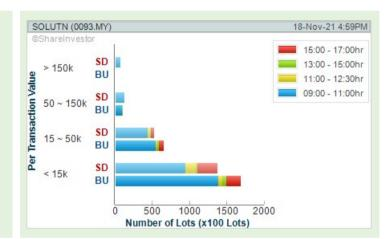
Analysis @







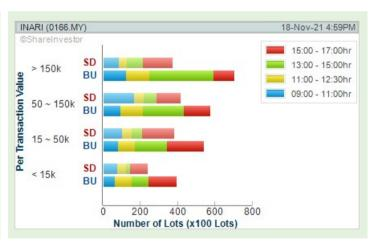






Analysis 🙉



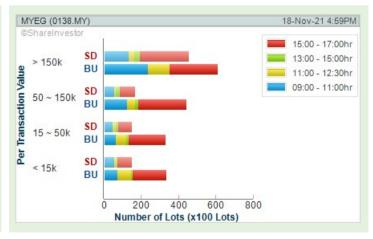





MY E.G. **SERVICES** (0138)

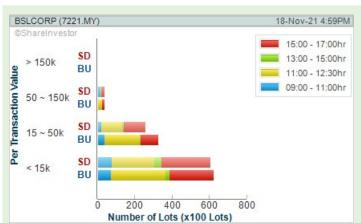
Analysis @











ShareInvestor is a technology based company with a focus on Internet media and we have operations in Malaysia, Singapore and Thailand. We are the market leader in providing a combination of market data, analysis and news on various platforms to traders and investors.

Our websites include <u>www.shareinvestor.com</u> and <u>www.bursastation.com</u>. More information about our products and services can be found at <u>www.shareinvestorholdings.com</u>

We are looking for Developers to join our team, in a challenging, yet fun and fulfilling environment. The successful applicants will leverage on the latest Internet technologies to help create financial applications and platforms for investors, listed companies and financial institutions. Fresh graduates are welcome to apply.

Interested candidates are encouraged to apply with full resume, present and expected salary and a recent photograph. Please send these to hr.my@shareinvestor.com for processing. ShareInvestor regrets that only shortlisted candidates shall be notified.

Ruby on Rails Developer

Application Developer (C++/STL)

PHP Developer

Responsibilities:

- Develop quality web-based software modules on schedule with a focus on Ruby and Ruby on Rails applications.
- Explore and utilize the latest web-based technologies.
- Document design specifications, logic concepts and module description.
- · Maintain and enhance existing web-based applications.

Requirements:

- Experience in web-based programming/scripting is essential. Candidate must be able to explain clearly technical aspects of his/her past experiences and projects.
- Passion for programming and desire to learn new languages like Go.
- Good Diploma/Degree in Computer Science/Computer Engineering.
- · Able to work well in a team and be able to follow documentation and coding standards.
- Knowledge in any of the following would be an added advantage
 - Ruby and Ruby on Rails Framework
 - Javascript and jQuery library
 - Go
 - Perl

Responsibilities:

- Deliver quality software modules on schedule.
- Document design specifications, conceptions, module description.
- · Maintain and enhance existing applications.

Requirements:

- Passion for programming and desire to learn.
- Good Diploma/Degree in Computer Science/Computer Engineering.
- Skills in C++ is essential.
- Experience with Visual Studio, networking stack and Golang would be an advantage.
- · Proactive, resourceful and self-motivated with strong analytical skills.
- Good interpersonal, written and communication skills.
- Able to work with little supervision.

Responsibilities:

- Develop web applications in PHP
- Work with Front-End Developers for integration with visuals.
- Perform R&D work based on new ideas and concepts for future requirements and enhancement.
- Use JSON and REST API's for integration
- Advise and consult on technical queries on web development.
- · Present ideas and concepts internally and be creative to propose and deliver solutions
- Provide support and maintenance for all related projects.
- Be actively involved in internal discussions, brainstorm-sessions, and other meetings.

Requirements:

- Bachelor's Degree/Diploma in Computer Science; Information Technology or equivalent.
- Minimum 3-5 years of experience working with at least one of the following PHP based frameworks: Symfony, WordPress
- Experience with AWS & Containerisation (Docker, GitLab, Podman) strongly preferred.
- Proven experience developing custom modules or framework extensions
- Very comfortable integrating with 3rd party APIs
- Strong skills in PHP, MySQL, BootStrap, HTML, CSS, Javascript/Jquery.
- Excellent communication skills to support healthy relationships with teammates and clients
- Good problem solving capabilities
- Able to showcase PHP projects which the candidate has implemented before.
- Familiar with secure coding practices

SHARIAH MOMENTUM UP STOCKS

Price & Volume Distribution Charts (as at Yesterday)

Technical Analysis

Definition

Shariah compliant stocks with Technical Analysis showing Bullish Momentum and Price Uptrend. The share price closed at the highest price yesterday. Both the highest and lowest price were higher than the previous day's highest and lowest price.

Chart Guide

Volume Distribution Chart is a statistical interpretation of the current sentiment on each stock in graphical format. The highest bar categorized as >150k is likely to be traded by institutions or super dealers, while the lowest bar categorized as <15k usually represents retail investors. "Buy Up" refers to more buyers snatching up the lots queued at selling price. "Sell Down" refers to sellers selling their shares to the buying queue.





ShareInvestor WebPro > Screener > Market Screener (FA & TA) > select BURSA >

- Numbers (ii) Select (ii) Sevenue

 Technical Analysis Conditions tab: select (ii) Stochastic Overbrought (iii) select
 Bullish ADX +DI/-DI (iv) select Average Volume (v) select RSI Overbought
 Prices & Other Conditions tab: select (vi) Last Done Price (vii) select Is Shariah

B. Conditions

- Revenue select (more than) type (1) for the past select (1) financial year(s)

 Stochastic Overbrought FatSO type (1), type (1) above type (99) for type (1) days

 Bullish ADX+DI/-DI ADX Type (1), type (1): +DI above -DI

 Average Volume type (1) days average volume greater than type (1000) lots

 RSI Overbought RSI type (1) above (99) for (1) days

 Last Done Price select (more than) type (0.3)

> click Save Template > Create New Template type (Shariah Momentum Up Stocks) > click Create

> click Save Template as > select Shariah Momentum Up Stocks >

click Save > click Screen Now (may take a few minutes)

Sort By: Select (Vol) Select (Desc)
Mouse over stock name > Charts > click Interactive Charts tab or

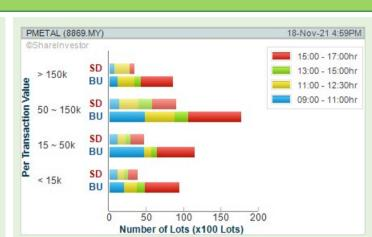
Volume Distribution



PRESS METAL ALUMINIUM HOLDINGS BERHAD (8869)





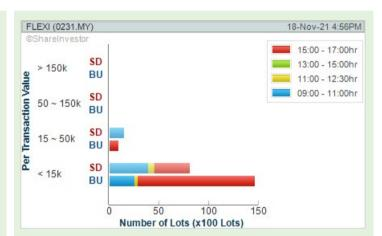




FLEXIDYNAMIC HOLDINGS BERHAD (0231)





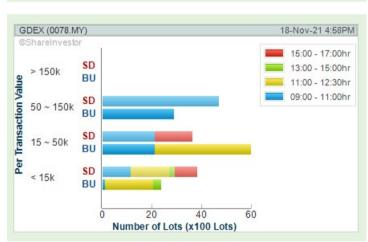




GDEX BERHAD (0078)

Analysis @



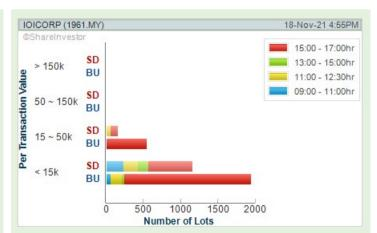




101 **CORPORATION BERHAD** (1961)

Analysis



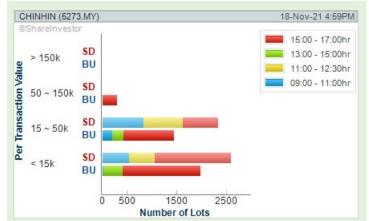




CHIN HIN GROUP BERHAD (5273)

Analysis





NON SHARIAH HOT STOCK

Price & Volume Distribution Charts

(Over 5 trading days as at Yesterday)



Definition

Non-Shariah compliant stocks with Technical Analysis showing the closing price Yesterday is higher than previous closing price and 5-days Moving Average Price with Volume Spike



Chart Guide

Volume Distribution Chart is a statistical interpretation of the current sentiment on each stock in graphical format. The highest bar categorized as >150k is likely to be traded by institutions or super dealers, while the lowest bar categorized as <15k usually represents retail investors. "Buy Up" refers to more buyers snatching up the lots queued at selling price. "Sell Down" refers to sellers selling their shares to the buying queue.



ShareInvestor WebPro > Screener > Market Screener (FA & TA) > select

- Fundamental Analysis Conditions tab >select (i) Revenue
- Technical Analysis Conditions tab select (ii) Moving Average Below Close (iii) select Volume Spike (iv) select RSI Overbought Price & Other Conditions tab > select (v) Is Shariah Compliant
- **B.Conditions**
- Revenue select (more than) type (1) for the past select (1) financial year(s)

 Moving Average Below Close select (MA) type (5) below close price for type (1) days

 Volume Spike Volume type (1) times greater than type (5) days average

 RSI Overbought - RSI type (1) above (99) for (1) days

 Is Shariah Compliant select No

- > click Save Template > Create New Template type (Non-Shariah Hot

- Stocks) > click Create

 > click Save Template as > select Non-Shariah Hot Stocks > click Save

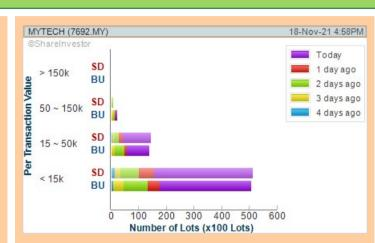
 > click Screen Now (may take a few minutes)

 > Sort By: Select (Vol) Select (Desc)

 Mouse over stock name > Charts > click Interactive Charts tab or Volume



YTECH (7692.MY) 31ms

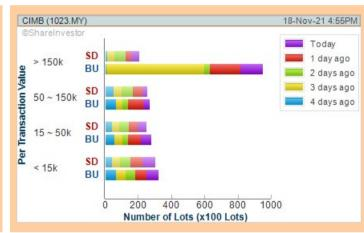




HOLDINGS BERHAD (1023)

Analysis @



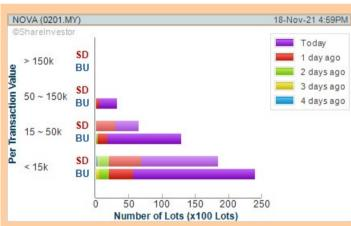




NOVA WELLNESS GROUP **BERHAD** (0201)

Analysis @



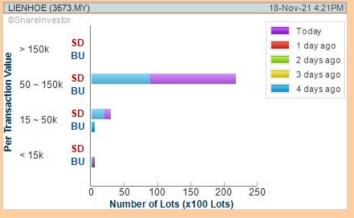




LIEN HOE CORPORATION **BERHAD** (3573)

Analysis @



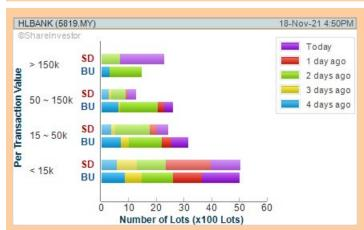




HONG LEONG BANK BERHAD (5819)

Analysis





UP TRENDING STOCKS

Price & Volume Distribution Charts (Over 5 trading days as at Yesterday)

Technical Analysis

Definition

Stocks with Technical Analysis showing Bullish Momentum and Price Uptrend.



Chart Guide

Volume Distribution Chart is a statistical interpretation of the current sentiment on each stock in graphical format. The highest bar categorized as >150k is likely to be traded by institutions or super dealers, while the lowest bar categorized as <15k usually represents retail investors. "Buy Up" refers to more buyers snatching up the lots queued at selling price. "Sell Down" refers to sellers selling their shares to the buying queue.



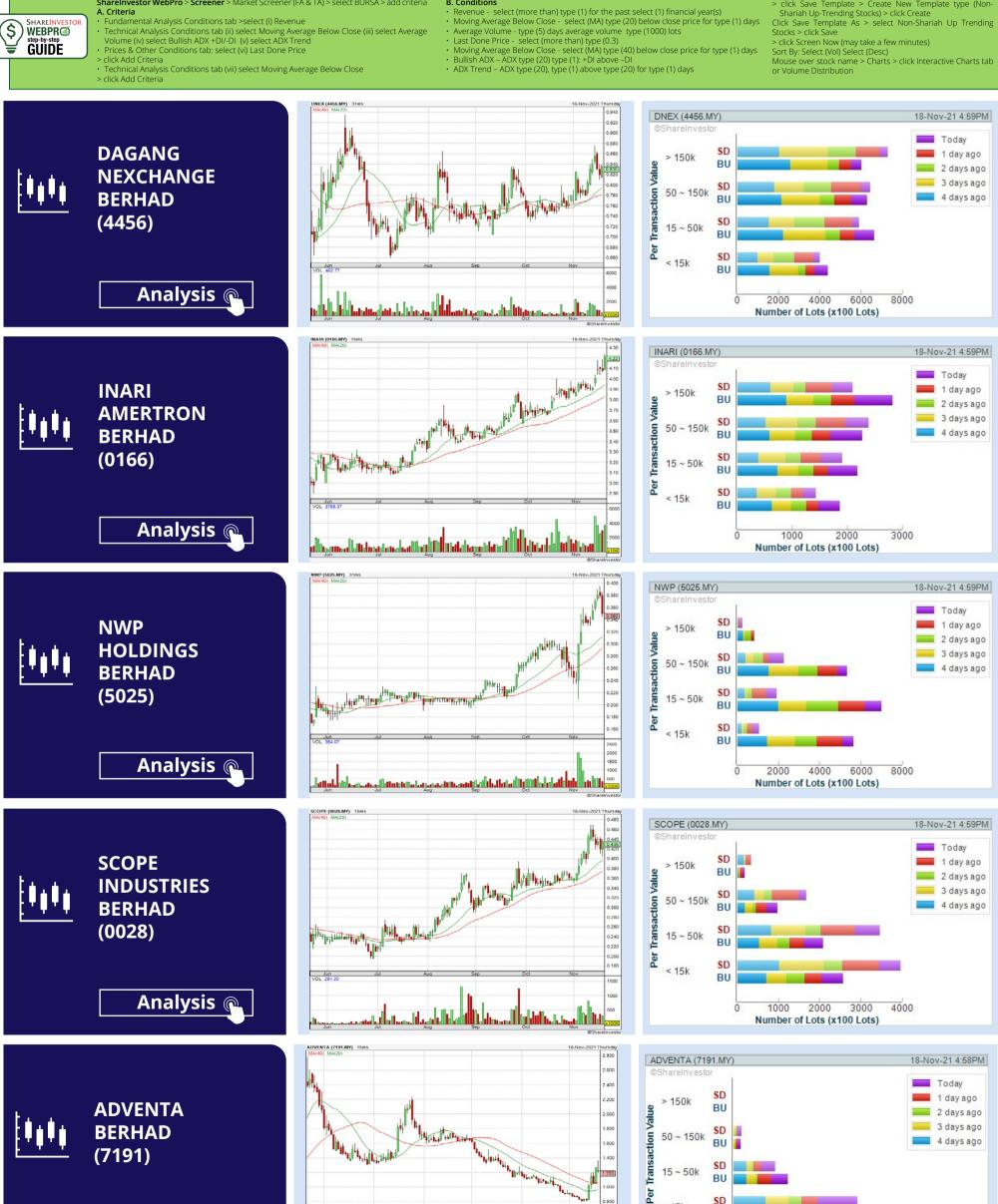
- Technical Analysis Conditions tab (ii) select Moving Average Below Close (iii) select Average Volume (iv) select Bullish ADX +DI/-DI (v) select ADX Trend Prices & Other Conditions tab: select (vi) Last Done Price

Analysis 🙉

- Technical Analysis Conditions tab (vii) select Moving Average Below Close

> click Save Template > Create New Template type (Non-Shariah Up-Trending Stocks) > click Create
Click Save Template As > select Non-Shariah Up Trending
Stocks > click Save





BU SD

BU

1000

Number of Lots (x100 Lots)

2000

3000

< 15k

GROWTH STOCKS

Price & Total Shareholder Return (as at Yesterday)

Fundamental Analysis

Definition

A growth company is any company whose business generates significant positive cash flows or earnings which increase at significantly faster rates than the overall economy. A growth company tends to have very profitable reinvestment opportunities for its own retained earnings.



Chart Guide

Total Shareholder Return (TSR) combines share price appreciation and dividends paid to show the total return to the shareholder expressed as a percentage.




ShareInvestor WebPro > Screener > Market Screener (FA & TA) > select BURSA

- Fundamental Analysis Conditions tab > select (i) Free Cash Flow, (ii) Revenue Growth, (iii) Gross Profit (Earnings) Margin, (iv) Quality of Earnings, (v) Total Shareholder Returns,
- Fundamental Analysis Conditions tab >select (vi) Total Shareholder Returns

- Free Cash Flow select (more than) type (1) for the past select (1) financial year(s) Revenue Growth select (more than) type (1) for the past select (1) financial year(s) Gross Profit (Earnings) Margin select (more than) type (30) % for the past select (1) financial

- > click Save Template > Create New Template type (Growth Companies) > click Create > click Save Template as > select Growth Companies > click













| Period | | d Dividend Capital Received Appreciation | | Total Shareholder Return | |
|--------------------------|------------|--|--------|--------------------------|----------|
| | 5 Days | - | +0.005 | 1 | +1.15 % |
| Short Term Return | 10 Days | - | +0.010 | | +2.33 % |
| | 20 Days | - | -0.015 | ı | -3.30 % |
| Medium Term Return | 3 Months | - | -0.050 | 1 | -10.20 % |
| | 6 Months | | 0.330 | - | 42.86 % |
| | 1 Year | 0.040 | -0.070 | 1 | -5.88 % |
| | 2 Years | 0.050 | +0.337 | | +376.73 |
| Long Term Return | 3 Years | 0.056 | +0.345 | | +422.11 |
| | 5 Years | 0.068 | +0.207 | | +118.03 |
| Annualised Return | Annualised | | | | +16.87 9 |



TOP GLOVE CORPORATION BERHAD (7113)





| Period | | Dividend Received | Capital Appreciation | Total Shareholder Return | |
|--------------------------|------------|----------------------|-------------------------|--------------------------|----------|
| | 5 Days | - | +0.100 | | +4.35 % |
| Short Term Return | 10 Days | - | -0.090 | l l | -3.61 % |
| | 20 Days | - | -0.460 | | -16.08 9 |
| Medium Term Return | 3 Months | 0.054 | -1.530 | - | -37.56 % |
| | 6 Months | 0.234 | 2.988 | - | -61.11 % |
| | 1 Year | 0.651 | -4.530 | _ | -55.97 % |
| | 2 Years | 0.876 | +0.884 | | +116.09 |
| Long Term Return | 3 Years | 0.961 | +0.489 | | +75.88 % |
| | 5 Years | 1.261 | +1.533 | | +322.26 |
| Annualised Return | Annualised | - | | - | +33.39 9 |



MENANG CORPORATION (M) BERHAD (1694)





| Period | | Dividend Received | Capital Appreciation | Total Shareholder Return | |
|--------------------------|------------|----------------------|-------------------------|--------------------------|---------|
| | 5 Days | | -0.010 | 1 | -1.61 % |
| Short Term Return | 10 Days | - | -0.015 | 1 | -2.40 % |
| | 20 Days | u u | -0.030 | | -4.60 % |
| Medium Term Return | 3 Months | - | +0.100 | | +19.61 |
| | 6 Months | | +0.130 | | +27.08 |
| | 1 Year | - | +0.025 | | +4.27 % |
| Long Term Return | 2 Years | | +0.290 | | +90.62 |
| | 3 Years | | +0.195 | | +46.99 |
| | 5 Years | - | +0.166 | | +37.39 |
| Annualised Return | Annualised | | | | +6.56 % |







DIVIDEND STOCKS

Price & Total Shareholder Return (as at Yesterday)

Fundamental Analysis

Definition

A dividend company is any company that pays out regular dividends. It is usually a well-established company with a track record of distributing earnings back to shareholders.

Chart Guide

Total Shareholder Return (TSR) combines share price appreciation and dividends paid to show the total return to the shareholder expressed as a percentage.







ShareInvestor WebPro > Screener > Market Screener (FA & TA) > select

- Fundamental Analysis Conditions tab > select (i) Dividend Yield, (ii) Dividend Payout, (iii) Total Debt To Equity, (iv) Total Shareholder Returns > click Add Criteria

- · Fundamental Analysis Conditions tab >select (v) Total Shareholder Returns
- Dividend Yield select (more than) type (5) % for the past select (1) financial year(s)
 Dividend Payout (Historical) select (more than) type (0.5) times for the past select (1)
- Total Debt To Equity select (less than) type (1) for the past select (1) financial year(s)
 Total Shareholder Return select (more than) type (5) % for the past select (3) financial
- year(s)
 Total Shareholder Return select (more than) type (5) % for the past select (5) financial
- > click Save Template > Create New Template type (Dividend Companies) > click Create > click Save Template as > select Dividend Companies >

- click Save > click Screen Now (may take a few minutes) > Sort By: Select (Dividend Yield) Select (Desc) > Mouse over stock name > Factsheet > looking for Total Shareholder Return











| Period | | Dividend Capital Received Appreciation | | Total Shareholder Return | |
|--------------------------|------------|---|--------|--------------------------|----------|
| | 5 Days | | +0.005 | | +1.16 % |
| Short Term Return | 10 Days | | +0.010 | | +2.33 % |
| | 20 Days | - | -0.015 | | -3.30 % |
| Medium Term Return | 3 Months | - | -0.050 | 1 | -10.20 9 |
| | 6 Months | - | -0.330 | - | -42.86 9 |
| Notur II | 1 Year | 0.040 | 0.070 | 1 | 6.88 % |
| Long Term Return | 2 Years | 0.050 | +0.337 | | +375.73 |
| | 3 Years | 0.056 | +0.345 | | +422.11 |
| | 5 Years | 0.068 | +0.207 | | +118.03 |
| Annualised Return | Annualised | | | 1 | +16.87 |



ZHULIAN CORPORATION BERHAD (5131)





| Period | | riod Dividend Capital Received Appreciation | | Total Shareholder Return | |
|--------------------------|------------|---|--------|--------------------------|----------|
| | 5 Days | | × | | (*) |
| Short Term Return | 10 Days | 0.030 | -0.050 | | -1.04 % |
| | 20 Days | 0.030 | -0.050 | | -1.04 % |
| Medium Term Return | 3 Months | 0.030 | +0.060 | | +4.97 % |
| | 6 Months | 0.060 | -0.010 | ı | +2.66 % |
| | 1 Year | 0.170 | +0.411 | | +39.82 9 |
| Long Term Return | 2 Years | 0.320 | +0.459 | | +55.21 % |
| | 3 Years | 0.420 | +0.638 | | +85.00 % |
| | 5 Years | 0.570 | +0.677 | | +104.53 |
| Annualised Return | Annualised | - | | _ | +15.30 9 |



TALIWORKS CORPORATION **BERHAD** (8524)





| Period | | Dividend Capital Received Appreciation | | Total Shareholder Return | |
|----------------------|------------|---|--------|--------------------------|---------|
| | 5 Days | - | +0.025 | | +3.03 % |
| Short Term Return | 10 Days | | +0.015 | | +1.80 9 |
| | 20 Days | - | +0.015 | | +1.80 * |
| Medium Term | 3 Months | 0.017 | +0.020 | - | +4.46 |
| | 6 Months | 0.033 | +0.010 | - | +5.12 |
| Return | 1 Year | 0.066 | +0.040 | _ | +13.09 |
| | 2 Years | 0.120 | -0.055 | _ | +0.07 |
| Long Term Return | 3 Years | 0.176 | -0.025 | | +17.26 |
| | 5 Years | 0.316 | -0.050 | | +29.56 |
| Annualised Return | Annualised | - | | _ | +5.32 |





| | 7.MY) | | | | |
|--------------------------|------------|----------------------|-------------------------|---------------------|----------|
| Period | | Dividend Received | Capital Appreciation | Total Shareholder R | eturn |
| | 5 Days | - | -0 030 | 1 | -1.58 % |
| Short Term Return | 10 Days | | | | |
| | 20 Days | - | -0.000 | | -1.50 % |
| Medium Term Return | 3 Months | - | -0.030 | | -1.58 % |
| | 6 Months | 0.075 | +0.060 | _ | +7.46 % |
| | 1 Year | 0.125 | +0.160 | | +16.67 9 |
| | 2 Years | 0.250 | +0.150 | | •23.26 9 |
| Long Term Return | 3 Years | 0.375 | +0.090 | | +26.12 3 |
| | 5 Years | 0.600 | -0.185 | | +20.19 9 |
| Annualised Return | Annualised | - | - | - | +3.75 % |

Long Companies



ShareInvestor WebPro > Screener > Predefined TA Screens > select market BURSA > Most Long Signals > click Scan Results or mouse over each company > Charts > click Interactive Charts for Price & Volume Distribution

Definition

Top 9 stocks with Technical Analysis plus Pattern Matching by 60 pre-defined indicators by the system showing a higher probability of bullish sentiment on the share price.



GTRONIC

Price updated at 18 Nov 2021 16:59

| Last: 1.900 | Change: -0.070 | Volume: 32,183 |
|--------------------|-------------------|-----------------------------|
| Last: 1.900 | Change (%): -3.55 | Range: 1.880 - 1.980 |

TA Scanner Results based on historical data up to 18 Nov 2021

| Condition | Signal | Explanation |
|---|---------|--|
| Bollinger Band: Bullish Short Term Volatility Breakout and Trending | Long | Close price above upper bollinger band(33,1). Volume above average volume(10). Average volume(10) is above 300,000. |
| Bollinger Band: High Above Upper Bollinger Band | Neutral | 1. High above upper bollinger band(20,2). 2. Average volume(5) is above 100,000. |
| DM: Bullish Directional Movement | Long | -DI(14) crossed below +DI(14) |
| Donchian Channels: High Above Upper Donchian Channels | Long | High crossed above the upper Donchian Channel(14,4) |
| MA: Bullish Price Crossover | Long | Close price crossed above MA(40) within the last 1 day. Previous day close price is below the MA(10) for the last 5 days |
| MA: Medium Term Bullish Moving Average Crossover | Long | MA(25) crossed above MA(50) within the last 1 day. |
| MA: Short Term Bullish Moving Average Crossover | Long | MA(10) crossed above MA(15) within the last 1 day. |
| MACD: Bullish MACD Crossover | Long | 1. MACD(12,26) diff line crossed above the MACD(12,26) signal line. 2. MACD Histogram(12,26) is above 0. |
| Parabolic SAR: Bearish Parabolic SAR Reversal | Neutral | Parabolic SAR 1 day ago above close price 1 day ago for the last 5 days. Parabolic SAR below close price |
| Price: New 52 Week High | Long | 1. Stock reach a new 52 week high. 2. Average volume(30) is above 50000. |
| Williams %R: Bearish Williams %R | Short | 1. Williams %R(26) between 0 and -20. 2. Average volume(5) is above 100,000. |



SALCON BHD (8567.MY)

SALCON

Price updated at 18 Nov 2021 16:38

| Last: 0.215 | Change: - | Volume: 7,384 |
|--------------------|---------------|-----------------------------|
| Last: U.213 | Change (%): - | Range: 0.210 - 0.220 |

TA Scanner Results based on historical data up to 18 Nov 2021

| Condition | Signal | Explanation |
|---|---------|--|
| Bollinger Band: High Above Upper Bollinger Band | Neutral | High above upper bollinger band(20,2). Average volume(5) is above 100,000. |
| DM: Bullish Directional Movement | Long | -DI(14) crossed below +DI(14) |
| Donchian Channels: High Above Upper Donchian Channels | Long | High crossed above the upper Donchian Channel(14,4) |
| MA: Bullish Price Crossover | Long | "1. Close price crossed above MA(40) within the last 1 day. 2. Previous day close price is below the MA(10) for the last 5 days" |
| Parabolic SAR: Bearish Parabolic SAR Reversal | Neutral | "1. Parabolic SAR 1 day ago above close price 1 day ago for the last 5 days. 2. Parabolic SAR below close price" |
| RSI: Short Term RSI 50 Bullish Crossover | Long | "1. RSI(20) crossed above 50 within the last 1 day and RSI(20) 1 day ago below 50 for the last 5 days. 2. Volume above average volume(125). 3. Average volume(5) is above 100,000." |
| Volume: Volume Spike | Long | "1. Volume is more than 500% above average volume(10). 2. Volume above 200000. 3. Close price above 0.10" |



FLEXIDYNAMIC HOLDINGS BERHAD (0231.MY)

FLEXI

Price updated at 18 Nov 2021 16:58

| Last: 0.355 | Change: +0.035 | Volume: 27,170 |
|--------------------|--------------------|-----------------------------|
| Last: 0.333 | Change (%): +10.94 | Range: 0.320 - 0.355 |
| | | |

TA Scanner Results based on historical data up to 18 Nov 2021

| Condition | Signal | Explanation | | |
|---|--------|---|--|--|
| Bollinger Band: Bullish Long Term Volatility Breakout and Trending | Long | Close price above upper bollinger band(33,1). Volume above average volume(50). Average volume(50) is above 300,000. | | |
| Bollinger Band: Bullish Short Term Volatility Breakout and Trending | Long | Close price above upper bollinger band(33,1). Volume above average volume(10). Average volume(10) is above 300,000. | | |
| Candlestick: Bullish Engulfing | Long | Bullish: Engulfing | | |
| Williams %R: Bearish Williams %R | Short | 1. Williams %R(26) between 0 and -20. 2. Average volume(5) is above 100,000. | | |



YINSON HOLDINGS BHD (7293.MY)

YINSON

Price updated at 18 Nov 2021 16:59

| 6 000 | Change: -0.100 | Volume: 47,321 |
|--------------------|-------------------|-----------------------------|
| Last: 6.000 | Change (%): -1.64 | Range: 5.930 - 6.240 |

TA Scanner Results based on historical data up to 18 Nov 2021

| Condition | Signal | Explanation |
|---|---------|--|
| Bollinger Band: Bullish Long Term Volatility Breakout and Trending | Long | Close price above upper bollinger band(33,1). Volume above average volume(50). Average volume(50) is above 300,000. |
| Bollinger Band: Bullish Short Term Volatility Breakout and Trending | Long | Close price above upper bollinger band(33,1). Volume above average volume(10). Average volume(10) is above 300,000. |
| Bollinger Band: High Above Upper Bollinger Band | Neutral | High above upper bollinger band(20,2). Average volume(5) is above 100,000. |
| Volume: 5 Days large value Buy Up trade | Long | 1. 150K value Buy Up greater than Sell Down by 20% for 5 days. 2. 50K-100K value Buy Up greater than Sell Down by 20% for 5 days. 3. Average volume(10) is above 1000000. |



CJ CENTURY LOGISTICS HOLDINGS BERHAD (7117.MY)

CJCEN

Price updated at 18 Nov 2021 16:58

| 0.635 | Change: -0.005 | Volume: 14,675 |
|--------------------|-------------------|-----------------------------|
| Last: 0.635 | Change (%): -0.78 | Range: 0.625 - 0.650 |

TA Scanner Results based on historical data up to 18 Nov 2021

| Condition | Signal | Explanation |
|---|--------|---|
| Bollinger Band: Bullish Long Term Volatility Breakout and Trending | Long | Close price above upper bollinger band(33,1). Volume above average volume(50). Average volume(50) is above 300,000. |
| Bollinger Band: Bullish Short Term Volatility Breakout and Trending | Long | Close price above upper bollinger band(33,1). Volume above average volume(10). Average volume(10) is above 300,000. |
| Donchian Channels: High Above Upper Donchian Channels | Long | High crossed above the upper Donchian Channel(14,4) |
| Price: New 52 Week High | Long | 1. Stock reach a new 52 week high. 2. Average volume(30) is above 50000. |
| Williams %R: Bearish Williams %R | Short | 1. Williams %R(26) between 0 and -20. 2. Average volume(5) is above 100,000. |



DATASONIC GROUP BERHAD (5216.MY)

DSONIC

Price updated at 18 Nov 2021 16:59

| 0 405 | Change: - | Volume: 78,520 |
|--------------------|---------------|-----------------------------|
| Last: 0.485 | Change (%): - | Range: 0.475 - 0.490 |

TA Scanner Results based on historical data up to 18 Nov 2021

| Condition | Signal | Explanation |
|---|---------|---|
| Bollinger Band: Bullish Long Term Volatility Breakout and Trending | Long | Close price above upper bollinger band(33,1). Volume above average volume(50). Average volume(50) is above 300,000. |
| Bollinger Band: Bullish Short Term Volatility Breakout and Trending | Long | Close price above upper bollinger band(33,1). Volume above average volume(10). Average volume(10) is above 300,000. |
| Bollinger Band: High Above Upper Bollinger Band | Neutral | High above upper bollinger band(20,2). Average volume(5) is above 100,000. |
| Donchian Channels: High Above Upper Donchian Channels | Long | High crossed above the upper Donchian Channel(14,4) |
| MA: Medium Term Bearish Moving Average Crossover | Short | MA(25) crossed below MA(50) within the last 1 day. |
| MA: Short Term Bullish Moving Average Crossover | Long | MA(10) crossed above MA(15) within the last 1 day. |
| RSI: Short Term RSI 50 Bullish Crossover | Long | RSI(20) crossed above 50 within the last 1 day and RSI(20) 1 day ago below 50 for the last 5 days. 2. Volume above average volume(125). Average volume(5) is above 100,000. |

Disclaimer: The information on this page is provided as a service to readers. It does not constitute financial advice and/or any investment recommendations. Past performance is not indicative of future results. We assume no liability for damages resulting from or arising out of the use of such information. It would be best if you did your own research to make your personal investment decisions wisely or consult a licenced investment advisor.



CAREPLUS GROUP BERHAD (0163.MY)

CAREPLS

| | 1 020 | Change: -0.080 | Volume: 298,441 |
|------|-----------------|-------------------|-----------------------------|
| Last | :: 1.020 | Change (%): -7.27 | Range: 1.020 - 1.140 |

| Condition | Signal | Explanation |
|---|---------|--|
| Chaikin Volatility: Increasing Chaikin Volatility | Neutral | Chaikin Volatility(10,10) has been increasing for 5 days |
| MA: Short Term Bullish Moving Average Crossover | Long | MA(10) crossed above MA(15) within the last 1 day. |
| RSI: Short Term RSI 50 Bullish Crossover | Long | RSI(20) crossed above 50 within the last 1 day and RSI(20) 1 day ago below 50 for the last 5 days. 2. Volume above average volume(125). Average volume(5) is above 100,000. |
| Volume: 10 Days large value Buy Up trade | Long | 1. 150K value Buy Up greater than Sell Down by 20% for 10 days. 2. 50K-100K value Buy Up greater than Sell Down by 20% for 10 days. 3. Average volume(10) is above 1000000 |
| Volume: 5 Days large value Buy Up trade | Long | 1. 150K value Buy Up greater than Sell Down by 20% for 5 days. 2. 50K-100K value Buy Up greater than Sell Down by 20% for 5 days. 3. Average volume(10) is above 1000000 |
| Williams %R: Bearish Williams %R | Short | "1. Williams %R(26) between 0 and -20. 2. Average volume(5) is above 100,000." |



CTOS DIGITAL BERHAD (5301.MY)

CTOS

Price updated at 18 Nov 2021 16:59

| Last: 1.970 | Change: +0.060 | Volume: 191,456 | |
|--------------------|-------------------|-----------------------------|--|
| Last: 1.9/0 | Change (%): +3.14 | Range: 1.910 - 1.970 | |

TA Scanner Results based on historical data up to 18 Nov 2021

| Condition | Signal | Explanation |
|---|--------|---|
| DM: Bullish Directional Movement | Long | -DI(14) crossed below +DI(14) |
| MA: Short Term Bullish Moving Average Crossover | Long | MA(10) crossed above MA(15) within the last 1 day. |
| Volume: 10 Days large value Buy Up trade | Long | 1. 150K value Buy Up greater than Sell Down by 20% for 10 days. 2. 50K-100K value Buy Up greater than Sell Down by 20% for 10 days. 3. Average volume(10) is above 1000000 |
| Williams %R: Bullish Williams %R | Long | 1. Williams %R(26) between -80 and -100. 2. Average volume(5) is above 100,000. |



UNITED MALACCA BHD (2593.MY)

UMCCA

Price updated at 18 Nov 2021 16:18

| E 1EO | Change: -0.100 | Volume: 65 |
|--------------------|-------------------|-----------------------------|
| Last: 5.150 | Change (%): -1.90 | Range: 5.150 - 5.150 |
| T. C. D. I. I. | | 2021 |

TA Scanner Results based on historical data up to 18 Nov 2021

| Condition | Signal | Explanation | | | |
|---|--------|--|--|--|--|
| DM: Bullish Directional Movement | Long | -DI(14) crossed below +DI(14) | | | |
| MA: Short Term Bullish Moving Average Crossover | Long | MA(10) crossed above MA(15) within the last 1 day. | | | |
| MACD: Bullish MACD Crossover | Long | 1. MACD(12,26) diff line crossed above the MACD(12,26) signal line. 2. MACD Histogram(12,26) is above 0. | | | |



HOLDINGS BERHAD (0081.MY)

MEGASUN

Price updated at 18 Nov 2021 16:59

| 0 125 | Change: -0.005 | Volume: 82,922 | |
|--------------------|-------------------|-----------------------------|--|
| Last: 0.125 | Change (%): -3.85 | Range: 0.120 - 0.135 | |
| T. 6 B | | N2024 | |

TA Scanner Results based on historical data up to 18 Nov 2021

| Condition | Signal | Explanation |
|---|---------|--|
| Bollinger Band: Bullish Long Term Volatility Breakout and Trending | Long | 1. Close price above upper bollinger band(33,1). 2. Volume above average volume(50). 3. Average volume(50) is above 300,000. |
| Bollinger Band: Bullish Short Term Volatility Breakout and Trending | Long | Close price above upper bollinger band(33,1). Volume above average volume(10). Average volume(10) is above 300,000. |
| Bollinger Band: High Above Upper Bollinger Band | Neutral | High above upper bollinger band(20,2). Average volume(5) is above 100,000. |
| Donchian Channels: High Above Upper Donchian Channels | Long | High crossed above the upper Donchian Channel(14,4) |

Insider Activity

Definition

Insider Activity shows the trades made by substantial shareholders or directors of the company. Purchases by the directors and company share buyback may indicate the share price is undervalued and brings confidence to the price trend of the share price.



ShareInvestor WebPro > Fundamental > Insider Trades > click Search tab > Select Bursa > **click Stock name** > scroll up and leave at <Select Counter> Type Date Range for Announcement Date > click Search

| Notice Period is 07 No | vember - 13 | November 2021 | | | |
|--|--------------|---|--------------------|-------------------|-----------------|
| Notice Period is 07 No | Veniber - 13 | November 2021 | Bought | No. of Shar | res After |
| Effective Change Date | Stock Name | Buyer/ Seller Name [Classification] | / (Sold) ['000] | Trade [| [000] |
| 09 Nov 2021 10 Nov 2021 | 24 | MD TEO WAFE LIGHT (FELL) | Total | Total | % Held |
| 08 Nov 2021 - 10 Nov 2021 03 Nov 2021 - 05 Nov 2021 | 3A 3A | MR TEO KWEE HOCK [SSH] MR TEO KWEE HOCK [SSH] | -479 -60 | 47,715 48,194 | 9.733 9.833 |
| 09 Nov 2021 - 09 Nov 2021 | AEON | EMPLOYEES PROVIDENT FUND BOARD [SSH] | 44 | 154,916 | 11.034 |
| 09 Nov 2021 - 09 Nov 2021 | AIRPORT | EMPLOYEES PROVIDENT FUND BOARD [SSH] | -445 | 256,025 | 15.431 |
| 08 Nov 2021 - 08 Nov 2021 | AIRPORT | EMPLOYEES PROVIDENT FUND BOARD [SSH] | -360 | 256,470 | 15.458 |
| 05 Nov 2021 - 05 Nov 2021 | ALSREIT | WAQAF AN-NUR CORPORATION BERHAD [SSH] | -0.3 | 57,996 | |
| 05 Nov 2021 - 05 Nov 2021 | AMBANK | EMPLOYEES PROVIDENT FUND BOARD [SSH] | -452 | 306,823 | 9.261 |
| 03 Nov 2021 - 03 Nov 2021 02 Nov 2021 - 02 Nov 2021 | AMBANK | EMPLOYEES PROVIDENT FUND BOARD [SSH] EMPLOYEES PROVIDENT FUND BOARD [SSH] | -111 | 307,275 | 9.275 |
| 10 Nov 2021 - 10 Nov 2021 | AMEDIA | MR TAN CHIA HONG @ GAN CHIA HONG [DIR/CEO] | 563 | 38,954 | 12.513 |
| 10 Nov 2021 - 10 Nov 2021 | AMEDIA | DATUK CHIW TIANG CHAI [DIR/CEO] | 563 | 38,954 | 12.513 |
| 10 Nov 2021 - 10 Nov 2021 | AMEDIA | MR CHEN JUI-LIANG [DIR/CEO] | 563 | 38,954 | 12.513 |
| 10 Nov 2021 - 10 Nov 2021 | AMEDIA | GRAND PORTFOLIO SDN BHD [SSH] | 563 | 38,954 | 12.513 |
| 10 Nov 2021 - 10 Nov 2021 | AMEDIA | GRAND PORTFOLIO SDN BHD [SSH] | 1,000 | 38,391 | 12.332 |
| 09 Nov 2021 - 09 Nov 2021 | AMEDIA | DATUK CHIW TIANG CHAI [DIR/CEO] | 1,000 | 38,391 | 12.332 |
| 09 Nov 2021 - 09 Nov 2021 | AMEDIA | MR CHEN JUI-LIANG [DIR/CEO] | 1,000 | 38,391 | 12.332 |
| 09 Nov 2021 - 09 Nov 2021 | AMEDIA | MR TAN CHIA HONG @ GAN CHIA HONG [DIR/CEO] | 1,000 | 38,391 | 12.332 |
| 08 Nov 2021 - 08 Nov 2021 08 Nov 2021 - 08 Nov 2021 | AMTEL-WA | DATO' KOID HUN KIAN [SSH] DATO' KOID HUN KIAN [DIR/CEO] | -9,788 -9,788 | 2,520 | 5.166 5.166 |
| 08 Nov 2021 - 08 Nov 2021 | AMTEL-WA | SIMFONI KILAT SDN BHD [SSH] | -2,995 | _, | 5.700 |
| 10 Nov 2021 - 10 Nov 2021 | ANCOM | CHAN THYE SENG [DIR/CEO] | -3,850 | 23,449 | 9.487 |
| 10 Nov 2021 - 10 Nov 2021 | ANCOM | PACIFIC & ORIENT BERHAD [SSH] | -3,850 | 23,449 | 9.488 |
| 10 Nov 2021 - 10 Nov 2021 | ANCOM | CHAN THYE SENG [SSH] | -3,850 | 23,449 | 9.487 |
| 09 Nov 2021 - 10 Nov 2021 | ANCOM | DATO' SIEW KA WEI [SSH] | 50 | 51,485 | 20.832 |
| 09 Nov 2021 - 10 Nov 2021 | ANCOM | DATO SIEW KA WEI [DIR/CEO] | 50 | 51,485 | 20.832 |
| 09 Nov 2021 - 10 Nov 2021 | ANCOM | DATO SIEW KA WEI [DIR/CEO] | 15 | 15,102 | 25.257 |
| 05 Nov 2021 - 05 Nov 2021 | ANCOM | CHAN THYE SENG [DIR/CEO] | -1,400 | 27,299 | 11.045 |
| 05 Nov 2021 - 05 Nov 2021 05 Nov 2021 - 05 Nov 2021 | ANCOM | PACIFIC & ORIENT BERHAD [SSH] CHAN THYE SENG [SSH] | -1,400 -1,400 | 27,299 | 11.045 |
| 03 Nov 2021 - 05 Nov 2021 | ANCOM | DATO SIEW KA WEI [DIR/CEO] | 42 | 51,435 | 20.811 |
| 03 Nov 2021 - 05 Nov 2021 | ANCOM | DATO' SIEW KA WEI [SSH] | 42 | 51,435 | 20.811 |
| 09 Nov 2021 - 09 Nov 2021 | ANCOMLB | MR LIM HOCK HENG [SSH] | -870 | 36,228 | 7.655 |
| 05 Nov 2021 - 08 Nov 2021 | ANCOMLB | MR LIM HOCK HENG [SSH] | -8,972 | 37,098 | 7.838 |
| 09 Nov 2021 - 09 Nov 2021 | APM | EMPLOYEES PROVIDENT FUND BOARD [SSH] | 15 | 10,712 | 5.479 |
| 08 Nov 2021 - 08 Nov 2021 | APM | EMPLOYEES PROVIDENT FUND BOARD [SSH] | 4 | 10,697 | 5.472 |
| 09 Nov 2021 - 09 Nov 2021 | ASDION | ASAS MERDEKA SDN BHD [SSH] | 15,000 | 15,000 | 7.4 |
| 12 Nov 2021 - 12 Nov 2021 | ASIAPLY | MR LIM TECK SENG [DIR/CEO] | 100 | 900 | 0.103 |
| 08 Nov 2021 - 08 Nov 2021 09 Nov 2021 - 09 Nov 2021 | ASIAPLY | MR LIM TECK SENG [DIR/CEO] EMPLOYEES PROVIDENT FUND BOARD ("EPF") [SSH] | -398 | 800 364,026 | 0.092 6.981 |
| 05 Nov 2021 - 05 Nov 2021 | ASTRO | EMPLOYEES PROVIDENT FUND BOARD ("EPF") [SSH] | -533 | 364,423 | 6.989 |
| 03 Nov 2021 - 03 Nov 2021 | ASTRO | EMPLOYEES PROVIDENT FUND BOARD ("EPF") [SSH] | -607 | 364,956 | 6.999 |
| 02 Nov 2021 - 02 Nov 2021 | ASTRO | EMPLOYEES PROVIDENT FUND BOARD ("EPF") [SSH] | -2,150 | 365,564 | 7.011 |
| 09 Nov 2021 - 09 Nov 2021 | AXREIT | EMPLOYEES PROVIDENT FUND BOARD [SSH] | -550 | 228,445 | 15.793 |
| 10 Nov 2021 - 10 Nov 2021 | AXREIT | KUMPULAN WANG PERSARAAN (DIPERBADANKAN) [SSH] | 489 | 177,040 | 12.24 |
| 08 Nov 2021 - 08 Nov 2021 | AXREIT | EMPLOYEES PROVIDENT FUND BOARD [SSH] | -296 | 228,995 | 15.831 |
| 09 Nov 2021 - 09 Nov 2021 | AXREIT | KUMPULAN WANG PERSARAAN (DIPERBADANKAN) [SSH] | 348 | 176,551 | 12.206 |
| 08 Nov 2021 - 08 Nov 2021 12 Nov 2021 - 12 Nov 2021 | AXREIT | KUMPULAN WANG PERSARAAN (DIPERBADANKAN) [SSH] | 114 | 176,203 40.367 | 12.182 9.579 |
| 12 Nov 2021 - 12 Nov 2021 12 Nov 2021 - 12 Nov 2021 | AXTERIA | MR YEE WEI MENG [DIR/CEO] MR YEE WEI MENG [SSH] | 114 | 40,367 40,367 | 9.579 |
| 11 Nov 2021 - 11 Nov 2021 | AXTERIA | MR YEE WEI MENG [DIR/CEO] | 761 | 40,253 | 9.552 |
| 11 Nov 2021 - 11 Nov 2021 | AXTERIA | MR YEE WEI MENG [SSH] | 761 | 40,253 | 9.552 |
| 10 Nov 2021 - 10 Nov 2021 | AXTERIA | MR YEE WEI MENG [SSH] | 500 | 39,492 | 9.371 |
| 10 Nov 2021 - 10 Nov 2021 | AXTERIA | MR YEE WEI MENG [DIR/CEO] | 500 | 39,492 | 9.371 |
| 05 Nov 2021 - 05 Nov 2021 | BAUTO | ABERDEEN ASSET MANAGEMENT PLC [SSH] | 234 | 69,894 | 6.018 |
| 05 Nov 2021 - 05 Nov 2021 | BAUTO | ABRDN PLC (FORMERLY KNOWN AS STANDARD LIFE ABERDEEN PLC) [SSH] | 234 | 69,894 | 6.018 |
| 05 Nov 2021 - 05 Nov 2021 | BAUTO | ABRDN MALAYSIA SDN BHD (FORMERLY KNOWN AS ABERDEEN STANDARD INVESTMENTS (MALAYSIA) SDN BHD) [SSH] | 234 | 68,330 | 5.883 |
| 05 Nov 2021 - 05 Nov 2021 | BAUTO | KUMPULAN WANG PERSARAAN (DIPERBADANKAN) [SSH] | 534 | 59,996 | 5.166 |
| 02 Nov 2021 - 02 Nov 2021 | BAUTO | EMPLOYEES PROVIDENT FUND BOARD [SSH] | -342 | 216,486 | 18.64 |
| 05 Nov 2021 - 05 Nov 2021 | BENALEC | DATO' LEAW SENG HAI [DIR/CEO] | -54,422 | 87,302 | 10.281 |
| 05 Nov 2021 - 05 Nov 2021 | BENALEC | DATO' LEAW SENG HAI [SSH] | -54,422 | 87,302 | 10.281 |
| 05 Nov 2021 - 05 Nov 2021 | BENALEC | DATUK LEAW AH CHYE [SSH] | -54,422 | 86,859 | 10.229 |
| 05 Nov 2021 - 05 Nov 2021 05 Nov 2021 - 05 Nov 2021 | BENALEC | OCEANCOVE SDN. BHD. [SSH] OCEANVIEW COVE SDN. BHD. [SSH] | -54,422 -54,422 | 86,858 86,858 | 10.229 |
| 05 Nov 2021 - 05 Nov 2021 09 Nov 2021 - 09 Nov 2021 | BIMB | EMPLOYEES PROVIDENT FUND BOARD [SSH] | -693 | 259,654 | 10.229 |
| 08 Nov 2021 - 08 Nov 2021 | BIMB | EMPLOYEES PROVIDENT FUND BOARD [SSH] | 226 | 260,347 | 12.542 |
| 05 Nov 2021 - 05 Nov 2021 | BIMB | EMPLOYEES PROVIDENT FUND BOARD [SSH] | -14 | 260,121 | 12.531 |
| 03 Nov 2021 - 03 Nov 2021 | BIMB | EMPLOYEES PROVIDENT FUND BOARD [SSH] | -77 | 260,135 | 12.531 |
| 02 Nov 2021 - 02 Nov 2021 | RIMR | EMPLOYEES PROVIDENT FUND ROARD (SSH) | -200 | 260.212 | 12.535 |

| New 2021-13 Nov 2021 SIGNED SIGNED NO SERVE BIRD DATO SER NOOR AZER BIRD | Notice Period is 07 No | vember - 13 | November 2021 | | | |
|--|----------------------------|-------------|---|--------------------|-----------|--------|
| 12 No. 2017 19 No. 2017 | Effective Change Date | Stock Name | Buyer/ Seller Name [Classification] | / (Sold) ['000] | Trade [| [000] |
| 1966-06-201-1966-02-201 0.000000 | 12 Nov 2021 - 12 Nov 2021 | RINTAL | ENCIK NOOD AZDI RIN DATO! SDI NOOD AZEDAI (DIR/CEO) | | | |
| BRIND 1989 | | | | | | |
| Service 2017 Service 2017 GEORGE DePOS SER REBER TAY PETOR CHIEFE (SPECT) 1000 10 | | | | | | 47.906 |
| 田田の 2011 日 No. 2017 日 No. 201 | 08 Nov 2021 - 08 Nov 2021 | BJCORP | TAN SRI DATO' SERI VINCENT TAN CHEE YIOUN [SSH] | 19,586 | 2,462,312 | 47.617 |
| | 08 Nov 2021 - 08 Nov 2021 | BJCORP | DATO' SRI ROBIN TAN YEONG CHING [DIR/CEO] | 10,000 | 629,942 | 12.182 |
| 35mm 2011 - 19 mm 2011 | 08 Nov 2021 - 08 Nov 2021 | BJCORP | DATO' SRI ROBIN TAN YEONG CHING [SSH] | 10,000 | 629,937 | 12.182 |
| ### PART | 08 Nov 2021 - 08 Nov 2021 | BJCORP | HOTEL RESORT ENTERPRISE SDN BHD [SSH] | 10,000 | 627,395 | 12.133 |
| 回り、 | 05 Nov 2021 - 05 Nov 2021 | BJCORP | TAN SRI DATO' SERI VINCENT TAN CHEE YIOUN [DIR/CEO] | 90 | 2,457,675 | 47.708 |
| 18 10 10 10 10 10 10 10 | 05 Nov 2021 - 05 Nov 2021 | BJCORP | TAN SRI DATO' SERI VINCENT TAN CHEE YIOUN [SSH] | 90 | 2,442,726 | 47.418 |
| 18 Now 2021 OR Now 2021 8 PROCODE MR YEAT HEAM CHAN DEVICED 320 25 | | - | | | - | |
| 18 Nov 2021 - 10 Nov 2021 8 PPOOD CATO SERIORAY TUNNUS HACUDOIN AMER BIN SULTAM SALLEHUDON TOWN 0.0 0.0 0.0 0.0 0.0 0.0 0.0 0.0 0.0 0 | | - | | - | - | |
| CRO | | - | | | | |
| Second Second Second Second CTA REALTI SEN. BIOL (SSH) Second | 08 NOV 2021 - 08 NOV 2021 | ВЈЕООВ | | 80 | 96 | 0.027 |
| 65 Nov. 2021-10 S Nov. 2021.1 BSCORP CTR REALITI SON, BHO (SSH) 50 6,731 6,934 56 Nov. 2021-10 S Nov. 2021.1 BUSCORP CTR REALITI SON, BHO (SSH) 300 6,738 6,934 56 Nov. 2021.1 O S Nov. 2021.1 BUSCA AURISH CHARLES SAN (DEPERADAM CHERRAD SAN (DEPERADAM CHARLES SAN CHERRAD | 05 Nov 2021 - 09 Nov 2021 | BJFOOD | DATO' SYDNEY LAWRANCE QUAYS [DIR/CEO] | -50 | 863 | 0.239 |
| ② Nov 2021 - 03 Nov 2021 | 08 Nov 2021 - 08 Nov 2021 | BSLCORP | CITA REALITI SDN. BHD. [SSH] | 600 | 14,368 | 7.434 |
| 05 Nov 2021-10 Nov 2021-1 BURSA EMPLOYEES PROVIDENT PLAND BIORIDE (SHI) 35 9,799 11.218 06 Nov 2021-10 Nov 2021-1 BURSA KUMPLIAN WAND PERSARAK (DIPERBADANIAN) (SISPI) 25 9,799 11.218 05 Nov 2021-1 OR SUD 2021-1 BURSA KUMPLIAN WAND PERSARAK (DIPERBADANIAN) (SISPI) 07.01 67.518 8.35 05 Nov 2021-1 OR Nov 2021-1 CHINNIN MR CHALL HAW CHOON (EDRICE) 1,850 36,006 41.227 08 Nov 2021-1 OR Nov 2021-1 CHINNIN MR CHALL HAW CHOON (EDRICE) 1,245 36,111 42,818 08 Nov 2021-1 OR Nov 2021-1 CHINNIN MR CHALL HAW CHOON (EDRICE) 1,245 36,111 42,818 08 Nov 2021-1 OR Nov 2021-1 CHOOREE MR WIND HAW CHOON (EDRICE) 277 7,75 5,718 08 Nov 2021-10 Nov 2021-1 CHOOREE MR WIND HAW CHOOR (EDRICE) 277 7,75 5,718 08 Nov 2021-10 Nov 2021-1 CHOOREE MR YED CHOOR (ESRI) 4,00 4,00 6,00 6,0 08 Nov 2021-10 Nov 2021-1 CHINE CHIND HAW CHOOREE MR WIND HAW CHOOREE 4,00 | 05 Nov 2021 - 05 Nov 2021 | BSLCORP | CITA REALITI SDN. BHD. [SSH] | 365 | 7,066 | 7.312 |
| 18.10m 2021-108 Nov 2021-1 8 UNISA | | | | | | |
| 13 Nov 2021-103 Nov 2021-1 BURSA | | | | | | |
| 12 Nov 2021 - 10 Nov 2021 | | | | | | |
| 19 Nov 2021 - 09 Nov 2021 CHINNIN | | | | | | |
| 19 Nov 2021 - 09 Nov 2021 CHINHIN MIR CHAIL HAW CHOON [SSH] 1, 1269 36, 126, 666 41, 227 18 Nov 2021 - 08 Nov 2021 CHINHIN MIR CHAIL HAW CHOON [SSH] 1, 1249 36, 116 40, 2818 18 Nov 2021 - 10 Nov 2021 CHINHIN MIR CHAIL HAW CHOON [SSH] 1, 1249 36, 116 40, 2818 18 Nov 2021 - 10 Nov 2021 CHOOREE MIR PECS ENG CHONG [SSH] 277 7, 475 5718 18 Nov 2021 - 10 Nov 2021 CHOOREE MIR PECS ENG CHONG [SSH] 277 7, 475 5718 18 Nov 2021 - 10 Nov 2021 CHOOREE MIR PECS ENG CHONG [SSH] 277 7, 475 5718 18 Nov 2021 - 10 Nov 2021 CHOOREE MIR PECS ENG CHONG [SSH] 277 7, 475 5718 18 Nov 2021 - 10 Nov 2021 CHOOREE MIR PECS ENG CHONG [SSH] 277 7, 475 5718 18 Nov 2021 - 10 Nov 2021 CHOOREE MIR PECS ENG CHONG [SSH] 48 15, 504, 741 14, 727 18 Nov 2021 - 10 Nov 2021 CHORE MIR CHOOREE PROVIDENT FLIND BOARD [SSH] 48 15, 504, 741 14, 727 18 Nov 2021 - 10 Nov 2021 CHORE MIR CHOOREE PROVIDENT FLIND BOARD [SSH] 48 15, 504, 741 14, 727 18 Nov 2021 - 10 Nov 2021 CHORE MIR CHOOREE PROVIDENT FLIND BOARD [SSH] 3, 500 15, 504, 293 14, 72 14, | | | | | | |
| 08 Nov 2021 - 08 Nov 2021 CHIRNEN MR CHIAL HANY CHOON [DIRUCEO] 1,265 361,116 40,818 08 Nov 2021 - 08 Nov 2021 CHIRHEN MR CHIAL HANY CHOON [SSH] 1,245 361,116 40,818 03 Nov 2021 - 03 Nov 2021 CHOOREE MADAM LIAM ENW (SSH) 277 7,475 5,718 03 Nov 2021 - 03 Nov 2021 CHOOREE MENDAL SHAN (SSH) 277 7,655 5,718 03 Nov 2021 - 10 Nov 2021 CHOOREE YEOMAN CAPITAL MANAGEMENT PIE LTD [SSH] 277 6,650 5,678 08 Nov 2021 - 08 Nov 2021 CMB EUMPLOYEES PROVIDENT FLUND BOARD [SSH] 1,000 692,940 6,784 08 Nov 2021 - 08 Nov 2021 CMB EMPLOYEES PROVIDENT FLUND BOARD [SSH] 1,000 693,940 1,744 05 Nov 2021 - 05 Nov 2021 CMB EMPLOYEES PROVIDENT FLUND BOARD [SSH] 1,000 693,940 1,82 05 Nov 2021 - 05 Nov 2021 CMB EMPLOYEES PROVIDENT FLUND BOARD [SSH] 1,000 1,500,239 1,47 05 Nov 2021 - 05 Nov 2021 CMB EMPLOYEES PROVIDENT FLUND BOARD [SSH] 1,000 1,500,239 1,47 <td></td> <td></td> <td></td> <td>-</td> <td></td> <td></td> | | | | - | | |
| 18 Nov 2021 - 08 Nov 2021 CHONES MORE CHAINERS MORE CHAIN MEE HWAL (SISH) AND YOUR CHOOREE MORANG SHOW CHOOREE MORANG CHOORE MORANG CHOORE MORANG CHOORE MORANG CHOORE MORANG CHOORE MORANG CHOORE MORANG | | | | | | |
| 13 Nov 2021 - 03 Nov 2021 | | | | | | |
| 13 Nov 2021 - 03 Nov 2021 | | | | | | 101010 |
| 10 Nov 2021 0.0 Nov 2021 0.0 MB | | | | | | |
| 10 Nov 2021 - 10 Nov 2021 | | | | | | |
| 08 Nov 2022 - 08 Nov 2022 | | | | | | |
| 65 Nov 2021 - 05 Nov 2021 CIMB EMPLOYEES PROVIDENT FUND BOARD [SSH] -3,000 1,504,293 14,722 05 Nov 2021 - 05 Nov 2021 CIMB KUMPULAN WANG PERSARANG (DIPERADANKAN) [SSH] -1,000 694,940 6.8 03 Nov 2021 - 05 Nov 2021 CIMB KUMPULAN WANG PERSARANG (DIPERADANKAN) [SSH] -2,00 695,940 6.81 03 Nov 2021 - 05 Nov 2021 CIMB KUMPULAN WANG PERSARANG (DIPERADANKAN) [SSH] -2,00 695,940 6.81 05 Nov 2021 - 05 Nov 2021 CIMB EMPLOYEES PROVIDENT FUND BOARD [SSH] -4,630 1,510,293 14,78 05 Nov 2021 - 05 Nov 2021 CLMT EMPLOYEES PROVIDENT FUND BOARD [SSH] -12 289,023 13,564 02 Nov 2021 - 05 Nov 2021 CLMT EMPLOYEES PROVIDENT FUND BOARD [SSH] -73 289,036 13,564 10 Nov 2021 - 10 Nov 2021 CRG DATO SRI CHIANG FONG YEE [SIPICEO] -22 246,101 30,795 10 Nov 2021 - 10 Nov 2021 CRG DATO SRI CHIANG FONG YEE [SSH] 22 174,461 21,655 05 Nov 2021 - 10 Nov 2021 DABOCI SCIENTEX HOLDINGS SON BERHAD [SSH] 39 | 08 Nov 2021 - 08 Nov 2021 | CIMB | EMPLOYEES PROVIDENT FUND BOARD [SSH] | 448 | 1,504,741 | 14.72 |
| 05 Nov 2021 - 05 Nov 2021 CIMB KUMPULAN WANG PERSARAAN (DIPERBADANKAN) [SSH] -1,000 694,940 6.8 03 Nov 2021 - 03 Nov 2021 CIMB EMPLOYEES PROVIDENT FUND BOADD [SSH] -3,000 1,597,293 1,575 02 Nov 2021 - 03 Nov 2021 CIMB EMPLOYEES PROVIDENT FUND BOADD [SSH] -4,639 1,510,293 1,475 02 Nov 2021 - 05 Nov 2021 CLMT EMPLOYEES PROVIDENT FUND BOADD [SSH] -42 289,023 13,564 05 Nov 2021 - 05 Nov 2021 CLMT EMPLOYEES PROVIDENT FUND BOADD [SSH] -73 289,003 13,564 05 Nov 2021 - 05 Nov 2021 CLMT EMPLOYEES PROVIDENT FUND BOADD [SSH] -429 289,109 13,564 10 Nov 2021 - 10 Nov 2021 CRG DATO'SRI CHIANG FONG YEE [ISHI/CEO] 22 248,101 30,795 10 Nov 2021 - 10 Nov 2021 CRG DATO'SRI CHIANG FONG YEE [ISHI/CEO] 22 174,461 21,655 05 Nov 2021 - 05 Nov 2021 CABGO CYCH MR LIM KAM SENG [SSH] 369 235,386 71,902 06 Nov 2021 - 05 Nov 2021 DAIBOCI SCIENTEX BERHAD [SSH] 369 235 | 08 Nov 2022 - 08 Nov 2022 | CIMB | KUMPULAN WANG PERSARAAN (DIPERBADANKAN) [SSH] | -1,000 | 693,940 | 7.04 |
| 13 Nov 2021 - 03 Nov 2021 CIMB | 05 Nov 2021 - 05 Nov 2021 | CIMB | EMPLOYEES PROVIDENT FUND BOARD [SSH] | -3,000 | 1,504,293 | 14.72 |
| 13 Nov 2021 - 03 Nov 2021 CIMB | 05 Nov 2021 - 05 Nov 2021 | CIMB | KUMPULAN WANG PERSARAAN (DIPERBADANKAN) [SSH] | -1,000 | 694,940 | 6.8 |
| 02 Nov 2021 - 02 Nov 2021 CIMB EMPLOYEES PROVIDENT FUND BOARD [SSH] -4,630 1,510,293 14.78 05 Nov 2021 - 05 Nov 2021 CLMT EMPLOYEES PROVIDENT FUND BOARD [SSH] -12 289,023 13,564 03 Nov 2021 - 02 Nov 2021 CLMT EMPLOYEES PROVIDENT FUND BOARD [SSH] -73 289,026 13,564 01 Nov 2021 - 10 Nov 2021 CLMT EMPLOYEES PROVIDENT FUND BOARD [SSH] -429 289,109 13,564 10 Nov 2021 - 10 Nov 2021 CRG DATO' SRI CHIANG FONG YEE [DIPICED] 22 248,101 30,795 10 Nov 2021 - 10 Nov 2021 CWG MR LIM KAM SENG [SSH] 89 6,893 5,479 08 Nov 2021 - 09 Nov 2021 DAIBOCI SCIENTEX HOLDINGS SDN BERHAD [SSH] 369 235,386 71,902 08 Nov 2021 - 09 Nov 2021 DAIBOCI MR LIM PENG CHEONG [SSH] 369 235,386 71,902 08 Nov 2021 - 09 Nov 2021 DAIBOCI MR LIM PENG GHEONG [SSH] 369 235,386 71,902 08 Nov 2021 - 09 Nov 2021 DAIBOCI MR LIM PENG JIN [SSH] 369 235,386 71,902 | 03 Nov 2021 - 03 Nov 2021 | CIMB | EMPLOYEES PROVIDENT FUND BOARD [SSH] | -3,000 | 1,507,293 | 14.75 |
| 65 Nov 2021 - 05 Nov 2021 CLMT EMPLOYEES PROVIDENT FUND BOARD [SSH] -12 289,023 13.564 03 Nov 2021 - 03 Nov 2021 CLMT EMPLOYEES PROVIDENT FUND BOARD [SSH] -73 289,036 13.564 02 Nov 2021 - 02 Nov 2021 CLMT EMPLOYEES PROVIDENT FUND BOARD [SSH] -429 289,109 13.568 10 Nov 2021 - 10 Nov 2021 CRG DATO'SRI CHIANG FONG YEE [DID/CEO] 22 248,101 30.795 05 Nov 2021 - 05 Nov 2021 CRG DATO'SRI CHIANG FONG YEE [SSH] 22 174,461 21.655 05 Nov 2021 - 09 Nov 2021 CWG MR LIM KAM SENG [SSH] 89 6.893 5.479 08 Nov 2021 - 09 Nov 2021 DAIBOCI SCIENTEX BERHAD [SSH] 369 225,386 71.902 08 Nov 2021 - 09 Nov 2021 DAIBOCI MR LIM PENG [CHEONG [SSH] 369 225,386 71.902 05 Nov 2021 - 09 Nov 2021 DAIBOCI MR LIM PENG [HEONG [SSH] 369 225,386 71.902 05 Nov 2021 - 05 Nov 2021 DAIBOCI MR LIM PENG [HEONG [SSH] 33 235,017 71.789 05 Nov 2021 - | 03 Nov 2021 - 03 Nov 2021 | CIMB | KUMPULAN WANG PERSARAAN (DIPERBADANKAN) [SSH] | -200 | 695,940 | 6.81 |
| 33 Nov 2021 - 03 Nov 2021 CLMT | 02 Nov 2021 - 02 Nov 2021 | CIMB | EMPLOYEES PROVIDENT FUND BOARD [SSH] | -4,630 | 1,510,293 | 14.78 |
| 02 Nov 2021 - 02 Nov 2021 CLMT EMPLOYEES PROVIDENT FUND BOARD [SSH] -429 289,109 13,568 10 Nov 2021 - 10 Nov 2021 CRG DATO'SRI CHIANG FONG YEE [DIR/CEO] 22 248,101 30,795 10 Nov 2021 - 10 Nov 2021 CRG DATO'SRI CHIANG FONG YEE [SSH] 22 174,461 21,655 05 Nov 2021 - 09 Nov 2021 CMG MR LIM KAM SENG [SSH] 89 6,893 5,479 08 Nov 2021 - 09 Nov 2021 DABOCI SCIENTEX HOLDINGS SDN BERHAD [SSH] 369 235,386 71,902 08 Nov 2021 - 09 Nov 2021 DABOCI MR LIM PENG CHEONG [SSH] 369 235,386 71,902 08 Nov 2021 - 09 Nov 2021 DABOCI MR LIM PENG CHEONG [SSH] 369 235,386 71,902 05 Nov 2021 - 05 Nov 2021 DABOCI MR LIM PENG CHEONG [SSH] 33 235,017 71,789 05 Nov 2021 - 05 Nov 2021 DABOCI MR LIM PENG LINES [SSH] 33 235,017 71,789 05 Nov 2021 - 05 Nov 2021 DABOCI MR LIM PENG LINES [SSH] 33 235,017 71,789 05 Nov 2021 - 05 Nov 2021 <td>05 Nov 2021 - 05 Nov 2021</td> <td>CLMT</td> <td></td> <td></td> <td>289,023</td> <td>13.564</td> | 05 Nov 2021 - 05 Nov 2021 | CLMT | | | 289,023 | 13.564 |
| 10 Nov 2021 - 10 Nov 2021 CRG | | | | | | |
| 10 Nov 2021 - 10 Nov 2021 1 CRG DATO'SRI CHIANG FONG YEE [SSH] 22 174,461 21.655 05 Nov 2021 - 05 Nov 2021 1 CWG MR LIM KAM SENG [SSH] 89 6,893 5,479 8 Nov 2021 - 09 Nov 2021 1 DAIBOCI SCIENTEX HOLDINGS SDN BERHAD [SSH] 369 235,386 71,902 8 Nov 2021 - 09 Nov 2021 1 DAIBOCI SCIENTEX BERHAD [SSH] 369 235,386 71,902 8 Nov 2021 - 09 Nov 2021 2 DAIBOCI MR LIM PENG CHEONG [SSH] 369 235,386 71,902 8 Nov 2021 - 09 Nov 2021 2 DAIBOCI MR LIM PENG GHEONG [SSH] 369 235,386 71,902 5 Nov 2021 - 09 Nov 2021 3 DAIBOCI MR LIM PENG JIN [SSH] 369 235,386 71,902 5 Nov 2021 - 05 Nov 2021 4 DAIBOCI MR LIM PENG JIN [SSH] 369 235,386 71,902 5 Nov 2021 - 05 Nov 2021 5 DAIBOCI MR LIM PENG JIN [SSH] 33 235,017 71,789 5 Nov 2021 - 05 Nov 2021 5 DAIBOCI MR LIM PENG JIN [SSH] 33 235,017 71,789 5 Nov 2021 - 05 Nov 2021 5 DAIBOCI SCIENTEX BERHAD [SSH] 33 235,017 71,789 5 Nov 2021 - 05 Nov 2021 5 DAIBOCI SCIENTEX BERHAD [SSH] 33 235,017 71,789 5 Nov 2021 - 10 Nov 2021 5 DANCO MR AIK CWO SHING [SSH] 300 157,032 47,412 10 Nov 2021 - 10 Nov 2021 5 DANCO MR AIK CWO SHING [SSH] 300 157,032 47,412 10 Nov 2021 - 10 Nov 2021 5 DANCO MR AIK SWEE TONG [DIR/CEO] 300 157,032 47,412 10 Nov 2021 - 10 Nov 2021 5 DANCO MR AIK SWEE TONG [DIR/CEO] 300 44,366 38,314 10 Nov 2021 - 10 Nov 2021 5 DANCO-WA MR AIK SWEE TONG [DIR/CEO] 300 44,366 38,314 10 Nov 2021 - 10 Nov 2021 5 DANCO-WA MR AIK SWEE TONG [DIR/CEO] 300 44,366 38,314 10 Nov 2021 - 10 Nov 2021 5 DANCO-WA MR AIK SWEE TONG [DIR/CEO] 300 44,366 38,314 10 Nov 2021 - 10 Nov 2021 5 DANCO-WA MR AIK SWEE TONG [DIR/CEO] 300 44,366 38,314 10 Nov 2021 - 10 Nov 2021 5 DANCO-WA MR AIK SWEE TONG [DIR/CEO] 300 44,366 38,314 10 Nov 2021 - 10 Nov 2021 5 DANCO-WA MR AIK SWEE TONG [DIR/CEO] 300 44,366 38,314 10 Nov 2021 - 10 Nov 2021 5 DANCO-WA MR AIK SWEE TONG [DIR/CEO] 300 44,366 38,314 10 Nov 2021 - 10 Nov 2021 5 DANCO-WA MR AIK SWEE TONG [DIR/CEO] 300 44,366 38,314 10 Nov 2021 - 10 Nov 2021 5 DANCO-WA MR AIK SWEE TONG [DIR/CEO] 300 44,366 38,314 10 Nov 2021 - 10 Nov 2021 5 DANCO-WA MR AIK SWEE | | | | | | |
| 05 Nov 2021 - 05 Nov 2021 CWG MR LIM KAM SENG [SSH] 89 6,893 5,479 08 Nov 2021 - 09 Nov 2021 DAIBOCI SCIENTEX HOLDINGS SDN BERHAD [SSH] 369 235,386 71,902 08 Nov 2021 - 09 Nov 2021 DAIBOCI SCIENTEX BERHAD [SSH] 369 235,386 71,902 08 Nov 2021 - 09 Nov 2021 DAIBOCI MR LIM PENG CHEONG [SSH] 369 235,386 71,902 05 Nov 2021 - 09 Nov 2021 DAIBOCI MR LIM PENG CHEONG [SSH] 369 235,386 71,902 05 Nov 2021 - 05 Nov 2021 DAIBOCI MR LIM PENG CHEONG [SSH] 33 235,017 71,789 05 Nov 2021 - 05 Nov 2021 DAIBOCI MR LIM PENG JIN [SSH] 33 235,017 71,789 05 Nov 2021 - 05 Nov 2021 DAIBOCI SCIENTEX BERHAD [SSH] 33 235,017 71,789 05 Nov 2021 - 05 Nov 2021 DAIBOCI SCIENTEX BERHAD [SSH] 33 235,017 71,789 05 Nov 2021 - 10 Nov 2021 DAICO MR AIK CWO SHING [SSH] 30 157,032 47,412 10 Nov 2021 - 10 Nov 2021 DANCO | | | | | | |
| 08 Nov 2021 - 09 Nov 2021 DAIBOCI SCIENTEX HOLDINGS SDN BERHAD [SSH] 369 235,386 71,902 08 Nov 2021 - 09 Nov 2021 DAIBOCI SCIENTEX BERHAD [SSH] 369 235,386 71,902 08 Nov 2021 - 09 Nov 2021 DAIBOCI MR LIM PENG CHEONG [SSH] 369 235,386 71,902 08 Nov 2021 - 09 Nov 2021 DAIBOCI MR LIM PENG JIN [SSH] 369 235,386 71,902 05 Nov 2021 - 05 Nov 2021 DAIBOCI MR LIM PENG JIN [SSH] 33 235,017 71,789 05 Nov 2021 - 05 Nov 2021 DAIBOCI MR LIM PENG JIN [SSH] 33 235,017 71,789 05 Nov 2021 - 05 Nov 2021 DAIBOCI SCIENTEX HOLDINGS SDN BERHAD [SSH] 33 235,017 71,789 05 Nov 2021 - 05 Nov 2021 DAIBOCI SCIENTEX HOLDINGS SDN BERHAD [SSH] 33 235,017 71,789 05 Nov 2021 - 05 Nov 2021 DAIBOCI SCIENTEX HOLDINGS SDN BERHAD [SSH] 33 235,017 71,789 05 Nov 2021 - 05 Nov 2021 DANCO MR AIK CWO SHING [SSH] 300 157,032 47,412 10 Nov 2021 - | | | | | | |
| 08 Nov 2021 - 09 Nov 2021 DAIBOCI SCIENTEX BERHAD [SSH] 369 235,386 71,902 08 Nov 2021 - 09 Nov 2021 DAIBOCI MR LIM PENG CHEONG [SSH] 369 235,386 71,902 08 Nov 2021 - 09 Nov 2021 DAIBOCI MR LIM PENG JIN [SSH] 369 235,386 71,902 05 Nov 2021 - 05 Nov 2021 DAIBOCI MR LIM PENG JIN [SSH] 33 235,017 71,789 05 Nov 2021 - 05 Nov 2021 DAIBOCI MR LIM PENG JIN [SSH] 33 235,017 71,789 05 Nov 2021 - 05 Nov 2021 DAIBOCI SCIENTEK HOLDING'S SON BERHAD [SSH] 33 235,017 71,789 05 Nov 2021 - 05 Nov 2021 DAIBOCI SCIENTEK HOLDING'S SON BERHAD [SSH] 33 235,017 71,789 05 Nov 2021 - 10 Nov 2021 DAIDOCI MR AIK CWO SHING [SSH] 300 157,032 47,412 10 Nov 2021 - 10 Nov 2021 DANCO MR AIK CWO SHING [DIR/CEO] 300 157,032 47,412 10 Nov 2021 - 10 Nov 2021 DANCO MR AIK SWEE TONG [DIR/CEO] 300 157,032 47,412 10 Nov 2021 - 10 Nov 2021 <td></td> <td></td> <td></td> <td></td> <td></td> <td></td> | | | | | | |
| 08 Nov 2021 - 09 Nov 2021 DAIBOCI MR LIM PENG CHEONG [SSH] 369 235,386 71,902 08 Nov 2021 - 09 Nov 2021 DAIBOCI MR LIM PENG JIN [SSH] 369 235,386 71,902 05 Nov 2021 - 05 Nov 2021 DAIBOCI MR LIM PENG CHEONG [SSH] 33 235,017 71,789 05 Nov 2021 - 05 Nov 2021 DAIBOCI MR LIM PENG JIN [SSH] 33 235,017 71,789 05 Nov 2021 - 05 Nov 2021 DAIBOCI SCIENTEX HOLDINGS SDN BERHAD [SSH] 33 235,017 71,789 05 Nov 2021 - 05 Nov 2021 DAIBOCI SCIENTEX BERHAD [SSH] 33 235,017 71,789 05 Nov 2021 - 05 Nov 2021 DANCO MR AIK CWO SHING [GSH] 300 157,032 47,412 10 Nov 2021 - 10 Nov 2021 DANCO MR AIK CWO SHING [DIR/CEO] 300 157,032 47,412 10 Nov 2021 - 10 Nov 2021 DANCO MR AIK SWEE TONG [DIR/CEO] 300 157,032 47,412 10 Nov 2021 - 10 Nov 2021 DANCO-WA MR AIK CWO SHING [DIR/CEO] 300 43,366 38,314 10 Nov 2021 - 10 Nov 2021 DANCO-WA MR AIK CWO SHING [DIR/CEO] 300 43,366 38 | | | | | | |
| 08 Nov 2021 - 09 Nov 2021 DAIBOCI MR LIM PENG JIN [SSH] 369 235,386 71,902 05 Nov 2021 - 05 Nov 2021 DAIBOCI MR LIM PENG CHEONG [SSH] 33 235,017 71,789 05 Nov 2021 - 05 Nov 2021 DAIBOCI MR LIM PENG JIN [SSH] 33 235,017 71,789 05 Nov 2021 - 05 Nov 2021 DAIBOCI SCIENTEX HOLDINGS SDN BERHAD [SSH] 33 235,017 71,789 05 Nov 2021 - 05 Nov 2021 DAIBOCI SCIENTEX BERHAD [SSH] 33 235,017 71,789 05 Nov 2021 - 10 Nov 2021 DANCO MR AIK CWO SHING [SSH] 300 157,032 47,412 10 Nov 2021 - 10 Nov 2021 DANCO MR AIK SWEE TONG [SSH] 300 157,032 47,412 10 Nov 2021 - 10 Nov 2021 DANCO MR AIK SWEE TONG [DIR/CEO] 300 157,032 47,412 10 Nov 2021 - 10 Nov 2021 DANCO MR AIK SWEE TONG [DIR/CEO] 300 43,366 38,314 10 Nov 2021 - 10 Nov 2021 DANCO-WA MR AIK SWEE TONG [DIR/CEO] 300 44,366 38,314 10 Nov 2021 - 10 Nov 2021 | | | | | | |
| 05 Nov 2021 - 05 Nov 2021 DAIBOCI MR LIM PENG CHEONG [SSH] 33 235,017 71.789 05 Nov 2021 - 05 Nov 2021 DAIBOCI MR LIM PENG JIN [SSH] 33 235,017 71.789 05 Nov 2021 - 05 Nov 2021 DAIBOCI SCIENTEX HOLDINGS SON BERHAD [SSH] 33 235,017 71.789 05 Nov 2021 - 05 Nov 2021 DAIBOCI SCIENTEX BERHAD [SSH] 33 235,017 71.789 05 Nov 2021 - 10 Nov 2021 DANCO MR AIK CWO SHING [SSH] 300 157.032 47.412 10 Nov 2021 - 10 Nov 2021 DANCO MR AIK CWO SHING [DIR/CEO] 300 157.032 47.412 10 Nov 2021 - 10 Nov 2021 DANCO MR AIK SWEE TONG [DIR/CEO] 300 157.032 47.412 10 Nov 2021 - 10 Nov 2021 DANCO-WA MR AIK CWO SHING [DIR/CEO] 300 44,366 38.314 10 Nov 2021 - 10 Nov 2021 DANCO-WA MR AIK SWEE TONG [DIR/CEO] 300 44,366 38.314 10 Nov 2021 - 10 Nov 2021 DATAPRP TAN SRI MUHAMMAD IKMAL OPAT BIN ABDULLAH [SSH] -5,000 230,355 34.33 10 Nov 20 | | | | | | |
| 05 Nov 2021 - 05 Nov 2021 DAIBOCI SCIENTEX HOLDINGS SON BERHAD [SSH] 33 235,017 71,789 05 Nov 2021 - 05 Nov 2021 DAIBOCI SCIENTEX BERHAD [SSH] 33 235,017 71,789 10 Nov 2021 - 10 Nov 2021 DANCO MR AIK CWO SHING [SSH] 300 157,032 47,412 10 Nov 2021 - 10 Nov 2021 DANCO MR AIK CWO SHING [DIR/CEO] 300 157,032 47,412 10 Nov 2021 - 10 Nov 2021 DANCO MR AIK SWEE TONG [SSH] 300 157,032 47,412 10 Nov 2021 - 10 Nov 2021 DANCO MR AIK SWEE TONG [DIR/CEO] 300 157,032 47,412 10 Nov 2021 - 10 Nov 2021 DANCO-WA MR AIK SWEE TONG [DIR/CEO] 300 44,366 38,314 10 Nov 2021 - 10 Nov 2021 DANCO-WA MR AIK SWEE TONG [DIR/CEO] 300 44,366 38,314 10 Nov 2021 - 10 Nov 2021 DATAPRP TAN SRI MUHAMMAD IKMAL OPAT BIN ABDULLAH [SSH] -5,000 230,355 34,33 10 Nov 2021 - 10 Nov 2021 DATAPRP WIDAD BUSINESS GROUP SDN BHD [SSH] -5,000 230,055 34,33 | 05 Nov 2021 - 05 Nov 2021 | | | | | |
| 05 Nov 2021 - 05 Nov 2021 DAIBOCI SCIENTEX BERHAD [SSH] 33 235,017 71,789 10 Nov 2021 - 10 Nov 2021 DANCO MR AIK CWO SHING [SSH] 300 157,032 47,412 10 Nov 2021 - 10 Nov 2021 DANCO MR AIK CWO SHING [DIR/CEO] 300 157,032 47,412 10 Nov 2021 - 10 Nov 2021 DANCO MR AIK SWEE TONG [SSH] 300 157,032 47,412 10 Nov 2021 - 10 Nov 2021 DANCO MR AIK SWEE TONG [DIR/CEO] 300 157,032 47,412 10 Nov 2021 - 10 Nov 2021 DANCO-WA MR AIK CWO SHING [DIR/CEO] 300 44,366 36,314 10 Nov 2021 - 10 Nov 2021 DANCO-WA MR AIK SWEE TONG [DIR/CEO] 300 44,366 36,314 10 Nov 2021 - 10 Nov 2021 DATAPRP TAN SRI MUHAMMAD IKMAL OPAT BIN ABDULLAH [SSH] -5,000 230,355 34,37 10 Nov 2021 - 10 Nov 2021 DATAPRP WIDAD BUSINESS GROUP SDN BHD [SSH] -5,000 230,055 34,33 11 Nov 2021 - 10 Nov 2021 DBHD JOHOR CORPORATION [SSH] 1,364 252,931 79,433 10 Nov | | DAIBOCI | MR LIM PENG JIN [SSH] | 33 | | 71.789 |
| 10 Nov 2021 - 10 Nov 2021 DANCO MR AIK CWO SHING [SSH] 300 157,032 47,412 10 Nov 2021 - 10 Nov 2021 DANCO MR AIK CWO SHING [DIR/CEO] 300 157,032 47,412 10 Nov 2021 - 10 Nov 2021 DANCO MR AIK SWEE TONG [SSH] 300 157,032 47,412 10 Nov 2021 - 10 Nov 2021 DANCO MR AIK SWEE TONG [DIR/CEO] 300 157,032 47,412 10 Nov 2021 - 10 Nov 2021 DANCO MR AIK SWEE TONG [DIR/CEO] 300 44,366 38,314 10 Nov 2021 - 10 Nov 2021 DANCO-WA MR AIK SWEE TONG [DIR/CEO] 300 44,366 38,314 10 Nov 2021 - 10 Nov 2021 DANCO-WA MR AIK SWEE TONG [DIR/CEO] 300 44,366 38,314 10 Nov 2021 - 10 Nov 2021 DANCO-WA MR AIK SWEE TONG [DIR/CEO] 300 44,366 38,314 10 Nov 2021 - 10 Nov 2021 DANCO-WA MR AIK SWEE TONG [DIR/CEO] 300 44,366 38,314 10 Nov 2021 - 10 Nov 2021 DATAPRP WIDAD BUSINESS GROUP SDN BHD [SSH] -5,000 230,355 34,33 11 Nov 2021 - 10 Nov 2021 DATAPRP WARDAH COMMUNICATION SDN BHD [SSH] -5,000 230,055 34,33 11 Nov 2021 - 11 Nov 2021 DBHD JOHOR CORPORATION [SSH] 1,364 252,931 79,443 11 Nov 2021 - 11 Nov 2021 DBHD JOHOR CORPORATION [SSH] 1,364 208,967 65,635 10 Nov 2021 - 10 Nov 2021 DBHD JOHOR CORPORATION [SSH] -6,340 251,567 79,015 BHD [SSH] 3HD) [SSH] 3H | 05 Nov 2021 - 05 Nov 2021 | DAIBOCI | SCIENTEX HOLDINGS SDN BERHAD [SSH] | 33 | 235,017 | 71.789 |
| 10 Nov 2021 - 10 Nov 2021 DANCO MR AIK CWO SHING [DIR/CEO] 300 157,032 47,412 10 Nov 2021 - 10 Nov 2021 DANCO MR AIK SWEE TONG [SSH] 300 157,032 47,412 10 Nov 2021 - 10 Nov 2021 DANCO MR AIK SWEE TONG [DIR/CEO] 300 157,032 47,412 10 Nov 2021 - 10 Nov 2021 DANCO MR AIK SWEE TONG [DIR/CEO] 300 43,366 38,314 10 Nov 2021 - 10 Nov 2021 DANCO-WA MR AIK SWEE TONG [DIR/CEO] 300 44,366 38,314 10 Nov 2021 - 10 Nov 2021 DANCO-WA MR AIK SWEE TONG [DIR/CEO] 300 44,366 38,314 10 Nov 2021 - 10 Nov 2021 DATAPRP TAN SRI MUHAMMAD IKMAL OPAT BIN ABDULLAH [SSH] -5,000 230,355 34,37 10 Nov 2021 - 10 Nov 2021 DATAPRP WIDAD BUSINESS GROUP SDN BHD [SSH] -5,000 230,055 34,33 11 Nov 2021 - 11 Nov 2021 DATAPRP WARDAH COMMUNICATION SDN BHD [SSH] -5,000 230,055 34,33 11 Nov 2021 - 11 Nov 2021 DBHD JOHOR CORPORATION [SSH] 1,364 252,931 79,443 11 Nov 2021 - 11 Nov 2021 DBHD JOHOR CORPORATION [SSH] 1,364 208,967 65,635 10 Nov 2021 - 10 Nov 2021 DBHD JOHOR CORPORATION [SSH] -6,340 251,567 79,015 10 Nov 2021 DBHD JOHOR CORPORATION [SSH] -6,340 207,603 65,206 99 Nov 2021 - 09 Nov 2021 DBHD JOHOR CORPORATION [SSH] 1,394 250,997 78,836 09 Nov 2021 - 09 Nov 2021 DBHD JOHOR CORPORATION [SSH] 1,394 250,997 78,836 09 Nov 2021 - 09 Nov 2021 DBHD JIAND GROUP SDN. BHD. (FORMERLY KNOWN AS ABSOLUTE AMBIENT SDN. BHD. [SSH] 1,394 250,997 78,836 09 Nov 2021 - 09 Nov 2021 DBHD JIAND GROUP SDN. BHD. (FORMERLY KNOWN AS ABSOLUTE AMBIENT SDN. BHD. [SSH] 1,394 250,997 78,836 09 Nov 2021 - 09 Nov 2021 DBHD JIAND GROUP SDN. BHD. (FORMERLY KNOWN AS ABSOLUTE AMBIENT SDN. BHD. [SSH] 1,394 250,997 78,836 09 Nov 2021 - 09 Nov 2021 DBHD JIAND GROUP SDN. BHD. (FORMERLY KNOWN AS ABSOLUTE AMBIENT SDN. BHD. [SSH] 1,394 250,997 78,836 09 Nov 2021 - 09 Nov 2021 DBHD JIAND GROUP SDN. BHD. (FORMERLY KNOWN AS ABSOLUTE AMBIENT SDN. BHD. [SSH] 1,394 250,997 78,836 09 Nov 2021 - 09 Nov 2021 DBHD JIAND GROUP SDN. BHD. (FORMERLY KNOWN AS ABSOLUTE AMBIENT SDN. BHD. [SSH] 1,394 250,997 78,836 09 Nov 2021 - 09 Nov 2021 DBHD JIAND GROUP SDN. BHD. (FORMERLY KNOWN AS ABSOLUTE AMBIENT SDN. BHD | 05 Nov 2021 - 05 Nov 2021 | DAIBOCI | SCIENTEX BERHAD [SSH] | 33 | 235,017 | 71.789 |
| 10 Nov 2021 - 10 Nov 2021 DANCO MR AIK SWEE TONG [SSH] 300 157,032 47,412 10 Nov 2021 - 10 Nov 2021 DANCO MR AIK SWEE TONG [DIR/CEO] 300 157,032 47,412 10 Nov 2021 - 10 Nov 2021 DANCO-WA MR AIK CWO SHING [DIR/CEO] 300 44,366 38,314 10 Nov 2021 - 10 Nov 2021 DANCO-WA MR AIK SWEE TONG [DIR/CEO] 300 44,366 38,314 10 Nov 2021 - 10 Nov 2021 DATAPRP TAN SRI MUHAMMAD IKMAL OPAT BIN ABDULLAH [SSH] -5,000 230,355 34,37 10 Nov 2021 - 10 Nov 2021 DATAPRP WIDAD BUSINESS GROUP SDN BHD [SSH] -5,000 230,055 34,33 11 Nov 2021 - 10 Nov 2021 DATAPRP WARDAH COMMUNICATION SDN BHD [SSH] -5,000 230,055 34,33 11 Nov 2021 - 11 Nov 2021 DBHD JOHOR CORPORATION [SSH] 1,364 252,931 79,443 11 Nov 2021 - 11 Nov 2021 DBHD JOHOR CORPORATION [SSH] 1,364 208,967 65,635 10 Nov 2021 - 10 Nov 2021 DBHD JOHOR CORPORATION [SSH] -6,340 251,567 79,015 10 Nov 2021 DBHD JOHOR CORPORATION [SSH] -6,340 207,603 65,206 10 Nov 2021 - 09 Nov 2021 DBHD JOHOR CORPORATION [SSH] 1,394 250,997 78,836 10 Nov 2021 - 09 Nov 2021 DBHD JOHOR CORPORATION [SSH] 1,394 250,997 78,836 10 Nov 2021 - 09 Nov 2021 DBHD JOHOR CORPORATION [SSH] 1,394 250,997 78,836 10 Nov 2021 - 09 Nov 2021 DBHD JOHOR CORPORATION [SSH] 1,394 207,033 65,027 | 10 Nov 2021 - 10 Nov 2021 | DANCO | MR AIK CWO SHING [SSH] | 300 | 157,032 | 47.412 |
| 10 Nov 2021 - 10 Nov 2021 DANCO MR AIK SWEE TONG (DIRVCEO) 300 157,032 47,412 10 Nov 2021 - 10 Nov 2021 DANCO-WA MR AIK CWO SHING (DIRVCEO) 300 44,366 36,314 10 Nov 2021 - 10 Nov 2021 DANCO-WA MR AIK SWEE TONG (DIRVCEO) 300 44,366 36,314 10 Nov 2021 - 10 Nov 2021 DATAPRP TAN SRI MUHAMMAD IKMAL OPAT BIN ABDULLAH [SSH] -5,000 230,355 34,37 10 Nov 2021 - 10 Nov 2021 DATAPRP WIDAD BUSINESS GROUP SDN BHD [SSH] -5,000 230,055 34,33 10 Nov 2021 - 10 Nov 2021 DATAPRP WARDAH COMMUNICATION SDN BHD [SSH] -5,000 230,055 34,33 11 Nov 2021 - 11 Nov 2021 DBHD JOHOR CORPORATION (SSH) 1,364 252,931 79,443 11 Nov 2021 - 11 Nov 2021 DBHD JOHOR CORPORATION (SSH) 1,364 208,967 65,635 10 Nov 2021 - 10 Nov 2021 DBHD JOHOR CORPORATION (SSH) -6,340 251,567 79,015 10 Nov 2021 - 10 Nov 2021 DBHD JOHOR CORPORATION (SSH) -6,340 207,603 65,206 10 Nov 2021 - 10 Nov 2021 DBHD JOHOR CORPORATION (SSH) 1,394 250,997 78,836 10 Nov 2021 - 09 Nov 2021 DBHD JOHOR CORPORATION (SSH) 1,394 250,997 78,836 10 Nov 2021 - 09 Nov 2021 DBHD JOHOR CORPORATION (SSH) 1,394 207,033 65,027 | 10 Nov 2021 - 10 Nov 2021 | DANCO | MR AIK CWO SHING [DIR/CEO] | 300 | 157,032 | 47.412 |
| 10 Nov 2021 - 10 Nov 2021 DANCO-WA MR AIK CWO SHING [DIR/CEO] 300 44,366 38,314 10 Nov 2021 - 10 Nov 2021 DANCO-WA MR AIK SWEE TONG [DIR/CEO] 300 44,366 38,314 10 Nov 2021 - 10 Nov 2021 DATAPRP TAN SRI MUHAMMAD IKMAL OPAT BIN ABDULLAH [SSH] -5,000 230,355 34,37 10 Nov 2021 - 10 Nov 2021 DATAPRP WIDAD BUSINESS GROUP SDN BHD [SSH] -5,000 230,055 34,33 11 Nov 2021 - 10 Nov 2021 DBHD JOHOR CORPORATION [SSH] -5,000 230,055 34,33 11 Nov 2021 - 11 Nov 2021 DBHD JOHOR CORPORATION [SSH] 1,364 252,931 79,433 10 Nov 2021 - 10 Nov 2021 DBHD JOHOR CORPORATION [SSH] -6,340 251,567 79,015 10 Nov 2021 - 10 Nov 2021 DBHD JOHOR CORPORATION [SSH] -6,340 207,603 65,206 09 Nov 2021 - 09 Nov 2021 DBHD JOHOR CORPORATION [SSH] 1,394 250,997 78,836 09 Nov 2021 - 09 Nov 2021 DBHD JOHOR CORPORATION [SSH] 1,394 250,997 78,836 09 | 10 Nov 2021 - 10 Nov 2021 | DANCO | MR AIK SWEE TONG [SSH] | 300 | 157,032 | 47.412 |
| 10 Nov 2021 - 10 Nov 2021 DANCO-WA MR AIK SWEE TONG (DIR/CEO) 300 44,366 38,314 10 Nov 2021 - 10 Nov 2021 DATAPRP TAN SRI MUHAMMAD IKMAL OPAT BIN ABDULLAH [SSH] -5,000 230,355 34,37 10 Nov 2021 - 10 Nov 2021 DATAPRP WIDAD BUSINESS GROUP SDN BHD [SSH] -5,000 230,055 34,33 10 Nov 2021 - 10 Nov 2021 DATAPRP WARDAH COMMUNICATION SDN BHD [SSH] -5,000 230,055 34,33 11 Nov 2021 - 11 Nov 2021 DBHD JOHOR CORPORATION [SSH] 1,364 252,931 79,443 10 Nov 2021 - 10 Nov 2021 DBHD JOHOR CORPORATION [SSH] 1,364 208,967 65,635 10 Nov 2021 - 10 Nov 2021 DBHD JOHOR CORPORATION [SSH] -6,340 251,567 79,015 10 Nov 2021 - 10 Nov 2021 DBHD JLAND GROUP SDN. BHD. (FORMERLY KNOWN AS ABSOLUTE AMBIENT SDN. BHD. BHD. BHD. BHD. BHD. BHD. BHD. BHD | 10 Nov 2021 - 10 Nov 2021 | DANCO | MR AIK SWEE TONG [DIR/CEO] | 300 | 157,032 | 47.412 |
| 10 Nov 2021 - 10 Nov 2021 DATAPRP TAN SRI MUHAMMAD IKMAL OPAT BIN ABDULLAH [SSH] -5,000 230,355 34,37 10 Nov 2021 - 10 Nov 2021 DATAPRP WIDAD BUSINESS GROUP SDN BHD [SSH] -5,000 230,055 34,33 10 Nov 2021 - 10 Nov 2021 DATAPRP WARDAH COMMUNICATION SDN BHD [SSH] -5,000 230,055 34,33 11 Nov 2021 - 11 Nov 2021 DBHD JOHOR CORPORATION [SSH] 1,364 252,931 79,443 11 Nov 2021 - 11 Nov 2021 DBHD JOHOR CORPORATION [SSH] 1,364 208,967 65,635 10 Nov 2021 - 10 Nov 2021 DBHD JOHOR CORPORATION [SSH] -6,340 251,567 79,015 10 Nov 2021 - 10 Nov 2021 DBHD JLAND GROUP SDN. BHD. (FORMERLY KNOWN AS ABSOLUTE AMBIENT SDN. -6,340 207,603 65,206 09 Nov 2021 - 09 Nov 2021 DBHD JOHOR CORPORATION [SSH] 1,394 250,997 78,836 09 Nov 2021 - 09 Nov 2021 DBHD JIAND GROUP SDN. BHD. (FORMERLY KNOWN AS ABSOLUTE AMBIENT SDN. 1,394 207,033 65,027 | 10 Nov 2021 - 10 Nov 2021 | DANCO-WA | MR AIK CWO SHING [DIR/CEO] | 300 | 44,366 | 38.314 |
| 10 Nov 2021 - 10 Nov 2021 DATAPRP WIDAD BUSINESS GROUP SDN BHD [SSH] .5,000 230,055 34,33 10 Nov 2021 - 10 Nov 2021 DATAPRP WARDAH COMMUNICATION SDN BHD [SSH] .5,000 230,055 34,33 11 Nov 2021 - 11 Nov 2021 DBHD JOHOR CORPORATION [SSH] 1,364 252,931 79,443 11 Nov 2021 - 11 Nov 2021 DBHD JIAND GROUP SDN. BHD. (FORMERLY KNOWN AS ABSOLUTE AMBIENT SDN. 1,364 208,967 65,635 10 Nov 2021 - 10 Nov 2021 DBHD JOHOR CORPORATION [SSH] .6,340 251,567 79,015 10 Nov 2021 DBHD JIAND GROUP SDN. BHD. (FORMERLY KNOWN AS ABSOLUTE AMBIENT SDN. 6,340 207,603 65,206 10 Nov 2021 - 10 Nov 2021 DBHD JOHOR CORPORATION [SSH] .6,340 207,603 65,206 10 Nov 2021 - 10 Nov 2021 DBHD JOHOR CORPORATION [SSH] .1,394 250,997 78,836 10 Nov 2021 - 10 Nov 2021 DBHD JOHOR CORPORATION [SSH] .1,394 207,033 65,027 10 Nov 2021 - 10 Nov 2021 DBHD JIAND GROUP SDN. BHD. (FORMERLY KNOWN AS ABSOLUTE AMBIENT SDN. 1,394 207,033 65,027 10 Nov 2021 - 10 Nov 2021 DBHD JIAND GROUP SDN. BHD. (FORMERLY KNOWN AS ABSOLUTE AMBIENT SDN. 1,394 207,033 65,027 10 Nov 2021 DBHD JIAND GROUP SDN. BHD. (FORMERLY KNOWN AS ABSOLUTE AMBIENT SDN. 1,394 207,033 10 Nov 2021 DBHD JIAND GROUP SDN. BHD. (FORMERLY KNOWN AS ABSOLUTE AMBIENT SDN. 1,394 207,033 10 Nov 2021 DBHD JIAND GROUP SDN. BHD. (FORMERLY KNOWN AS ABSOLUTE AMBIENT SDN. 1,394 207,033 10 Nov 2021 DBHD JIAND GROUP SDN. BHD. (FORMERLY KNOWN AS ABSOLUTE AMBIENT SDN. 1,394 207,033 10 Nov 2021 DBHD JIAND GROUP SDN. BHD. (FORMERLY KNOWN AS ABSOLUTE AMBIENT SDN. 1,394 207,033 10 Nov 2021 DBHD JIAND GROUP SDN. BHD. (FORMERLY KNOWN AS ABSOLUTE AMBIENT SDN. 1,394 207,033 10 Nov 2021 DBHD JIAND GROUP SDN. BHD. (FORMERLY KNOWN AS ABSOLUTE AMBIENT SDN. 1,394 207,033 10 Nov 2021 DBHD JIAND GROUP SDN. BHD. (FORMERLY KNOWN AS ABSOLUTE AMBIENT SDN. 1,394 207,033 10 Nov 2021 DBHD JIAND GROUP SDN. BHD. (FORMERLY KNOWN AS ABSOLUTE AMBIENT SDN. 1,394 207,033 10 Nov 2021 DBHD JIAND GROUP SDN. BHD. (FORMERLY KNOWN AS ABSOLUTE AMBIENT SDN. 1,394 207,033 10 Nov 2021 DBHD JIAND GROUP SDN. BHD. (FORMERLY KNOWN AS ABSOLUTE AMBIENT SDN. 1,394 207,033 10 | 10 Nov 2021 - 10 Nov 2021 | DANCO-WA | MR AIK SWEE TONG [DIR/CEO] | 300 | 44,366 | 38.314 |
| 10 Nov 2021 - 10 Nov 2021 DATAPRP WARDAH COMMUNICATION SDN BHD [SSH] -5,000 230,055 34,33 11 Nov 2021 - 11 Nov 2021 DBHD JOHOR CORPORATION [SSH] 1,364 252,931 79,443 11 Nov 2021 - 11 Nov 2021 DBHD JLAND GROUP SDN. BHD. (FORMERLY KNOWN AS ABSOLUTE AMBIENT SDN. 1,364 208,967 65,635 10 Nov 2021 - 10 Nov 2021 DBHD JOHOR CORPORATION [SSH] -6,340 251,567 79,015 10 Nov 2021 - 10 Nov 2021 DBHD JLAND GROUP SDN. BHD. (FORMERLY KNOWN AS ABSOLUTE AMBIENT SDN. -6,340 207,603 65,206 09 Nov 2021 - 09 Nov 2021 DBHD JOHOR CORPORATION [SSH] 1,394 250,997 78,836 09 Nov 2021 - 09 Nov 2021 DBHD JLAND GROUP SDN. BHD. (FORMERLY KNOWN AS ABSOLUTE AMBIENT SDN. 1,394 207,033 65,027 | 10 Nov 2021 - 10 Nov 2021 | DATAPRP | TAN SRI MUHAMMAD IKMAL OPAT BIN ABDULLAH [SSH] | -5,000 | 230,355 | 34.37 |
| 11 Nov 2021 - 11 Nov 2021 DBHD JOHOR CORPORATION (SSH) 1,364 252,931 79,443 11 Nov 2021 - 11 Nov 2021 DBHD JLAND GROUP SDN. BHD. (FORMERLY KNOWN AS ABSOLUTE AMBIENT SDN. 1,364 208,967 65,635 10 Nov 2021 - 10 Nov 2021 DBHD JOHOR CORPORATION (SSH) -6,340 251,567 79,015 10 Nov 2021 - 10 Nov 2021 DBHD JLAND GROUP SDN. BHD. (FORMERLY KNOWN AS ABSOLUTE AMBIENT SDN. -6,340 207,603 65,206 09 Nov 2021 - 09 Nov 2021 DBHD JOHOR CORPORATION (SSH) 1,394 250,997 78,836 09 Nov 2021 - 09 Nov 2021 DBHD JLAND GROUP SDN. BHD. (FORMERLY KNOWN AS ABSOLUTE AMBIENT SDN. 1,394 207,033 65,027 | 10 Nov 2021 - 10 Nov 2021 | DATAPRP | WIDAD BUSINESS GROUP SDN BHD [SSH] | -5,000 | 230,055 | 34.33 |
| 11 Nov 2021 - 11 Nov 2021 DBHD JLAND GROUP SDN. BHD. (FORMERLY KNOWN AS ABSOLUTE AMBIENT SDN. BHD.) [55H] 1,364 208,967 65,635 10 Nov 2021 - 10 Nov 2021 DBHD JOHOR CORPORATION (SSH) -6,340 251,567 79.015 10 Nov 2021 - 10 Nov 2021 DBHD JLAND GROUP SDN. BHD. (FORMERLY KNOWN AS ABSOLUTE AMBIENT SDN. BHD.) [55H] -6,340 207,603 65,206 09 Nov 2021 - 09 Nov 2021 DBHD JOHOR CORPORATION (SSH) 1,394 250,997 78,836 09 Nov 2021 - 09 Nov 2021 DBHD JLAND GROUP SDN. BHD. (FORMERLY KNOWN AS ABSOLUTE AMBIENT SDN. BHD.) [55H] 1,394 207,033 65,027 | 10 Nov 2021 - 10 Nov 2021 | DATAPRP | WARDAH COMMUNICATION SDN BHD [SSH] | -5,000 | 230,055 | 34.33 |
| BHD.) [SSH] 10 Nov 2021 - 10 Nov 2021 DBHD JOHOR CORPORATION [SSH] 10 Nov 2021 - 10 Nov 2021 DBHD JIAND GROUP SDN. BHD. (FORMERLY KNOWN AS ABSOLUTE AMBIENT SDN. 6-,340 207,603 65.206 209 Nov 2021 - 09 Nov 2021 DBHD JOHOR CORPORATION [SSH] 1,394 250,997 78.836 209 Nov 2021 DBHD JIAND GROUP SDN. BHD. (FORMERLY KNOWN AS ABSOLUTE AMBIENT SDN. 1,394 207,033 65.027 207,033 207,0 | | | | | | |
| 10 Nov 2021 - 10 Nov 2021 DBHD JIAND GROUP SDN. BHD. (FORMERLY KNOWN AS ABSOLUTE AMBIENT SDN. 65,340 207,603 65,206 09 Nov 2021 - 09 Nov 2021 DBHD JOHOR CORPORATION [SSH] 1,394 250,997 78,836 09 Nov 2021 - 09 Nov 2021 DBHD JIAND GROUP SDN. BHD. (FORMERLY KNOWN AS ABSOLUTE AMBIENT SDN. 1,394 207,033 65,027 BHD.) [SSH] | 11 Nov 2021 - 11 Nov 2021 | DBHD | | 1,364 | 208,967 | 65.635 |
| BHD.) [SSH] 09 Nov 2021 - 09 Nov 2021 DBHD JOHOR CORPORATION [SSH] 1,394 250,997 78.836 09 Nov 2021 - 09 Nov 2021 DBHD JLAND GROUP SDN. BHD. (FORMERLY KNOWN AS ABSOLUTE AMBIENT SDN. BHD.) [SSH] 1,394 207,033 65.027 | 10 Nov 2021 - 10 Nov 2021 | DBHD | JOHOR CORPORATION [SSH] | -6,340 | 251,567 | 79.015 |
| 09 Nov 2021 - 09 Nov 2021 DBHD JOHOR CORPORATION (SSH) 1,394 250,997 78.836 09 Nov 2021 - 09 Nov 2021 DBHD JLAND GROUP SDN. BHD. (FORMERLY KNOWN AS ABSOLUTE AMBIENT SDN. BHD.) [SSH] 1,394 207,033 65.027 | 10 Nov 2021 - 10 Nov 2021 | DBHD | | -6,340 | 207,603 | 65.206 |
| 09 Nov 2021 - 09 Nov 2021 | 09 Nov 2021 - 09 Nov 2021 | DBHD | | 1 304 | 250.007 | 79 926 |
| BHD.) [SSH] | | | | | | |
| 08 Nov 2021 - 08 Nov 2021 DBHD JOHOR CORPORATION [SSH] -3,435 249,603 78.398 | 05 1104 2021 - 05 NOV 2021 | 55115 | | 1,554 | 207,033 | 03.027 |
| | 08 Nov 2021 - 08 Nov 2021 | DBHD | JOHOR CORPORATION [SSH] | -3,435 | 249,603 | 78.398 |

Disclaimer: The Information in Insider Activity is extracted from www.shareinvestor.com/fundamental/insider trades. The information on this page is provided as a service to readers. It does not constitute financial advice and/or any investment recommendations. We assume no liability of damages resulting from or arising out of the use of such information. Whilst every effort is made to ensure accuracy, the information presented is not the official record of shareholder filings. Readers are advised to read the original filings on the Bursa Malaysia and the original filings on the surface of the original filings on the Bursa Malaysia or the original filings on the surface of the original filings of the original filings on the surface of the original filings of the origin



EMPLOYEES PROVIDENT FUND BOARD [SSH]





| Effortive Character | | November 2021 | Bought / (Sold) | No. of Sha Trade | |
|--|--------------------|--|--------------------|----------------------|------------------|
| Effective Change Date | Stock Name | Buyer/ Seller Name [Classification] | ['000] Total | Total | % Hel |
| 08 Nov 2021 - 08 Nov 2021 | DBHD | JLAND GROUP SDN. BHD. (FORMERLY KNOWN AS ABSOLUTE AMBIENT SDN. BHD.) [SSH] | -3,435 | 205,638 | 64.589 |
| 05 Nov 2021 - 05 Nov 2021 | DBHD | JOHOR CORPORATION [SSH] | -5,726 | 248,494 | 78.05 |
| 05 Nov 2021 - 05 Nov 2021 | DBHD | JLAND GROUP SDN. BHD. (FORMERLY KNOWN AS ABSOLUTE AMBIENT SDN. BHD.) [SSH] | -5,726 | 204,530 | 64.241 |
| 1 Nov 2021 - 11 Nov 2021 | DIALOG | KUMPULAN WANG PERSARAAN (DIPERBADANKAN) [SSH] | 50 | 528,294 | 9.36 |
| 9 Nov 2021 - 09 Nov 2021 | DIALOG | EMPLOYEES PROVIDENT FUND BOARD [SSH] | 14 | 698,084 | 12.37 |
| 0 Nov 2021 - 10 Nov 2021 8 Nov 2021 - 08 Nov 2021 | DIALOG | KUMPULAN WANG PERSARAAN (DIPERBADANKAN) [SSH] EMPLOYEES PROVIDENT FUND BOARD [SSH] | -373 | 528,244 698,069 | 9.36 |
| 9 Nov 2021 - 09 Nov 2021 | DIALOG | KUMPULAN WANG PERSARAAN (DIPERBADANKAN) [SSH] | 34 | 528,117 | 9.36 |
| 5 Nov 2021 - 05 Nov 2021 | DIALOG | EMPLOYEES PROVIDENT FUND BOARD [SSH] | 2,269 | 698,442 | 12.38 |
| 08 Nov 2021 - 08 Nov 2021 | DIALOG | KUMPULAN WANG PERSARAAN (DIPERBADANKAN) [SSH] | -160 | 528,083 | 9.36 |
| 03 Nov 2021 - 03 Nov 2021 05 Nov 2021 - 05 Nov 2021 | DIALOG | EMPLOYEES PROVIDENT FUND BOARD [SSH] KUMPULAN WANG PERSARAAN (DIPERBADANKAN) [SSH] | 2,341 327 | 696,173 528,243 | 9.36 |
| 2 Nov 2021 - 02 Nov 2021 | DIALOG | EMPLOYEES PROVIDENT FUND BOARD [SSH] | 867 | 693,832 | 12.3 |
| 9 Nov 2021 - 09 Nov 2021 | DIGI | EMPLOYEES PROVIDENT FUND BOARD [SSH] | -225 | 1,179,315 | 15.168 |
| 05 Nov 2021 - 05 Nov 2021 | DIGI | EMPLOYEES PROVIDENT FUND BOARD [SSH] | -224 | 1,179,539 | 15.171 |
| 9 Oct 2021 - 01 Nov 2021 9 Oct 2021 - 01 Nov 2021 | DOLMITE | MR BALDESH SINGH A/L DALBARA SINGH [SSH] EUROWAY CONSTRUCTION SDN BHD [SSH] | -350 -350 | 49,730 49,729 | 8.417 |
| 9 Nov 2021 - 09 Nov 2021 | DPHARMA | EMPLOYEES PROVIDENT FUND BOARD [SSH] | -411 | 82,146 | 8.723 |
| 3 Nov 2021 - 03 Nov 2021 | DPHARMA | EMPLOYEES PROVIDENT FUND BOARD [SSH] | -400 | 82,557 | 8.766 |
| 2 Nov 2021 - 02 Nov 2021 | DPHARMA | EMPLOYEES PROVIDENT FUND BOARD [SSH] | -100 | 82,957 | 8.809 |
| 9 Nov 2021 - 09 Nov 2021 5 Nov 2021 - 05 Nov 2021 | DRBHCOM | EMPLOYEES PROVIDENT FUND BOARD [SSH] EMPLOYEES PROVIDENT FUND BOARD [SSH] | 26 | 196,559 196,532 | 10.167 |
| 3 Nov 2021 - 03 Nov 2021 | DRBHCOM | EMPLOYEES PROVIDENT FUND BOARD [SSH] | 66 | 196,505 | 10.165 |
| 2 Nov 2021 - 02 Nov 2021 | DRBHCOM | EMPLOYEES PROVIDENT FUND BOARD [SSH] | 122 | 196,440 | 10.16 |
| 9 Nov 2021 - 09 Nov 2021 | DUFU | WONG SER YIAN [SSH] | -5 | 26,743 | 5.059 |
| 2 Nov 2021 - 02 Nov 2021 8 Nov 2021 - 08 Nov 2021 | EATECH ECOFIRS | DATUK DATO' ABDUL HAK BIN MD. AMIN [SSH] DATO' TIONG KWING HEE [DIR/CEO] | -500 -650 | 125,923 | 11.40 |
| 8 Nov 2021 - 08 Nov 2021 | ECOFIRS | DATO' TIONG KWING HEE [SSH] | -650 | 125,923 | 11.40 |
| 3 Nov 2021 - 03 Nov 2021 | ECOFIRS | MR TAN YOU TIONG [SSH] | -1,726 | 214,294 | 19.413 |
| 3 Nov 2021 - 03 Nov 2021 | ECOFIRS WD | MADAM YEOH SIOK CHOO [SSH] | -1,726 | 104,294 | 9.448 |
| 0 Nov 2021 - 10 Nov 2021 5 Nov 2021 - 05 Nov 2021 | ECOFIRS-WD ECOMATE | DATO' TIONG KWING HEE [DIR/CEO] MR JASON KOH JIAN HUI [DIR/CEO] | -7,000 15,000 | 43,454 115,747 | 10.263 33.07 |
| 5 Nov 2021 - 05 Nov 2021 5 Nov 2021 - 05 Nov 2021 | ECOMATE | MR JASON KOH JIAN HUI [SIH] | 15,000 | 115,747 | 33.07 |
| 5 Nov 2021 - 05 Nov 2021 | ECOMATE | MR KOH CHENG HUAT [SSH] | 15,000 | 115,747 | 33.07 |
| 5 Nov 2021 - 05 Nov 2021 | ECOMATE | MR KOH CHENG HUAT [DIR/CEO] | 15,000 | 115,747 | 33.07 |
| 05 Nov 2021 - 05 Nov 2021 05 Nov 2021 - 05 Nov 2021 | ECOMATE | MR ONG TIAN SOON [DIR/CEO] TAN SRI DATUK HUSSIN BIN HAJI ISMAIL [DIR/CEO] | 200 | 200 | 0.057 |
| 05 Nov 2021 - 05 Nov 2021 | ECOMATE | DATUK LEE CHING YONG [DIR/CEO] | 200 | 200 | 0.057 |
| 05 Nov 2021 - 05 Nov 2021 | ECOMATE | MISS LIM YIK HUI [DIR/CEO] | 200 | 200 | 0.057 |
| 5 Nov 2021 - 05 Nov 2021 | ECOWLD | DATO' LEONG KOK WAH [DIR/CEO] | -200 | 1,197,474 | 40.67 |
| 05 Nov 2021 - 05 Nov 2021 05 Nov 2021 - 05 Nov 2021 | ECOWLD ECOWLD | DATO' LEONG KOK WAH [SSH] | -200 -200 | 1,197,474 | 40.67 7.728 |
| 05 Nov 2021 - 05 Nov 2021 | ECOWLD | TAN SRI ABDUL RASHID BIN ABDUL MANAF [SSH] TAN SRI ABDUL RASHID BIN ABDUL MANAF [DIR/CEO] | -200 | 227,555 | 7.728 |
| 05 Nov 2021 - 05 Nov 2021 | ECOWLD | ECO WORLD DEVELOPMENT HOLDINGS SDN. BHD. [SSH] | -200 | 227,555 | 7.728 |
| 11 Nov 2021 - 11 Nov 2021 | EDUSPEC | DATO' SRI ANDREW TAN JUN SUAN [SSH] | | 172,794 | 5.973 |
| 27 Aug 2021 - 12 Oct 2021 | EMETALL | TAN SRI DATO' MOHD DESA BIN PACHI [DIR/CEO] | -550 | 30 | 0.015 |
| 11 Nov 2021 - 11 Nov 2021 11 Nov 2021 - 11 Nov 2021 | ENGKAH | MR EWE ENG KAH [SSH] MR EWE ENG KAH [DIR/CEO] | 5 | 53,294 53,294 | 45.12 45.12 |
| 11 Nov 2021 - 11 Nov 2021 | ENGKAH | MADAM NEOH LAY HWA [SSH] | 5 | 53,294 | 45.12 |
| 11 Nov 2021 - 11 Nov 2021 | ENGTEX | DATO' NG HOOK [SSH] | 300 | 115,565 | 26.485 |
| 11 Nov 2021 - 11 Nov 2021 | ENGTEX | DATIN YAP SENG KUAN [SSH] | 300 | 115,565 | 26.485 |
| 11 Nov 2021 - 11 Nov 2021 11 Nov 2021 - 11 Nov 2021 | ENGTEX | DATO' NG HOOK [DIR/CEO] DATIN YAP SENG KUAN [DIR/CEO] | 300 | 115,565 115,565 | 26.485 |
| 08 Nov 2021 - 08 Nov 2021 | ETH | ALVIN VONG CHEN WENG [SSH] | -1,589 | 109,962 | 44.785 |
| 08 Nov 2021 - 08 Nov 2021 | ETH | ALVIN VONG CHEN WENG [DIR/CEO] | -1,589 | 109,962 | 44.785 |
| 08 Nov 2021 - 08 Nov 2021 | ETH | ANDREW YONG CHEN KWONG [SSH] | -1,411 | 95,379 | 38.846 |
| 08 Nov 2021 - 08 Nov 2021 09 Nov 2021 - 09 Nov 2021 | F&N | ANDREW VONG CHEN KWONG [DIR/CEO] EMPLOYEES PROVIDENT FUND BOARD [SSH] | -1,411 77 | 95,379 45,782 | 12.482 |
| 08 Nov 2021 - 08 Nov 2021 | F&N | EMPLOYEES PROVIDENT FUND BOARD [SSH] | 31 | 45,682 | 12.455 |
| 05 Nov 2021 - 05 Nov 2021 | F&N | EMPLOYEES PROVIDENT FUND BOARD [SSH] | 34 | 45,651 | 12.446 |
| 0 Nov 2021 - 10 Nov 2021 | FAJAR | DATO' LIM SIEW MEI [DIR/CEO] | 338 | 17,799 | 2.4 |
| 09 Nov 2021 - 09 Nov 2021 08 Nov 2021 - 08 Nov 2021 | FAJAR FAJAR | DATUK SERI LAU KUAN KAM [DIR/CEO] DATUK SERI LAU KUAN KAM [DIR/CEO] | 100 | 33,457 33,357 | 4.511 |
| 05 Nov 2021 - 05 Nov 2021 | FAJAR | TAN SRI DATUK TA KIN YAN [SSH] | 300 | 84,941 | 11.45 |
| 05 Nov 2021 - 05 Nov 2021 | FAJAR | DATUK SERI LAU KUAN KAM [DIR/CEO] | 100 | 33,257 | 4.484 |
| 05 Nov 2021 - 05 Nov 2021 | FAJAR | DATO' LIM SIEW MEI [DIR/CEO] | 200 | 17,461 | 2.355 |
| 3 Nov 2021 - 08 Nov 2021 5 Nov 2021 - 05 Nov 2021 | FGV | FEDERAL LAND DEVELOPMENT AUTHORITY (FELDA) [SSH] MR NG WAI PIN [DIR/CEO] | 1,741 | 2,905,650 274,167 | 79.647 17.452 |
| 05 Nov 2021 - 05 Nov 2021 05 Nov 2021 - 05 Nov 2021 | FRONTKN | MR NG WAI PIN [DIR/CEO] MR NG WAI PIN [SSH] | -14,000 | 274,167 | 17.452 |
| 5 Nov 2021 - 05 Nov 2021 | FRONTKN | DAPE LTD [SSH] | -14,000 | 264,037 | 16.807 |
| 5 Nov 2021 - 05 Nov 2021 | FRONTKN | DAZZLE CLEAN LTD [SSH] | -14,000 | 264,037 | 16.80 |
| 5 Nov 2021 - 05 Nov 2021 5 Nov 2021 - 05 Nov 2021 | FRONTKN | DIAMOND GP HOLDINGS II LTD [SSH] MR TAN KENG SOON [SSH] | -14,000 -14,000 | 264,037 264,037 | 16.80 |
| 5 Nov 2021 - 05 Nov 2021 | FRONTKN | DYMON ASIA CAPITAL LTD [SSH] | -14,000 | 264,037 | 16.80 |
| 5 Nov 2021 - 05 Nov 2021 | FRONTKN | PRISTINE PRISM LTD [SSH] | -14,000 | 264,037 | 16.80 |
| 05 Nov 2021 - 05 Nov 2021 | FRONTKN | DYMON ASIA PRIVATE EQUITY (S.E. ASIA) II LTD [SSH] | -14,000 | 264,037 | 16.80 |
| 05 Nov 2021 - 05 Nov 2021 08 Nov 2021 - 08 Nov 2021 | FRONTKN GHLSYS | YONG MING CHONG (DANNY) [SSH] URUSHARTA JAMAAH SDN BHD [SSH] | -14,000 -126 | 264,037 57,343 | 16.80° 5.023 |
| 33 Nov 2021 - 03 Nov 2021 | GHLSYS | URUSHARTA JAMAAH SDN BHD [SSH] | -40 | 57,343 | 5.023 |
| 2 Nov 2021 - 02 Nov 2021 | GHLSYS | URUSHARTA JAMAAH SDN BHD [SSH] | -33 | 57,509 | 5.038 |
| 1 Nov 2021 - 12 Nov 2021 | GTRONIC | GENERAL PRODUCE AGENCY SDN. BERHAD [SSH] | 8 | 53,167 | |
| 1 Nov 2021 - 12 Nov 2021 | GTRONIC | MR NG KWENG CHONG [DIR/CEO] | 8 | 38,942 | 5.81 |
| 1 Nov 2021 - 12 Nov 2021 0 Nov 2021 - 10 Nov 2021 | GTRONIC | MR NG KWENG CHONG [SSH] LEMBAGA TABUNG HAJI [SSH] | -9 | 36,047 36,185 | |
| 8 Nov 2021 - 10 Nov 2021 | GTRONIC | GENERAL PRODUCE AGENCY SDN. BERHAD [SSH] | 12 | 53,159 | |
| 8 Nov 2021 - 10 Nov 2021 | GTRONIC | MR NG KWENG CHONG [DIR/CEO] | 12 | 38,934 | 5.81 |
| 8 Nov 2021 - 10 Nov 2021 | GTRONIC | MR NG KWENG CHONG [SSH] | 12 | 36,039 | |
| 9 Nov 2021 - 09 Nov 2021 | GUH | DATO HARRY H'NG BAK SEAH [DIR/CEO] | -200 | 2,298 | 0.83 |
| 3 Nov 2021 - 03 Nov 2021 3 Nov 2021 - 03 Nov 2021 | HARNLEN | PUAN SRI DATIN CHAN PUI LEORN [DIR/CEO] PUAN SRI DATIN CHAN PUI LEORN [SSH] | 60 | 123,303 | 60.9 |
| 33 Nov 2021 - 03 Nov 2021 33 Nov 2021 - 03 Nov 2021 | HARNLEN | MR LOW KOK YONG [SSH] | 60 | 123,291 | 60.89 |
| 3 Nov 2021 - 03 Nov 2021 | HARNLEN | MR LOW KOK YONG [DIR/CEO] | 60 | 123,291 | 60.89 |
| 3 Nov 2021 - 03 Nov 2021 | HARNLEN | MR LOW KOK YAOW [SSH] | 60 | 122,908 | 60.7 |
| 3 Nov 2021 - 03 Nov 2021 9 Nov 2021 - 09 Nov 2021 | HARNLEN HARTA | MR LOW KOK YAOW [DIR/CEO] EMPLOYEES PROVIDENT FUND BOARD [SSH] | -399 | 122,908 276,759 | 60.7 8.074 |
| 2.404 2021 - U9 NOV 2021 | | | _ | | + |
| 3 Nov 2021 - 03 Nov 2021 | HARTA | EMPLOYEES PROVIDENT FUND BOARD [SSH] | -26 | 277,158 | 8.086 |

| ffective Character | Stanland | Purer/ Sallar Name (Steel Green) | Bought / (Sold) | No. of Sha Trade | |
|--|--|---|--|---|-----------------|
| ffective Change Date | Stock Name | Buyer/ Seller Name [Classification] | ['000] Total | Total | ['000] % H |
| 8 Nov 2021 - 09 Nov 2021 | HBGLOB | MR CHEE CHEN HAO [SSH] | -38,500 | 102,154 | 13.2 |
| 9 Nov 2021 - 09 Nov 2021 | HLBANK | EMPLOYEES PROVIDENT FUND BOARD [SSH] | -950 | 192,143 | 9.20 |
| 8 Nov 2021 - 08 Nov 2021 | HLBANK | EMPLOYEES PROVIDENT FUND BOARD [SSH] | -500 | 193,093 | 9.25 |
| 5 Nov 2021 - 05 Nov 2021 | HLBANK | EMPLOYEES PROVIDENT FUND BOARD [SSH] | -1,452 | 193,593 | 9.27 |
| 3 Nov 2021 - 03 Nov 2021 | HLBANK | EMPLOYEES PROVIDENT FUND BOARD [SSH] | -942 | 195,045 | 9.34 |
| 2 Nov 2021 - 02 Nov 2021 3 Nov 2021 - 03 Nov 2021 | HLBANK | EMPLOYEES PROVIDENT FUND BOARD [SSH] MR TAN KONG KHOON [DIR/CEO] | -36 375 | 195,987 375 | 9.39 |
| 3 Nov 2021 - 03 Nov 2021 | HLFG | MR TAN KONG KHOON [DIR/CEO] | -8,000 | 373 | |
| 0 Nov 2021 - 11 Nov 2021 | IBHD | TAN SRI LIM KIM HONG [SSH] | 181 | 773,116 | 68.0 |
| 0 Nov 2021 - 11 Nov 2021 | IBHD | TAN SRI LIM KIM HONG [DIR/CEO] | 181 | 773,116 | 68. |
| 9 Nov 2021 - 10 Nov 2021 | IBHD-PA | TAN SRI LIM KIM HONG [DIR/CEO] | 104 | 595,019 | 82. |
| 9 Nov 2021 - 10 Nov 2021 | IBHD-PA | TAN SRI LIM KIM HONG [SSH] | 104 | 595,019 | 82. |
| 5 Nov 2021 - 05 Nov 2021 | ICONIC | DATO TAN KEAN TET [SSH] | 57,325 | 146,772 | 30. |
| 5 Nov 2021 - 05 Nov 2021 | ICONIC | DATO TAN KEAN TET [DIR/CEO] | 57,325 | 146,772 | 30. |
| 5 Nov 2021 - 05 Nov 2021 | ICONIC | MODERN REWARDS SDN BHD [SSH] | 57,325 | 57,325 | 11.5 |
| 5 Nov 2021 - 05 Nov 2021 | ICONIC | DATO TAN KEAN TET [DIR/CEO] EMPLOYEES PROVIDENT FUND BOARD ("EPF BOARD") [SSH] | 57,325 8 | 204 225 | 10 |
| 9 Nov 2021 - 09 Nov 2021 8 Nov 2021 - 08 Nov 2021 | IGBREIT | EMPLOYEES PROVIDENT FUND BOARD (EPF BOARD) [SSH] EMPLOYEES PROVIDENT FUND BOARD ("EPF BOARD") [SSH] | 25 | 384,325 384,317 | 10. |
| 9 Nov 2021 - 09 Nov 2021 | IHH | EMPLOYEES PROVIDENT FUND BOARD [SSH] | 2,509 | 783,317 | 8.9 |
| 8 Nov 2021 - 08 Nov 2021 | IHH | EMPLOYEES PROVIDENT FUND BOARD [SSH] | -3 | 780,808 | 8.8 |
| 5 Nov 2021 - 05 Nov 2021 | ІНН | EMPLOYEES PROVIDENT FUND BOARD [SSH] | -95 | 780,812 | 8.8 |
| 3 Nov 2021 - 03 Nov 2021 | IHH | EMPLOYEES PROVIDENT FUND BOARD [SSH] | 314 | 780,907 | 8.8 |
| 2 Nov 2021 - 02 Nov 2021 | ІНН | EMPLOYEES PROVIDENT FUND BOARD [SSH] | 118 | 780,593 | 8.8 |
| 8 Nov 2021 - 08 Nov 2021 | IJМ | KUMPULAN WANG PERSARAAN (DIPERBADANKAN) [SSH] | -105 | 289,736 | 8.1 |
| 5 Nov 2021 - 05 Nov 2021 | IJM | KUMPULAN WANG PERSARAAN (DIPERBADANKAN) [SSH] | -444 | 289,841 | 8.1 |
| 8 Nov 2021 - 10 Nov 2021 | IJMPLNT | TAN SRI DATO' SERI LEE OI HIAN [SSH] | 37,626 | 833,042 | 94. |
| 8 Nov 2021 - 10 Nov 2021 | IJMPLNT | WAN HIN INVESTMENTS SDN. BERHAD [SSH] | 37,626 | 833,042 | 94. |
| 8 Nov 2021 - 10 Nov 2021 | IJMPLNT | GRATEFUL BLESSINGS INC. [SSH] | 37,626 | 833,042 | 94. |
| 8 Nov 2021 - 10 Nov 2021 8 Nov 2021 - 10 Nov 2021 | IJMPLNT | GRATEFUL BLESSINGS FOUNDATION [SSH] DI-YI SDN BHD [SSH] | 37,626 37,626 | 833,042 833,042 | 94. |
| 8 Nov 2021 - 10 Nov 2021 8 Nov 2021 - 10 Nov 2021 | IJMPLNT | HIGH QUEST ANSTALT [SSH] | 37,626 | 833,042 | 94. |
| 8 Nov 2021 - 10 Nov 2021 8 Nov 2021 - 10 Nov 2021 | IJMPLNT | HIGH QUEST HOLDINGS SDN BHD [SSH] | 37,626 | 833,042 | 94. |
| 8 Nov 2021 - 10 Nov 2021 | IJMPLNT | CUBIC CRYSTAL CORPORATION [SSH] | 37,626 | 833,042 | 94. |
| 8 Nov 2021 - 10 Nov 2021 | IJMPLNT | BATU KAWAN BERHAD [SSH] | 37,626 | 833,042 | 94. |
| 8 Nov 2021 - 10 Nov 2021 | IJMPLNT | ARUSHA ENTERPRISE SDN BHD [SSH] | 37,626 | 833,042 | 94. |
| 8 Nov 2021 - 10 Nov 2021 | IJMPLNT | KUALA LUMPUR KEPONG BERHAD [SSH] | 37,626 | 833,042 | 94. |
| 8 Nov 2021 - 10 Nov 2021 | IJMPLNT | DATO' LEE HAU HIAN [SSH] | 37,626 | 833,042 | 94. |
| 8 Nov 2021 - 10 Nov 2021 | IJMPLNT | TAN SRI DATO' SERI LEE OI HIAN [DIR/CEO] | 37,626 | 833,042 | 94. |
| 3 Nov 2021 - 05 Nov 2021 | IJMPLNT | TAN SRI DATO' SERI LEE OI HIAN [SSH] | 6,041 | 795,417 | 90. |
| 3 Nov 2021 - 05 Nov 2021 | IJMPLNT | GRATEFUL BLESSINGS INC. [SSH] | 6,041 | 795,417 | 90. |
| 3 Nov 2021 - 05 Nov 2021 | IJMPLNT | GRATEFUL BLESSINGS FOUNDATION [SSH] | 6,041 | 795,417 | 90. |
| 3 Nov 2021 - 05 Nov 2021 3 Nov 2021 - 05 Nov 2021 | IJMPLNT | DATO' LEE HAU HIAN [SSH] CUBIC CRYSTAL CORPORATION [SSH] | 6,041 | 795,417 | 90.3 |
| 3 Nov 2021 - 05 Nov 2021 | IJMPLNT | HIGH QUEST HOLDINGS SDN BHD [SSH] | 6,041 | 795,417 795,417 | 90. |
| 3 Nov 2021 - 05 Nov 2021 | IJMPLNT | KUALA LUMPUR KEPONG BERHAD [SSH] | 6,041 | 795,417 | 90. |
| 3 Nov 2021 - 05 Nov 2021 | IJMPLNT | DI-YI SDN BHD [SSH] | 6,041 | 795,417 | 90. |
| 3 Nov 2021 - 05 Nov 2021 | IJMPLNT | BATU KAWAN BERHAD [SSH] | 6,041 | 795,417 | 90. |
| 3 Nov 2021 - 05 Nov 2021 | IJMPLNT | ARUSHA ENTERPRISE SDN BHD [SSH] | 6,041 | 795,417 | 90. |
| 3 Nov 2021 - 05 Nov 2021 | IJMPLNT | HIGH QUEST ANSTALT [SSH] | 6,041 | 795,417 | 90. |
| 3 Nov 2021 - 05 Nov 2021 | IJMPLNT | WAN HIN INVESTMENTS SDN. BERHAD [SSH] | 6,041 | 795,417 | 90. |
| 3 Nov 2021 - 05 Nov 2021 | IJMPLNT | TAN SRI DATO' SERI LEE OI HIAN [DIR/CEO] | 6,041 | 795,417 | 90. |
| 1 Nov 2021 - 11 Nov 2021 | IMASPRO | MR YU KUAN CHON [SSH] | -412 | 13,617 | 17. |
| 1 Nov 2021 - 11 Nov 2021 | INARI | KUMPULAN WANG PERSARAAN (DIPERBADANKAN) [SSH] | 300 | 326,016 | 8.8 |
| 9 Nov 2021 - 09 Nov 2021 | INARI | EMPLOYEES PROVIDENT FUND BOARD [SSH] KUMPULAN WANG PERSARAAN (DIPERBADANKAN) [SSH] | -1,407 95 | 207,926 325,716 | 8.8 |
| 0 Nov 2021 - 10 Nov 2021 8 Nov 2021 - 08 Nov 2021 | INARI | EMPLOYEES PROVIDENT FUND BOARD [SSH] | -2,000 | 214,333 | 5.8 |
| 9 Nov 2021 - 09 Nov 2021 | INARI | KUMPULAN WANG PERSARAAN (DIPERBADANKAN) [SSH] | 200 | 325,621 | 8.8 |
| 5 Nov 2021 - 05 Nov 2021 | INARI | EMPLOYEES PROVIDENT FUND BOARD [SSH] | -682 | 216,333 | 5.8 |
| 3 Nov 2021 - 03 Nov 2021 | INARI | EMPLOYEES PROVIDENT FUND BOARD [SSH] | -173 | 217,015 | 5.8 |
| 5 Nov 2021 - 05 Nov 2021 | INARI | KUMPULAN WANG PERSARAAN (DIPERBADANKAN) [SSH] | 200 | 325,421 | 8.8 |
| 2 Nov 2021 - 02 Nov 2021 | INARI | EMPLOYEES PROVIDENT FUND BOARD [SSH] | -2,427 | 217,188 | 5.8 |
| 5 Nov 2021 - 05 Nov 2021 | JADI | MISS LIEW HOCK YEE [DIR/CEO] | -1,400 | 590 | 0.0 |
| 8 Oct 2021 - 29 Oct 2021 | KANGER | MR SII TUNG NAI [SSH] | -53,500 | 505,839 | 8.4 |
| 5 Nov 2021 - 08 Nov 2021 | KARYON | MR YEOH ENG HOW [SSH] | 800 | 41,546 | 8.7 |
| 5 Nov 2021 - 08 Nov 2021 | KARYON | MR YEOH ENG HOW [DIR/CEO] | 800 | 41,546 | 8.7 |
| 5 Nov 2021 - 08 Nov 2021 5 Nov 2021 - 08 Nov 2021 | KARYON | MR YEOH CHIN KIANG [SSH] | 800 | 25,725 | 5.4 |
| 5 Nov 2021 - 08 Nov 2021 5 Nov 2021 - 08 Nov 2021 | KARYON | CENTRAL EQUITY SDN. BHD. [SSH] MR YFOH CHIN KIANG (DIR/CFO) | 800 | 25,725 | 5.4 |
| 5 Nov 2021 - 08 Nov 2021 9 Nov 2021 - 10 Nov 2021 | KARYON | MR YEOH CHIN KIANG [DIR/CEO] DATO' ROSMAN BIN ABDULLAH [DIR/CEO] | -20 | 25,725 65 | 0.0 |
| 5 Nov 2021 - 05 Nov 2021 | KFIMA | DATO' ROSMAN BIN ABDULLAH [DIR/CEO] | -10 | 85 | 0.0 |
| 2 Nov 2021 - 12 Nov 2021 | KGB | MR GAN HUNG KENG [DIR/CEO] | 500 | 53,351 | 24. |
| 2 Nov 2021 - 12 Nov 2021 | KGB | MR ONG WENG LEONG [DIR/CEO] | 500 | 53,250 | 24. |
| 2 Nov 2021 - 12 Nov 2021 | KGB | MR SOH TONG HWA [DIR/CEO] | 500 | 53,101 | 24. |
| 2 Nov 2021 - 12 Nov 2021 | KGB | MR CHAM TECK KUANG [DIR/CEO] | 500 | 51,786 | 24. |
| 2 Nov 2021 - 12 Nov 2021 | KGB | MR HU KEQIN [DIR/CEO] | 500 | 51,786 | 24. |
| 1 Nov 2021 - 11 Nov 2021 | KGB | MR GAN HUNG KENG [DIR/CEO] | 118 | 52,851 | 24. |
| 1 Nov 2021 - 11 Nov 2021 | KGB | MR ONG WENG LEONG [DIR/CEO] | 118 | 52,750 | 24. |
| 1 Nov 2021 - 11 Nov 2021 | KGB | MR SOH TONG HWA [DIR/CEO] | 118 | 52,601 | 24. |
| 1 Nov 2021 - 11 Nov 2021 1 Nov 2021 - 11 Nov 2021 | KGB | MR CHAM TECK KUANG [DIR/CEO] MR HU KEQIN [DIR/CEO] | 118 | 51,286 51,286 | 23. |
| 8 Nov 2021 - 08 Nov 2021 | KGB | MR GAN HUNG KENG [DIR/CEO] | 157 | 52,733 | 24. |
| 8 Nov 2021 - 08 Nov 2021 | KGB | MR ONG WENG LEONG [DIR/CEO] | 157 | 52,632 | 24. |
| 8 Nov 2021 - 08 Nov 2021 | KGB | MR SOH TONG HWA [DIR/CEO] | 157 | 52,483 | 24. |
| 8 Nov 2021 - 08 Nov 2021 | KGB | MR CHAM TECK KUANG [DIR/CEO] | 157 | 51,168 | 23. |
| 8 100 2021 - 08 100 2021 | KGB | MR HU KEQIN [DIR/CEO] | 157 | 51,168 | 23. |
| 8 Nov 2021 - 08 Nov 2021 | KMLOONG | MR GOOI SEONG HEEN [DIR/CEO] | 92 | 633,607 | 65. |
| | | MR GOOI SEONG HEEN [SSH] | 92 | 633,607 | 65. |
| 8 Nov 2021 - 08 Nov 2021 | KMLOONG | | | 100 | 1.1 |
| 8 Nov 2021 - 08 Nov 2021 9 Nov 2021 - 09 Nov 2021 9 Nov 2021 - 09 Nov 2021 9 Nov 2021 - 09 Nov 2021 | KMLOONG-WB | MR GOOI SEONG HEEN [DIR/CEO] | 92 | 190 | |
| 8 Nov 2021 - 08 Nov 2021 9 Nov 2021 - 09 Nov 2021 9 Nov 2021 - 09 Nov 2021 9 Nov 2021 - 09 Nov 2021 2 Nov 2021 - 12 Nov 2021 | KMLOONG KMLOONG-WB KNUSFOR | MR GOOI SEONG HEEN [DIR/CEO] MR KHOO CHANG CHIANG [SSH] | 92 | 8,124 | 8.1 |
| 8 Nov 2021 - 08 Nov 2021 9 Nov 2021 - 09 Nov 2021 9 Nov 2021 - 09 Nov 2021 9 Nov 2021 - 09 Nov 2021 2 Nov 2021 - 12 Nov 2021 2 Nov 2021 - 12 Nov 2021 | KMLOONG KMLOONG-WB KNUSFOR KNUSFOR | MR GOOI SEONG HEEN [DIR/CEO] MR KHOO CHANG CHIANG [SSH] MR KHOO NANG SENG @ KHOO NAM SENG [SSH] | | 8,124 8,124 | |
| 8 Nov 2021 - 08 Nov 2021 9 Nov 2021 - 09 Nov 2021 9 Nov 2021 - 09 Nov 2021 9 Nov 2021 - 09 Nov 2021 2 Nov 2021 - 12 Nov 2021 2 Nov 2021 - 12 Nov 2021 9 Nov 2021 - 09 Nov 2021 | KMLOONG KMLOONG-WB KNUSFOR KNUSFOR KOSSAN | MR GOOI SEONG HEEN [DIR/CEO] MR KHOO CHANG CHIANG [SSH] MR KHOO NANG SENG @ KHOO NAM SENG [SSH] EMPLOYEES PROVIDENT FUND BOARD [SSH] | -325 | 8,124 8,124 214,467 | 8.4 |
| 8 Nov 2021 - 08 Nov 2021 9 Nov 2021 - 09 Nov 2021 9 Nov 2021 - 09 Nov 2021 9 Nov 2021 - 09 Nov 2021 2 Nov 2021 - 12 Nov 2021 2 Nov 2021 - 12 Nov 2021 9 Nov 2021 - 09 Nov 2021 5 Nov 2021 - 05 Nov 2021 | KMLOONG KMLOONG-WB KNUSFOR KNUSFOR KOSSAN KOSSAN | MR GOOI SEONG HEEN [DIR/CEO] MR KHOO CHANG CHIANG [SSH] MR KHOO NANG SENG @ KHOO NAM SENG [SSH] EMPLOYEES PROVIDENT FUND BOARD [SSH] EMPLOYEES PROVIDENT FUND BOARD [SSH] | -325 -354 | 8,124 8,124 214,467 214,791 | 8.4 |
| 8 Nov 2021 - 08 Nov 2021 9 Nov 2021 - 09 Nov 2021 9 Nov 2021 - 09 Nov 2021 9 Nov 2021 - 09 Nov 2021 2 Nov 2021 - 12 Nov 2021 2 Nov 2021 - 12 Nov 2021 2 Nov 2021 - 19 Nov 2021 5 Nov 2021 - 09 Nov 2021 5 Nov 2021 - 09 Nov 2021 9 Nov 2021 - 09 Nov 2021 | KMLOONG KMLOONG-WB KNUSFOR KNUSFOR KOSSAN KOSSAN KPJ | MR GOOI SEONG HEEN [DIR/CEO] MR KHOO CHANG CHIANG [SSH] MR KHOO NANG SENG @ KHOO NAM SENG [SSH] EMPLOYEES PROVIDENT FUND BOARD [SSH] EMPLOYEES PROVIDENT FUND BOARD [SSH] EMPLOYEES PROVIDENT FUND BOARD [SSH] | -325 -354 -1,260 | 8,124 8,124 214,467 214,791 540,658 | 8.4 |
| 8 Nov 2021 - 08 Nov 2021 9 Nov 2021 - 09 Nov 2021 9 Nov 2021 - 09 Nov 2021 9 Nov 2021 - 09 Nov 2021 2 Nov 2021 - 12 Nov 2021 2 Nov 2021 - 12 Nov 2021 2 Nov 2021 - 12 Nov 2021 9 Nov 2021 - 09 Nov 2021 5 Nov 2021 - 09 Nov 2021 9 Nov 2021 - 09 Nov 2021 8 Nov 2021 - 08 Nov 2021 | KMLOONG KMLOONG-WB KNUSFOR KNUSFOR KOSSAN KOSSAN KPJ | MR GOOI SEONG HEEN [DIR/CEO] MR KHOO CHANG CHIANG [SSH] MR KHOO NANG SENG @ KHOO NAM SENG [SSH] EMPLOYEES PROVIDENT FUND BOARD [SSH] | -325 -354 -1,260 -657 | 8,124 8,124 214,467 214,791 540,658 541,919 | 8.4 |
| 8 Nov 2021 - 08 Nov 2021 9 Nov 2021 - 09 Nov 2021 9 Nov 2021 - 09 Nov 2021 9 Nov 2021 - 09 Nov 2021 2 Nov 2021 - 12 Nov 2021 2 Nov 2021 - 12 Nov 2021 2 Nov 2021 - 12 Nov 2021 5 Nov 2021 - 05 Nov 2021 9 Nov 2021 - 09 Nov 2021 8 Nov 2021 - 08 Nov 2021 8 Nov 2021 - 08 Nov 2021 5 Nov 2021 - 05 Nov 2021 | KMLOONG KMLOONG-WB KNUSFOR KNUSFOR KOSSAN KOSSAN KPJ KPJ | MR GOOI SEONG HEEN [DIR/CEO] MR KHOO CHANG CHIANG [SSH] MR KHOO NANG SENG @ KHOO NAM SENG [SSH] EMPLOYEES PROVIDENT FUND BOARD [SSH] | -325 -354 -1,260 -657 -1,356 | 8,124 8,124 214,467 214,791 540,658 541,919 542,576 | 8.4 |
| 8 Nov 2021 - 08 Nov 2021 9 Nov 2021 - 09 Nov 2021 9 Nov 2021 - 09 Nov 2021 9 Nov 2021 - 09 Nov 2021 2 Nov 2021 - 12 Nov 2021 2 Nov 2021 - 12 Nov 2021 2 Nov 2021 - 12 Nov 2021 9 Nov 2021 - 09 Nov 2021 5 Nov 2021 - 09 Nov 2021 9 Nov 2021 - 09 Nov 2021 8 Nov 2021 - 08 Nov 2021 | KMLOONG KMLOONG-WB KNUSFOR KNUSFOR KOSSAN KOSSAN KPJ | MR GOOI SEONG HEEN [DIR/CEO] MR KHOO CHANG CHIANG [SSH] MR KHOO NANG SENG @ KHOO NAM SENG [SSH] EMPLOYEES PROVIDENT FUND BOARD [SSH] | -325 -354 -1,260 -657 | 8,124 8,124 214,467 214,791 540,658 541,919 | 8.4 |

| Notice Period is 07 No | | | Bought / (Sold) | No. of Sha | |
|--|-----------------------|--|--------------------|-----------------------------|-------------------------|
| Effective Change Date | Stock Name | Buyer/ Seller Name [Classification] | ['000] Total | Trade Total | ('000] % Held |
| 05 Nov 2021 - 05 Nov 2021 | KPOWER | ENCIK MUSTAKIM BIN MAT NUN [DIR/CEO] | 900 | 78,615 | 14.483 |
| 11 Nov 2021 - 11 Nov 2021 | KSSC | DR LIM PANG KIAM [SSH] | 64 | 6,021 | 5.227 |
| 09 Nov 2021 - 09 Nov 2021 | KSSC | DR LIM PANG KIAM [SSH] | 37 | 5,957 | 5.171 |
| 08 Nov 2021 - 08 Nov 2021 08 Nov 2021 - 08 Nov 2021 | KSSC | KOH SENG LEE [DIR/CEO] KOH SENG LEE [SSH] | 181 | 18,683 | 16.218 16.218 |
| 05 Nov 2021 - 05 Nov 2021 | KSSC | KOH SENG LEE [DIR/CEO] | 68 | 18,502 | 16.06 |
| 05 Nov 2021 - 05 Nov 2021 | KSSC | KOH SENG LEE [SSH] | 68 | 18,502 | 16.06 |
| 05 Nov 2021 - 05 Nov 2021 | KSSC | DR LIM PANG KIAM [SSH] | 7 | 5,920 | 5.139 |
| 11 Nov 2021 - 11 Nov 2021 11 Nov 2021 - 11 Nov 2021 | LBS | TAN SRI DATO' SRI LIM HOCK SAN JP [DIR/CEO] TAN SRI DATO' SRI LIM HOCK SAN JP [SSH] | 20 | 596,559 592,488 | 38.215 37.955 |
| 03 Nov 2021 - 03 Nov 2021 | LITRAK | EMPLOYEES PROVIDENT FUND BOARD [SSH] | -47 | 34,204 | 6.419 |
| 12 Nov 2021 - 12 Nov 2021 | LKL | DATUK CHONG LOONG MEN [DIR/CEO] | 100 | 100 | 0.013 |
| 10 Nov 2021 - 10 Nov 2021 | LYC | TEE CHEE CHIANG [SSH] | 73 | 23,634 | 5.088 |
| 05 Nov 2021 - 05 Nov 2021 10 Nov 2021 - 10 Nov 2021 | LYC | EXEMPT AN FOR KENANGA INVESTORS BERHAD [SSH] MR NG MIN LIN [DIR/CEO] | 30,000 83,581 | 30,000 83,581 | 6.458 |
| 10 Nov 2021 - 10 Nov 2021 | MAG | MR MELVIN LIM CHUN WOEI [DIR/CEO] | 12,063 | 12,063 | 3.426 |
| 10 Nov 2021 - 10 Nov 2021 | MAG | DATUK LIM SI CHENG [DIR/CEO] | 20 | 20 | 0.006 |
| 09 Nov 2021 - 09 Nov 2021 | MALAKOF | EMPLOYEES PROVIDENT FUND BOARD [SSH] | -733 | 622,356 | 12.735 |
| 08 Nov 2021 - 08 Nov 2021 05 Nov 2021 - 05 Nov 2021 | MALAKOF | EMPLOYEES PROVIDENT FUND BOARD [SSH] EMPLOYEES PROVIDENT FUND BOARD [SSH] | -1,123 -391 | 623,089 624,212 | 12.75 |
| 03 Nov 2021 - 03 Nov 2021 | MALAKOF | EMPLOYEES PROVIDENT FUND BOARD [SSH] | -478 | 624,604 | 12.773 |
| 02 Nov 2021 - 02 Nov 2021 | MALAKOF | EMPLOYEES PROVIDENT FUND BOARD [SSH] | -324 | 625,082 | 12.79 |
| 10 Nov 2021 - 10 Nov 2021 | MAYBANK | PERMODALAN NASIONAL BERHAD [SSH] | -460 | 849,738 | 7.157 |
| 10 Nov 2021 - 10 Nov 2021 | MAYBANK | YAYASAN PELABURAN BUMIPUTRA ("YPB") [SSH] | -460 | 849,738 | 7.157 |
| 09 Nov 2021 - 09 Nov 2021 09 Nov 2021 - 09 Nov 2021 | MAYBANK | EMPLOYEES PROVIDENT FUND BOARD [SSH] PERMODALAN NASIONAL BERHAD [SSH] | 70 -465 | 1,695,382 850,198 | 7.161 |
| 09 Nov 2021 - 09 Nov 2021 | MAYBANK | YAYASAN PELABURAN BUMIPUTRA ("YPB") [SSH] | -465 | 850,198 | 7.161 |
| 08 Nov 2021 - 08 Nov 2021 | MAYBANK | EMPLOYEES PROVIDENT FUND BOARD [SSH] | -1,099 | 1,695,312 | 14.279 |
| 08 Nov 2021 - 08 Nov 2021 | MAYBANK | PERMODALAN NASIONAL BERHAD [SSH] | -1,000 | 850,663 | 7.165 |
| 08 Nov 2021 - 08 Nov 2021 05 Nov 2021 - 05 Nov 2021 | MAYBANK | YAYASAN PELABURAN BUMIPUTRA ("YPB") [SSH] EMPLOYEES PROVIDENT FUND BOARD [SSH] | -1,000 -2,000 | 850,663 1,696,412 | 7.165 |
| 03 Nov 2021 - 03 Nov 2021 | MAYBANK | EMPLOYEES PROVIDENT FUND BOARD [SSH] EMPLOYEES PROVIDENT FUND BOARD [SSH] | -1,105 | 1,698,412 | 14.288 |
| 02 Nov 2021 - 02 Nov 2021 | MAYBANK | EMPLOYEES PROVIDENT FUND BOARD [SSH] | 1,500 | 1,699,517 | 14.314 |
| 09 Nov 2021 - 09 Nov 2021 | MBMR | EMPLOYEES PROVIDENT FUND BOARD [SSH] | -108 | 34,797 | 8.902 |
| 08 Nov 2021 - 08 Nov 2021 05 Nov 2021 - 05 Nov 2021 | MBMR MBMR | EMPLOYEES PROVIDENT FUND BOARD [SSH] EMPLOYEES PROVIDENT FUND BOARD [SSH] | -6 -107 | 34,905 34,911 | 8.93 8.931 |
| 03 Nov 2021 - 03 Nov 2021 | MBMR | EMPLOYEES PROVIDENT FUND BOARD [SSH] | 4 | 35,018 | 8.959 |
| 11 Nov 2021 - 11 Nov 2021 | MCEHLDG | DR GOH KAR CHUN [DIR/CEO] | | 2,383 | 4.318 |
| 11 Nov 2021 - 11 Nov 2021 | MCEHLDG | MR TAI LAM SHIN [DIR/CEO] | | 20 | 0.036 |
| 09 Nov 2021 - 09 Nov 2021 | MCEHLDG | DR GOH KAR CHUN [DIR/CEO] | 100 | 2,383 | 4.435 |
| 10 Nov 2021 - 10 Nov 2021 10 Nov 2021 - 10 Nov 2021 | MCOM | MR TEE WEE HUAT [DIR/CEO] DATO' TIONG KWING HEE [SSH] | 540 -3 | 1,591 4,778 | 10.943 |
| 10 Sep 2021 - 10 Sep 2021 | MERCURY | DATO' TIONG KWING HEE [DIR/CEO] | -3 | 4,837 | 10.943 |
| 10 Nov 2021 - 10 Nov 2021 | MGRC | PIXELVEST SDN BHD [SSH] | 290 | 7,686 | 6.188 |
| 08 Nov 2021 - 08 Nov 2021 | MGRC | PIXELVEST SDN BHD [SSH] | 466 | 7,396 | 5.954 |
| 05 Nov 2021 - 05 Nov 2021 09 Nov 2021 - 09 Nov 2021 | MGRC | PIXELVEST SDN BHD [SSH] OMESTI HOLDINGS BERHAD [SSH] | 250 325 | 6,930 535,079 | 5.579 55.142 |
| 09 Nov 2021 - 09 Nov 2021 | MICROLN | OMESTI BERHAD [SSH] | 325 | 535,079 | 55.142 |
| 05 Nov 2021 - 08 Nov 2021 | MICROLN | OMESTI BERHAD [SSH] | 295 | 534,754 | 55.109 |
| 05 Nov 2021 - 08 Nov 2021 | MICROLN | OMESTI HOLDINGS BERHAD [SSH] | 295 | 534,754 | 55.109 |
| 11 Nov 2021 - 11 Nov 2021 | MISC | KUMPULAN WANG PERSARAAN (DIPERBADANKAN) (KWAP) [SSH] | -50 | 228,955 | 5.13 |
| 09 Nov 2021 - 09 Nov 2021 05 Nov 2021 - 05 Nov 2021 | MISC | EMPLOYEES PROVIDENT FUND BOARD [SSH] EMPLOYEES PROVIDENT FUND BOARD [SSH] | 1,000 501 | 526,601 525,601 | 11.8 |
| 08 Nov 2021 - 08 Nov 2021 | MISC | KUMPULAN WANG PERSARAAN (DIPERBADANKAN) (KWAP) [SSH] | -14 | 229,005 | 5.13 |
| 03 Nov 2021 - 03 Nov 2021 | MISC | EMPLOYEES PROVIDENT FUND BOARD [SSH] | 517 | 525,101 | 11.76 |
| 02 Nov 2021 - 02 Nov 2021 | MISC | EMPLOYEES PROVIDENT FUND BOARD [SSH] | 109 | 524,584 | 11.75 |
| 05 Nov 2021 - 05 Nov 2021 05 Nov 2021 - 05 Nov 2021 | MLAB | FIRST UNITED TECHNOLOGY LTD [SSH] NETX HOLDINGS BERHAD [SSH] | 15,839 15,839 | 187,630 187,630 | 12.95 |
| 11 Nov 2021 - 11 Nov 2021 | MOBILIA-WA | MR QUEK WEE SENG [DIR/CEO] | 120,304 | 121,844 | 69.625 |
| 11 Nov 2021 - 11 Nov 2021 | MOBILIA-WA | MR QUEK WEE SEONG [DIR/CEO] | 120,190 | 121,730 | 69.56 |
| 09 Nov 2021 - 09 Nov 2021 | MPAY | DATO' CHEW CHEE SENG [SSH] | 2,000 | 190,538 | 22.12 |
| 09 Nov 2021 - 09 Nov 2021 05 Nov 2021 - 05 Nov 2021 | MPAY | DATO: CHEW CHEE SENG [DIR/CEO] | 2,000 | 190,538 | 22.12 |
| 05 Nov 2021 - 05 Nov 2021 | MPAY | DATO' CHEW CHEE SENG [SSH] DATO' CHEW CHEE SENG [DIR/CEO] | 2,500 | 188,538 188,538 | 21.888 |
| 05 Nov 2021 - 05 Nov 2021 | MSNIAGA | SHAPADU CAPITAL SDN. BHD. [SSH] | 2 | 14,656 | 24.26 |
| 11 Nov 2021 - 11 Nov 2021 | MUH | MR ANG KIM CHENG @ ANG TENG KOK [SSH] | -15 | 17,705 | 31.381 |
| 11 Nov 2021 - 11 Nov 2021 | MUH | MR ANG KIM CHENG @ ANG TENG KOK [DIR/CEO] | -15 | 17,705 | 31.381 |
| 11 Nov 2021 - 11 Nov 2021 11 Nov 2021 - 11 Nov 2021 | мин | MADAM CHEONG CHIEW YOON [SSH] MISS ANG AI WAY [SSH] | -15 -15 | 17,679 16,202 | 31.336 28.717 |
| 11 Nov 2021 - 11 Nov 2021 | мин | MR ANG HWEI CHYN [DIR/CEO] | -15 | 16,202 | 28.717 |
| 11 Nov 2021 - 11 Nov 2021 | мин | MR ANG HWEI CHYN [SSH] | -15 | 16,202 | 28.717 |
| 11 Nov 2021 - 11 Nov 2021 | MUH | MISS ANG AI WAY [DIR/CEO] | -15 | 16,202 | 28.717 |
| 11 Nov 2021 - 11 Nov 2021 12 Nov 2021 - 12 Nov 2021 | MUH | INTERASIA BLUECHIP SDN BHD [SSH] MR WONG THEAN SOON [DIR/CEO] | -15 2,000 | 16,202 2,322,814 | 28.717 31.352 |
| 12 Nov 2021 - 12 Nov 2021 | MYEG | MR WONG THEAN SOON [SSH] | 2,000 | 2,322,814 | 31.352 |
| 11 Nov 2021 - 11 Nov 2021 | MYEG | KUMPULAN WANG PERSARAAN (DIPERBADANKAN) [SSH] | -3,731 | 512,729 | 6.921 |
| 09 Nov 2021 - 09 Nov 2021 | MYEG | EMPLOYEES PROVIDENT FUND BOARD [SSH] | -1,300 | 377,522 | 5.096 |
| 10 Nov 2021 - 10 Nov 2021 08 Nov 2021 - 08 Nov 2021 | MYEG MYEG | KUMPULAN WANG PERSARAAN (DIPERBADANKAN) [SSH] EMPLOYEES PROVIDENT FUND BOARD [SSH] | -500 -3,000 | 516,460 378,822 | 6.971 5.113 |
| 08 Nov 2021 - 08 Nov 2021 05 Nov 2021 - 05 Nov 2021 | MYEG | EMPLOYEES PROVIDENT FUND BOARD [SSH] EMPLOYEES PROVIDENT FUND BOARD [SSH] | -3,000 | 378,822 | 5.113 |
| 08 Nov 2021 - 08 Nov 2021 | MYEG | KUMPULAN WANG PERSARAAN (DIPERBADANKAN) [SSH] | -52 | 516,960 | 6.978 |
| 03 Nov 2021 - 03 Nov 2021 | MYEG | EMPLOYEES PROVIDENT FUND BOARD [SSH] | -1,378 | 384,822 | 5.194 |
| 05 Nov 2021 - 05 Nov 2021 | MYEG | KUMPULAN WANG PERSARAAN (DIPERBADANKAN) [SSH] | -40 | 517,013 | 6.979 |
| 02 Nov 2021 - 02 Nov 2021 09 Nov 2021 - 09 Nov 2021 | MYEG NESTLE | EMPLOYEES PROVIDENT FUND BOARD [SSH] EMPLOYEES PROVIDENT FUND BOARD [SSH] | -3,000 -0.8 | 386,200 21,915 | 5.213 9.345 |
| 08 Nov 2021 - 08 Nov 2021 | NESTLE | EMPLOYEES PROVIDENT FUND BOARD [SSH] | -8 | 21,915 | 9.346 |
| 05 Nov 2021 - 05 Nov 2021 | NESTLE | EMPLOYEES PROVIDENT FUND BOARD [SSH] | -28 | 21,924 | 9.349 |
| 03 Nov 2021 - 03 Nov 2021 | NESTLE | EMPLOYEES PROVIDENT FUND BOARD [SSH] | -0.5 | 21,952 | 9.361 |
| 02 Nov 2021 - 02 Nov 2021 | NESTLE | EMPLOYEES PROVIDENT FUND BOARD [SSH] | -31 | 21,952 | 9.361 |
| 03 Nov 2021 - 03 Nov 2021 08 Nov 2021 - 09 Nov 2021 | NEXGRAM NGGB | OZURA FIRSTLOGIX SDN BHD [SSH] DATO' GAN KONG HIOK [SSH] | -10,000 4,648 | 485,324 128,963 | 10.99 |
| 08 Nov 2021 - 09 Nov 2021 | NGGB | DATO GAN KONG HIOK [SSH] | 8,550 | 100,365 | 13.49 |
| 08 Nov 2021 - 08 Nov 2021 | NGGB | DATO' LIM THIAM HUAT [DIR/CEO] | 8,550 | 100,365 | 13.49 |
| 09 Nov 2021 - 09 Nov 2021 | NWP | DATO LAI KENG ONN [SSH] | 1,000 | 29,500 | 5.604 |
| 09 Nov 2021 - 09 Nov 2021 | NWP | DATUK CHANG HUAN SOON [SSH] | -300 | 28,090 | 5.336 |
| | NIV! EV | DATOL SIEW VA WELTSCHILL | 15 | 100 ==: | |
| 09 Nov 2021 - 10 Nov 2021 | NYLEX NYLEX | DATO' SIEW KA WEI [SSH] DATO' SIEW KA WEI [DIR/CEO] | 15 | 100,571 | 56.09 |
| 09 Nov 2021 - 10 Nov 2021 09 Nov 2021 - 10 Nov 2021 09 Nov 2021 - 10 Nov 2021 08 Nov 2021 - 08 Nov 2021 | NYLEX NYLEX OCB | DATO' SIEW KA WEI [SSH] DATO' SIEW KA WEI [DIR/CEO] MR CHOY CHENG CHOONG [SSH] | 15 15 400 | 100,571 100,571 6,780 | 56.09 56.09 6.592 |
| 09 Nov 2021 - 10 Nov 2021 09 Nov 2021 - 10 Nov 2021 | NYLEX | DATO' SIEW KA WEI [DIR/CEO] | 15 | 100,571 | 56.09 |

| Notice Period is 07 Notice | Stock Name | Buyer/ Seller Name [Classification] | Bought /(Sold) ['000] | No. of Sha Trade [| |
|--|--|--|---|---|----------------------------------|
| 11 Nov 2021 - 11 Nov 2021 | OCNCASH | MR TAN SIEW CHIN [SSH] | 20 | 137,469 | 52.711 |
| 11 Nov 2021 - 11 Nov 2021 09 Nov 2021 - 09 Nov 2021 | OCNCASH OFI | MR TAN SIEW CHIN [DIR/CEO] DATUK SERI SON CHEN CHUAN [SSH] | 20 | 137,469 107,289 | 52.711 44.704 |
| 09 Nov 2021 - 09 Nov 2021 | OFI | DATUK SERI SON CHEN CHUAN [DIR/CEO] | | 107,289 | 44.704 |
| 09 Nov 2021 - 09 Nov 2021 | OFI | MR LIM KEAT SEAR [DIR/CEO] | -200 | 52,634 | 21.931 |
| 09 Nov 2021 - 09 Nov 2021 09 Nov 2021 - 09 Nov 2021 | OFI | MR LIM KEAT SEAR [SSH] SYARIKAT PERNIAGAAN CHONG MAH SDN BHD [SSH] | -200 | 52,634 37,942 | 21.931 15.81 |
| 09 Nov 2021 - 09 Nov 2021 | OFI | DATUK SON TONG LEONG [DIR/CEO] | 200 | 7,347 | 3.061 |
| 08 Nov 2021 - 08 Nov 2021 05 Nov 2021 - 05 Nov 2021 | OIB | JUPITER SUNRISE SDN. BHD. [SSH] JUPITER SUNRISE SDN. BHD. [SSH] | 57 205 | 260,180 260,123 | 56.004 55.992 |
| 03 Nov 2021 - 03 Nov 2021 | PARLO | ARIV CAPITAL SDN. BHD. [SSH] | -170,000 | 200,123 | 33.332 |
| 03 Nov 2021 - 03 Nov 2021 | PARLO | MR CHOW ZEE NENG [SSH] | -17,000 | | |
| 09 Nov 2021 - 09 Nov 2021 05 Nov 2021 - 05 Nov 2021 | PAVREIT | EMPLOYEES PROVIDENT FUND BOARD [SSH] EMPLOYEES PROVIDENT FUND BOARD [SSH] | 10 | 293,082 | 9.609 |
| 02 Nov 2021 - 02 Nov 2021 | PAVREIT | EMPLOYEES PROVIDENT FUND BOARD [SSH] | 128 | 293,335 | 9.617 |
| 09 Nov 2021 - 09 Nov 2021 08 Nov 2021 - 08 Nov 2021 | PBBANK PBBANK | EMPLOYEES PROVIDENT FUND BOARD [SSH] EMPLOYEES PROVIDENT FUND BOARD [SSH] | -1,475 -986 | 2,857,340 2,858,815 | 14.72 |
| 05 Nov 2021 - 05 Nov 2021 | PBBANK | EMPLOYEES PROVIDENT FUND BOARD [SSH] | -4,816 | 2,859,802 | 14.73 |
| 03 Nov 2021 - 03 Nov 2021 | PBBANK | EMPLOYEES PROVIDENT FUND BOARD [SSH] | -205 | 2,864,617 | 14.76 |
| 02 Nov 2021 - 02 Nov 2021 09 Nov 2021 - 09 Nov 2021 | PBBANK | EMPLOYEES PROVIDENT FUND BOARD [SSH] EMPLOYEES PROVIDENT FUND BOARD ("EPF BOARD") [SSH] | -3,000 -1,695 | 2,864,822 540,146 | 14.76 6.752 |
| 08 Nov 2021 - 08 Nov 2021 | PCHEM | EMPLOYEES PROVIDENT FUND BOARD ("EPF BOARD") [SSH] | -2,646 | 541,841 | 6.773 |
| 05 Nov 2021 - 05 Nov 2021 | PCHEM | EMPLOYEES PROVIDENT FUND BOARD ("EPF BOARD") [SSH] | -2,997 | 544,487 | 6.806 |
| 03 Nov 2021 - 03 Nov 2021 02 Nov 2021 - 02 Nov 2021 | PCHEM PCHEM | EMPLOYEES PROVIDENT FUND BOARD ("EPF BOARD") [SSH] EMPLOYEES PROVIDENT FUND BOARD ("EPF BOARD") [SSH] | -5,540 -844 | 547,484 553,024 | 6.844 |
| 08 Nov 2021 - 08 Nov 2021 | PECCA | DATIN SAM YIN THING [SSH] | 2,477 | 104,038 | 55.355 |
| 08 Nov 2021 - 08 Nov 2021 08 Nov 2021 - 08 Nov 2021 | PECCA PECCA | DATIN SAM YIN THING [DIR/CEO] DATUK TEOH HWA CHENG [SSH] | 2,477 2,366 | 104,038 99,361 | 55.355 52.866 |
| 08 Nov 2021 - 08 Nov 2021 | PECCA | DATUK TEOH HWA CHENG [DIR/CEO] | 2,366 | 99,361 | 52.866 |
| 08 Nov 2021 - 08 Nov 2021 | PECCA | MRZ LEATHER HOLDINGS SDN BHD [SSH] | 2,221 | 93,269 | 49.625 |
| 08 Nov 2021 - 08 Nov 2021 08 Nov 2021 - 08 Nov 2021 | PECCA PECCA | MR TEOH ZI YI [DIR/CEO] DATO' MOHAMED SUFFIAN BIN AWANG [DIR/CEO] | 3 | 323 109 | 0.172 |
| 08 Nov 2021 - 08 Nov 2021 | PECCA | DATUK LEONG KAM WENG [DIR/CEO] | 3 | 109 | 0.058 |
| 09 Nov 2021 - 09 Nov 2021 08 Nov 2021 - 08 Nov 2021 | PENTA | EMPLOYEES PROVIDENT FUND BOARD (SSH) | -336 -125 | 42,898 | 6.022 |
| 08 Nov 2021 - 08 Nov 2021 03 Nov 2021 - 03 Nov 2021 | PENTA PENTA | EMPLOYEES PROVIDENT FUND BOARD [SSH] EMPLOYEES PROVIDENT FUND BOARD [SSH] | -125 810 | 43,235 43,359 | 6.07 |
| 02 Nov 2021 - 02 Nov 2021 | PENTA | EMPLOYEES PROVIDENT FUND BOARD [SSH] | 386 | 42,549 | 5.973 |
| 09 Nov 2021 - 09 Nov 2021 09 Nov 2021 - 09 Nov 2021 | PERSTIM PETDAG | MITSUI & CO. LTD. [SSH] EMPLOYEES PROVIDENT FUND BOARD [SSH] | -8 79 | 9,384 110,357 | 7.269 11.108 |
| 05 Nov 2021 - 05 Nov 2021 | PETDAG | EMPLOYEES PROVIDENT FUND BOARD [55H] EMPLOYEES PROVIDENT FUND BOARD [SSH] | 49 | 110,278 | 11.1 |
| 03 Nov 2021 - 03 Nov 2021 | PETDAG | EMPLOYEES PROVIDENT FUND BOARD [SSH] | 28 | 110,229 | 11.096 |
| 02 Nov 2021 - 02 Nov 2021 09 Nov 2021 - 09 Nov 2021 | PETDAG PETGAS | EMPLOYEES PROVIDENT FUND BOARD [SSH] EMPLOYEES PROVIDENT FUND BOARD ("EPF BOARD") [SSH] | -308 | 110,201 261,540 | 11.093 |
| 08 Nov 2021 - 08 Nov 2021 | PETGAS | EMPLOYEES PROVIDENT FUND BOARD ("EPF BOARD") [SSH] | -514 | 261,847 | 13.233 |
| 05 Nov 2021 - 05 Nov 2021 03 Nov 2021 - 03 Nov 2021 | PETGAS PETGAS | EMPLOYEES PROVIDENT FUND BOARD ("EPF BOARD") [SSH] EMPLOYEES PROVIDENT FUND BOARD ("EPF BOARD") [SSH] | -1,573 -1,455 | 262,361 263,934 | 13.259 13.339 |
| 05 Nov 2021 - 05 Nov 2021 | PETGAS | KUMPULAN WANG PERSARAAN (DIPERBADANKAN) (KWAP) [SSH] | -40 | 208,445 | 10.534 |
| 02 Nov 2021 - 02 Nov 2021 | PETGAS | EMPLOYEES PROVIDENT FUND BOARD ("EPF BOARD") [SSH] | 317 | 265,389 | 13.412 |
| 09 Nov 2021 - 09 Nov 2021 08 Nov 2021 - 08 Nov 2021 | PPB PPB | EMPLOYEES PROVIDENT FUND BOARD [SSH] EMPLOYEES PROVIDENT FUND BOARD [SSH] | -44 | 176,393 176,436 | 12.399 12.402 |
| 05 Nov 2021 - 05 Nov 2021 | PPB | EMPLOYEES PROVIDENT FUND BOARD [SSH] | -145 | 176,668 | 12.419 |
| 03 Nov 2021 - 03 Nov 2021 | PPB PPB | EMPLOYEES PROVIDENT FUND BOARD (SSH) | -0.5 | 176,813 176,783 | 12.429 |
| 02 Nov 2021 - 02 Nov 2021 11 Nov 2021 - 11 Nov 2021 | PUC | EMPLOYEES PROVIDENT FUND BOARD [SSH] ENCIK WAN HAZREEK PUTRA HUSSAIN YUSUF [DIR/CEO] | 2,000 | 44,425 | 12.427 3.554 |
| 11 Nov 2021 - 11 Nov 2021 | QL | CHIA SONG KUN [DIR/CEO] | 100 | 1,005,329 | 41.309 |
| 11 Nov 2021 - 11 Nov 2021 11 Nov 2021 - 11 Nov 2021 | QL QL | CHIA SONG KUN [SSH] CHIA SEONG POW [SSH] | 100 | 1,005,329 297,572 | 41.309 12.227 |
| 11 Nov 2021 - 11 Nov 2021 | QL | CHIA SEONG POW [DIR/CEO] | 100 | 297,572 | 12.227 |
| 11 Nov 2021 - 11 Nov 2021 | QL | CHIA SEONG FATT [DIR/CEO] | 100 | 291,265 | 11.968 |
| 11 Nov 2021 - 11 Nov 2021 10 Nov 2021 - 10 Nov 2021 | QL QL | CHIA SEONG FATT [SSH] CHIA SONG KUN [SSH] | 100 | 291,265 1,005,229 | 11.968 41.305 |
| 10 Nov 2021 - 10 Nov 2021 | QL | CHIA SONG KUN [DIR/CEO] | 100 | 1,005,229 | 41.305 |
| 10 Nov 2021 - 10 Nov 2021 10 Nov 2021 - 10 Nov 2021 | QL QL | CHIA SEONG POW [DIR/CEO] CHIA SEONG POW [SSH] | 100 | 297,472 297,472 | 12.223 |
| 10 Nov 2021 - 10 Nov 2021 | QL | CHIA SEONG FATT [SSH] | 100 | 291,165 | 11.964 |
| 10 Nov 2021 - 10 Nov 2021 | QL | CHIA SEONG FATT [DIR/CEO] | 100 -103 | 291,165 | 11.964 7.722 |
| 08 Nov 2021 - 08 Nov 2021 09 Nov 2021 - 09 Nov 2021 | QL QL | EMPLOYEES PROVIDENT FUND BOARD [SSH] CHIA SONG KUN [DIR/CEO] | 100 | 1,005,129 | 41.301 |
| 09 Nov 2021 - 09 Nov 2021 | QL | CHIA SONG KUN [SSH] | 100 | 1,005,129 | 41.301 |
| 09 Nov 2021 - 09 Nov 2021 09 Nov 2021 - 09 Nov 2021 | QL QL | CHIA SEONG POW [SSH] CHIA SEONG POW [DIR/CEO] | 100 | 297,372 297,372 | 12.219 |
| 09 Nov 2021 - 09 Nov 2021 | QL | CHIA SEONG FATT [SSH] | 100 | 291,065 | 11.96 |
| 09 Nov 2021 - 09 Nov 2021 | QL | CHIA SEONG FATT [DIR/CEO] | 100 | 291,065 | 11.96 |
| 05 Nov 2021 - 05 Nov 2021 08 Nov 2021 - 08 Nov 2021 | QL QL | EMPLOYEES PROVIDENT FUND BOARD [SSH] CHIA SONG KUN [SSH] | -165 200 | 1,005,029 | 7.726 41.297 |
| 08 Nov 2021 - 08 Nov 2021 | QL | CHIA SONG KUN [DIR/CEO] | 200 | 1,005,029 | 41.297 |
| 08 Nov 2021 - 08 Nov 2021 08 Nov 2021 - 08 Nov 2021 | QL QL | CHIA SEONG POW [SSH] CHIA SEONG POW [DIR/CEO] | 200 | 297,272 297,272 | 12.215 12.215 |
| 08 Nov 2021 - 08 Nov 2021 | QL | CHIA SEONG FOW [DIR/CEO] | 200 | 297,272 | 11.956 |
| 08 Nov 2021 - 08 Nov 2021 | QL | CHIA SEONG FATT [SSH] | 200 | 290,965 | 11.956 |
| 05 Nov 2021 - 05 Nov 2021 05 Nov 2021 - 05 Nov 2021 | QL QL | CHIA SONG KUN [SSH] CHIA SONG KUN [DIR/CEO] | 159 | 1,004,829 | 41.289 41.289 |
| 05 Nov 2021 - 05 Nov 2021 | QL | CHIA SEONG POW [DIR/CEO] | 159 | 297,072 | 12.206 |
| 05 Nov 2021 - 05 Nov 2021 | QL | CHIA SEONG POW [SSH] | 159 159 | 297,072 | 12.206 |
| 05 Nov 2021 - 05 Nov 2021 05 Nov 2021 - 05 Nov 2021 | QL QL | CHIA SEONG FATT [DIR/CEO] CHIA SEONG FATT [SSH] | 159 | 290,765 290,765 | 11.948 11.948 |
| 02 Nov 2021 - 02 Nov 2021 | QL | EMPLOYEES PROVIDENT FUND BOARD [SSH] | -110 | 188,184 | 7.733 |
| 09 Nov 2021 - 09 Nov 2021 09 Nov 2021 - 09 Nov 2021 | RGTECH RGTECH | MR LEE THIAM WAH [SSH] MR LEE THIAM WAH [SSH] | -527 -527 | 83,349 82,822 | 15.87 15.77 |
| 03 Nov 2021 - 03 Nov 2021 | RGTECH | GLOBAL SUCCESS NETWORK SDN. BHD. [SSH] | 73,780 | 80,905 | 15.405 |
| 11 Nov 2021 - 11 Nov 2021 | RHBBANK | KUMPULAN WANG PERSARAAN (DIPERBADANKAN) [SSH] | -1,056 | 251,256 | 6.065 |
| 09 Nov 2021 - 09 Nov 2021 10 Nov 2021 - 10 Nov 2021 | RHBBANK RHBBANK | EMPLOYEES PROVIDENT FUND BOARD [SSH] KUMPULAN WANG PERSARAAN (DIPERBADANKAN) [SSH] | -1,000 -1,000 | 1,732,859 252,313 | 41.827 6.09 |
| 09 Nov 2021 - 09 Nov 2021 | RHBBANK | KUMPULAN WANG PERSARAAN (DIPERBADANKAN) [SSH] | -106 | 253,313 | 6.114 |
| | RHBBANK RHBBANK | EMPLOYEES PROVIDENT FUND BOARD [SSH] KUMPULAN WANG PERSARAAN (DIPERBADANKAN) [SSH] | -793 -74 | 1,733,859 253,419 | 41.851 6.117 |
| 08 Nov 2021 - 08 Nov 2021 08 Nov 2021 - 08 Nov 2021 | RHBBANK | KUMPULAN WANG PERSARAAN (DIPERBADANKAN) [SSH] KUMPULAN WANG PERSARAAN (DIPERBADANKAN) [SSH] | 101 | 253,419 | 6.117 |
| 08 Nov 2021 - 08 Nov 2021 08 Nov 2021 - 08 Nov 2021 05 Nov 2021 - 05 Nov 2021 | | KUMPULAN WANG PERSARAAN (DIPERBADANKAN) [SSH] | -106 | 253,312 | 6.114 |
| 08 Nov 2021 - 08 Nov 2021 05 Nov 2021 - 05 Nov 2021 09 Nov 2021 - 09 Nov 2021 | RHBBANK | | 34,861 | 1,734,652 | 41.87 6.117 |
| 08 Nov 2021 - 08 Nov 2021 05 Nov 2021 - 05 Nov 2021 09 Nov 2021 - 09 Nov 2021 05 Nov 2021 - 05 Nov 2021 | RHBBANK | EMPLOYEES PROVIDENT FUND BOARD [SSH] KI IMPLII AN WANG PERSARAAN (DIPERRADANKAN) [SSH] | -74 | 253 /10 | 0.117 |
| 08 Nov 2021 - 08 Nov 2021 05 Nov 2021 - 05 Nov 2021 09 Nov 2021 - 09 Nov 2021 | | EMPLOYEES PROVIDENT FUND BOARD [SSH] KUMPULAN WANG PERSARAAN (DIPERBADANKAN) [SSH] EMPLOYEES PROVIDENT FUND BOARD [SSH] | -74 -1,222 | 253,418 1,699,791 | 41.029 |
| 08 Nov 2021 - 08 Nov 2021 05 Nov 2021 - 05 Nov 2021 09 Nov 2021 - 09 Nov 2021 05 Nov 2021 - 05 Nov 2021 05 Nov 2021 - 05 Nov 2021 08 Nov 2021 - 08 Nov 2021 03 Nov 2021 - 03 Nov 2021 05 Nov 2021 - 05 Nov 2021 | RHBBANK RHBBANK RHBBANK RHBBANK | KUMPULAN WANG PERSARAAN (DIPERBADANKAN) [SSH] EMPLOYEES PROVIDENT FUND BOARD [SSH] KUMPULAN WANG PERSARAAN (DIPERBADANKAN) [SSH] | -1,222 101 | 1,699,791 253,492 | 6.119 |
| 08 Nov 2021 - 08 Nov 2021 05 Nov 2021 - 05 Nov 2021 09 Nov 2021 - 09 Nov 2021 05 Nov 2021 - 09 Nov 2021 05 Nov 2021 - 05 Nov 2021 08 Nov 2021 - 08 Nov 2021 03 Nov 2021 - 03 Nov 2021 05 Nov 2021 - 05 Nov 2021 02 Nov 2021 - 02 Nov 2021 | RHBBANK RHBBANK RHBBANK RHBBANK | KUMPULAN WANG PERSARAAN (DIPERBADANKAN) [SSH] EMPLOYEES PROVIDENT FUND BOARD [SSH] KUMPULAN WANG PERSARAAN (DIPERBADANKAN) [SSH] EMPLOYEES PROVIDENT FUND BOARD [SSH] | -1,222 101 187 | 1,699,791 253,492 1,701,012 | 41.811 |
| 08 Nov 2021 - 08 Nov 2021 05 Nov 2021 - 05 Nov 2021 09 Nov 2021 - 09 Nov 2021 05 Nov 2021 - 05 Nov 2021 05 Nov 2021 - 05 Nov 2021 08 Nov 2021 - 08 Nov 2021 03 Nov 2021 - 03 Nov 2021 05 Nov 2021 - 05 Nov 2021 | RHBBANK RHBBANK RHBBANK RHBBANK | KUMPULAN WANG PERSARAAN (DIPERBADANKAN) [SSH] EMPLOYEES PROVIDENT FUND BOARD [SSH] KUMPULAN WANG PERSARAAN (DIPERBADANKAN) [SSH] | -1,222 101 | 1,699,791 253,492 | 6.119 |
| 08 Nov 2021 - 08 Nov 2021 05 Nov 2021 - 05 Nov 2021 09 Nov 2021 - 09 Nov 2021 05 Nov 2021 - 09 Nov 2021 05 Nov 2021 - 05 Nov 2021 08 Nov 2021 - 08 Nov 2021 03 Nov 2021 - 03 Nov 2021 05 Nov 2021 - 05 Nov 2021 02 Nov 2021 - 02 Nov 2021 08 Nov 2021 - 08 Nov 2021 05 Nov 2021 - 08 Nov 2021 05 Nov 2021 - 08 Nov 2021 06 Nov 2021 - 08 Nov 2021 | RHBBANK RHBBANK RHBBANK RHBBANK SAPIND SAPIND SCIB | KUMPULAN WANG PERSARAAN (DIPERBADANKAN) [SSH] EMPLOYEES PROVIDENT FUND BOARD [SSH] KUMPULAN WANG PERSARAAN (DIPERBADANKAN) [SSH] EMPLOYEES PROVIDENT FUND BOARD [SSH] MR KOH KOK HOOI [SSH] MR KOH KOK HOOI [SSH] DATU HAJI MOHIDIN BIN HAJI ISHAK [DIR/CEO] | -1,222 101 187 30 10 -25 | 1,699,791 253,492 1,701,012 4,448 | 6.119 41.811 6.111 |
| 08 Nov 2021 - 08 Nov 2021 05 Nov 2021 - 05 Nov 2021 09 Nov 2021 - 09 Nov 2021 05 Nov 2021 - 09 Nov 2021 05 Nov 2021 - 05 Nov 2021 08 Nov 2021 - 08 Nov 2021 03 Nov 2021 - 03 Nov 2021 05 Nov 2021 - 0 Nov 2021 02 Nov 2021 - 0 Nov 2021 08 Nov 2021 - 08 Nov 2021 05 Nov 2021 - 08 Nov 2021 05 Nov 2021 - 08 Nov 2021 08 Nov 2021 - 08 Nov 2021 08 Nov 2021 - 08 Nov 2021 | RHBBANK RHBBANK RHBBANK RHBBANK SAPIND SAPIND | KUMPULAN WANG PERSARAAN (DIPERBADANKAN) [SSH] EMPLOYEES PROVIDENT FUND BOARD [SSH] KUMPULAN WANG PERSARAAN (DIPERBADANKAN) [SSH] EMPLOYEES PROVIDENT FUND BOARD [SSH] MR KOH KOK HOOI [SSH] MR KOH KOK HOOI [SSH] DATU HAJI MOHIDIN BIN HAJI ISHAK [DIR/CEO] MR LAU TIANG HUA [SSH] | -1,222 101 187 30 10 -25 -2,222 | 1,699,791 253,492 1,701,012 4,448 4,418 | 6.119 41.811 6.111 6.07 |
| 08 Nov 2021 - 08 Nov 2021 05 Nov 2021 - 05 Nov 2021 09 Nov 2021 - 09 Nov 2021 05 Nov 2021 - 09 Nov 2021 05 Nov 2021 - 05 Nov 2021 08 Nov 2021 - 08 Nov 2021 03 Nov 2021 - 08 Nov 2021 05 Nov 2021 - 05 Nov 2021 02 Nov 2021 - 02 Nov 2021 02 Nov 2021 - 08 Nov 2021 08 Nov 2021 - 08 Nov 2021 05 Nov 2021 - 08 Nov 2021 05 Nov 2021 - 08 Nov 2021 | RHBBANK RHBBANK RHBBANK RHBBANK RHBBANK SAPIND SAPIND SCIB SCNWOLF | KUMPULAN WANG PERSARAAN (DIPERBADANKAN) [SSH] EMPLOYEES PROVIDENT FUND BOARD [SSH] KUMPULAN WANG PERSARAAN (DIPERBADANKAN) [SSH] EMPLOYEES PROVIDENT FUND BOARD [SSH] MR KOH KOK HOOI [SSH] MR KOH KOK HOOI [SSH] DATU HAJI MOHIDIN BIN HAJI ISHAK [DIR/CEO] | -1,222 101 187 30 10 -25 | 1,699,791 253,492 1,701,012 4,448 4,418 | 6.119 41.811 6.111 6.07 |

| Notice Period is 07 November - 13 November 2021 | | | | | | |
|--|--------------------|---|------------------|-------------------------------------|------------------|--|
| Effective Change Date Stock Name | | Buyer/ Seller Name [Classification] | | No. of Shares After Trade ['000] | | |
| Lifective Change Date | Stock Name | buyer/ sener wante (classification) | ['000] Total | Total | % Held | |
| 03 Nov 2021 - 03 Nov 2021 | SCOMI | ENCIK SHAH HAKIM @ SHAHZANIM BIN ZAIN [SSH] | -20,000 | 114,672 | 10.48 | |
| 09 Nov 2021 - 10 Nov 2021 | SEM | TAN SRI DATO' SERI VINCENT TAN CHEE YIOUN [SSH] | 56 | 500,271 | 44.417 | |
| 09 Nov 2021 - 09 Nov 2021 | SHANG | ABRDN PLC (FORMERLY KNOWN AS STANDARD LIFE ABERDEEN PLC) [SSH] | -71 | 34,558 | 7.854 | |
| 09 Nov 2021 - 09 Nov 2021 09 Nov 2021 - 09 Nov 2021 | SHANG | ABERDEEN ASSET MANAGEMENT PLC [SSH] ABRDN ASIA LIMITED (FORMERLY KNOWN AS ABERDEEN STANDARD INVEST- | -71 -71 | 34,558 27,907 | 7.854 6.343 | |
| 051404 2021 - 051404 2021 | SHANG | MENTS (ASIA) LIMITED [SSH] | -71 | 27,507 | 0.545 | |
| 05 Nov 2021 - 05 Nov 2021 | SHANG | ABERDEEN ASSET MANAGEMENT PLC [SSH] | -159 | 34,629 | 7.87 | |
| 05 Nov 2021 - 05 Nov 2021 | SHANG | ABRDN PLC (FORMERLY KNOWN AS STANDARD LIFE ABERDEEN PLC) [SSH] ABRDN ASIA LIMITED (FORMERLY KNOWN AS ABERDEEN STANDARD INVEST- | -159 | 34,629 27,978 | 7.87 | |
| 05 Nov 2021 - 05 Nov 2021 | SHANG | MENTS (ASIA) LIMITED [SSH] | -159 | 27,976 | 6.359 | |
| 01 Nov 2021 - 01 Nov 2021 | SHANG | ABRDN PLC (FORMERLY KNOWN AS STANDARD LIFE ABERDEEN PLC) [SSH] | -20 | 34,799 | 7.909 | |
| 11 Nov 2021 - 11 Nov 2021 | SHL | DATO: SRI IR. YAP CHONG LEE [SSH] | -1,000 | 94,152 | 38.886 | |
| 11 Nov 2021 - 11 Nov 2021 10 Nov 2021 - 10 Nov 2021 | SHL | DATO' SRI IR. YAP CHONG LEE [DIR/CEO] DATO' SRI IR. YAP CHONG LEE [DIR/CEO] | -1,000 -39 | 94,152 95,152 | 38.886 39.299 | |
| 10 Nov 2021 - 10 Nov 2021 | SHL | DATO' SRI IR. YAP CHONG LEE [SSH] | -39 | 95,152 | 39.299 | |
| 09 Nov 2021 - 09 Nov 2021 | SIME | EMPLOYEES PROVIDENT FUND BOARD [SSH] | -634 | 595,696 | 8.757 | |
| 08 Nov 2021 - 08 Nov 2021 | SIME | EMPLOYEES PROVIDENT FUND BOARD [SSH] | -1,725 | 596,330 | 8.766 | |
| 09 Nov 2021 - 09 Nov 2021 | SIME | KUMPULAN WANG PERSARAAN (DIPERBADANKAN) [SSH] | 691 | 491,245 | 7.221 | |
| 05 Nov 2021 - 05 Nov 2021 | SIME | EMPLOYEES PROVIDENT FUND BOARD [SSH] | -1,122 | 598,055 | 8.792 | |
| 03 Nov 2021 - 03 Nov 2021 02 Nov 2021 - 02 Nov 2021 | SIME | EMPLOYEES PROVIDENT FUND BOARD [SSH] EMPLOYEES PROVIDENT FUND BOARD [SSH] | -3,000 -916 | 599,177 602,177 | 8.808 8.852 | |
| 09 Nov 2021 - 09 Nov 2021 | SIMEPLT | EMPLOYEES PROVIDENT FUND BOARD [SSH] | -223 | 1,116,475 | 16.144 | |
| 05 Nov 2021 - 08 Nov 2021 | SIMEPLT | EMPLOYEES PROVIDENT FUND BOARD [SSH] | -1,528 | 1,116,698 | 16.147 | |
| 03 Nov 2021 - 03 Nov 2021 | SIMEPLT | EMPLOYEES PROVIDENT FUND BOARD [SSH] | -338 | 1,118,226 | 16.17 | |
| 05 Nov 2021 - 05 Nov 2021 | SIMEPLT | KUMPULAN WANG PERSARAAN (DIPERBADANKAN) [SSH] | 942 | 450,389 | 6.512 | |
| 02 Nov 2021 - 02 Nov 2021 | SIMEPLT | EMPLOYEES PROVIDENT FUND BOARD [SSH] | -108 | 1,118,564 | 16.174 | |
| 03 Nov 2021 - 03 Nov 2021 | SIMEPLT | KUMPULAN WANG PERSARAAN (DIPERBADANKAN) [SSH] | 45 | 449,447 | 6.499 | |
| 09 Nov 2021 - 09 Nov 2021 | SIMEPROP | EMPLOYEES PROVIDENT FUND BOARD [SSH] | 682 | 621,566 | 9.139 | |
| 08 Nov 2021 - 08 Nov 2021 02 Nov 2021 - 02 Nov 2021 | SIMEPROP | EMPLOYEES PROVIDENT FUND BOARD [SSH] EMPLOYEES PROVIDENT FUND BOARD [SSH] | -33 800 | 620,884 | 9.129 | |
| 08 Nov 2021 - 08 Nov 2021 | SKPRES | KUMPULAN WANG PERSARAAN (DIPERBADANKAN) [SSH] | -209 | 147,848 | 9.463 | |
| 05 Nov 2021 - 05 Nov 2021 | SKPRES | KUMPULAN WANG PERSARAAN (DIPERBADANKAN) [SSH] | -75 | 148,057 | 9.477 | |
| 11 Nov 2021 - 11 Nov 2021 | SLP | MR KHAW SEANG CHUAN [DIR/CEO] | 100 | 178,786 | 56.4 | |
| 11 Nov 2021 - 11 Nov 2021 | SLP | MR KHAW SEANG CHUAN [SSH] | 100 | 178,786 | 56.4 | |
| 08 Nov 2021 - 10 Nov 2021 | SMILE | DATO DR. WONG RUEN YUAN [DIR/CEO] | 100 | 130,591 | 52.152 | |
| 08 Nov 2021 - 10 Nov 2021 | SMILE | DATO DR. WONG RUEN YUAN [SSH] | 100 | 130,491 | 52.152 | |
| 08 Nov 2021 - 10 Nov 2021 | SMILE | DATIN WONG CHIEN YUE [DIR/CEO] | 100 | 130,246 | 51.974 | |
| 08 Nov 2021 - 10 Nov 2021 08 Nov 2021 - 10 Nov 2021 | SMILE | DATIN WONG CHIEN YUE [SSH] SMILE-LINK RESOURCES (M) SDN BHD [SSH] | 100 | 130,246 | 51.974 45.235 | |
| 03 Nov 2021 - 05 Nov 2021 | SMILE | DATO DR. WONG RUEN YUAN [DIR/CEO] | 70 | 113,269 | 52.112 | |
| 03 Nov 2021 - 05 Nov 2021 | SMILE | DATO DR. WONG RUEN YUAN [SSH] | 70 | 130,391 | 52.112 | |
| 03 Nov 2021 - 05 Nov 2021 | SMILE | DATIN WONG CHIEN YUE [SSH] | 70 | 130,146 | 51.974 | |
| 03 Nov 2021 - 05 Nov 2021 | SMILE | DATIN WONG CHIEN YUE [DIR/CEO] | 70 | 130,146 | 51.974 | |
| 03 Nov 2021 - 05 Nov 2021 | SMILE | SMILE-LINK RESOURCES (M) SDN BHD [SSH] | 50 | 113,169 | 45.195 | |
| 12 Nov 2021 - 12 Nov 2021 | SOLUTN | DATO' DR MOHD NAZLEE BIN KAMAL [DIR/CEO] | 200 | 2,396 | 0.545 | |
| 09 Nov 2021 - 09 Nov 2021 | SPSETIA | EMPLOYEES PROVIDENT FUND BOARD [SSH] | -1,331 | 226,608 | 5.571 | |
| 10 Nov 2021 - 10 Nov 2021 | SPSETIA | KUMPULAN WANG PERSARAAN (DIPERBADANKAN) [SSH] | -371 | 410,034 | 10.079 | |
| 08 Nov 2021 - 08 Nov 2021 05 Nov 2021 - 05 Nov 2021 | SPSETIA SPSETIA | EMPLOYEES PROVIDENT FUND BOARD [SSH] EMPLOYEES PROVIDENT FUND BOARD [SSH] | -2,000 -1,649 | 227,938 | 5.603 5.652 | |
| 08 Nov 2021 - 08 Nov 2021 | SPSETIA | KUMPULAN WANG PERSARAAN (DIPERBADANKAN) [SSH] | -439 | 410,404 | 10.088 | |
| 03 Nov 2021 - 03 Nov 2021 | SPSETIA | EMPLOYEES PROVIDENT FUND BOARD [SSH] | -1,818 | 231,587 | 5.693 | |
| 05 Nov 2021 - 05 Nov 2021 | SPSETIA | KUMPULAN WANG PERSARAAN (DIPERBADANKAN) [SSH] | -270 | 410,843 | 10.099 | |
| 02 Nov 2021 - 02 Nov 2021 | SPSETIA | EMPLOYEES PROVIDENT FUND BOARD [SSH] | -3,143 | 233,405 | 5.738 | |
| 08 Nov 2021 - 08 Nov 2021 | STELLA | MARIAH BINTI SHAMSUDIN [SSH] | 15,000 | 15,000 | 22.388 | |
| 08 Nov 2021 - 08 Nov 2021 | STELLA | HISHAM BIN AINI [SSH] | 15,000 | 15,000 | 22.388 | |
| 08 Nov 2021 - 08 Nov 2021 08 Nov 2021 - 08 Nov 2021 | STELLA | NOVA PREMIUM SDN BHD [SSH] MUSTAZA BIN MUSA [SSH] | 15,000 15,000 | 15,000 | 22.388 | |
| 08 Nov 2021 - 08 Nov 2021 | STELLA | DATO' MOHAMAD HASLAH BIN MOHAMAD AMIN [SSH] | 1,000 | 6,417 | 9.577 | |
| 08 Nov 2021 - 08 Nov 2021 | STELLA | DATO' MOHAMAD HASLAH BIN MOHAMAD AMIN [DIR/CEO] | 1,000 | 6,417 | 9.577 | |
| 08 Nov 2021 - 08 Nov 2021 | STELLA | DATO' IR TAN GEE SWAN @ TAN SUAN CHING [DIR/CEO] | -16,000 | 3,213 | 4.795 | |
| 08 Nov 2021 - 08 Nov 2021 | STELLA | WESTIARA DEVELOPMENT SDN BHD [SSH] | -16,000 | | | |
| 08 Nov 2021 - 08 Nov 2021 | STELLA | ABDUL AZIZ BIN ISA [SSH] | -16,000 | | | |
| 08 Nov 2021 - 08 Nov 2021 | STELLA | RAYA KASTURI SDN BHD [SSH] | -16,000 | | | |
| 08 Nov 2021 - 08 Nov 2021 | STELLA | NORBAIZURA BINTI YADZID [SSH] | -16,000 | 140.000 | 40.045 | |
| 11 Nov 2021 - 11 Nov 2021 11 Nov 2021 - 11 Nov 2021 | STRAITS | DATO' SRI HO KAM CHOY [SSH] DATO' SRI HO KAM CHOY [DIR/CEO] | 80 | 140,908 | 18.047 18.047 | |
| 10 Nov 2021 - 11 Nov 2021 | STRAITS | DATO'SRI HO KAM CHOY [DIR/CEO] | 130 | 140,908 | 18.047 | |
| 10 Nov 2021 - 10 Nov 2021 | STRAITS | DATO'SRI HO KAM CHOY [DIR/CEO] | 130 | 140,828 | 18.037 | |
| 09 Nov 2021 - 09 Nov 2021 | STRAITS | DATO' SRI HO KAM CHOY [SSH] | 390 | 140,698 | 18.025 | |
| 09 Nov 2021 - 09 Nov 2021 | STRAITS | DATO' SRI HO KAM CHOY [DIR/CEO] | 390 | 140,698 | 18.025 | |
| 09 Nov 2021 - 09 Nov 2021 | SUNREIT | EMPLOYEES PROVIDENT FUND BOARD [SSH] | 33 | 526,076 | 15.36 | |
| 08 Nov 2021 - 08 Nov 2021 | SUNREIT | EMPLOYEES PROVIDENT FUND BOARD [SSH] | 300 | 526,040 | 15.36 | |
| 02 Nov 2021 - 02 Nov 2021 | SUNREIT | EMPLOYEES PROVIDENT FUND BOARD [SSH] | 50 | 525,740 | 15.35 | |
| 05 Nov 2021 - 05 Nov 2021 02 Nov 2021 - 02 Nov 2021 | SUNWAY | EMPLOYEES PROVIDENT FUND BOARD [SSH] EMPLOYEES PROVIDENT FUND BOARD [SSH] | -16 -207 | 413,282 413,298 | 8.45 8.45 | |
| 02 Nov 2021 - 02 Nov 2021 09 Nov 2021 - 10 Nov 2021 | SYMLIFE | TAN SRI DATO' SERI TAN KING TAI @ TAN KHOON HAI [DIR/CEO] | 1,358 | 1,358 | 0.19 | |
| 09 Nov 2021 - 09 Nov 2021 | TAKAFUL | EMPLOYEES PROVIDENT FUND BOARD [SSH] | -906 | 86,890 | 10.398 | |
| 08 Nov 2021 - 08 Nov 2021 | TAKAFUL | EMPLOYEES PROVIDENT FUND BOARD [SSH] | -653 | 87,796 | 10.507 | |
| 05 Nov 2021 - 05 Nov 2021 | TAKAFUL | EMPLOYEES PROVIDENT FUND BOARD [SSH] | -241 | 88,449 | 10.585 | |
| 03 Nov 2021 - 03 Nov 2021 | TAKAFUL | EMPLOYEES PROVIDENT FUND BOARD [SSH] | -165 | 88,690 | 10.614 | |
| 02 Nov 2021 - 02 Nov 2021 | TAKAFUL | EMPLOYEES PROVIDENT FUND BOARD [SSH] | -1,241 | 88,855 | 10.633 | |
| 09 Nov 2021 - 09 Nov 2021 | TAMBUN | MR TEH KIAK SENG [SSH] | 1,000 | 198,161 | | |
| 09 Nov 2021 - 09 Nov 2021 | TAMBUN | MR TEH KIAK SENG [DIR/CEO] | 1,000 | 198,161 | 45.53 | |
| 03 Nov 2021 - 05 Nov 2021 | TASHIN | MR LEE MENG YIM [SSH] | 299 | 115,960 | 33.227 | |
| 10 Nov 2021 - 10 Nov 2021 09 Nov 2021 - 09 Nov 2021 | TAWIN | MR TAN POO CHUAN [DIR/CEO] EMPLOYEES PROVIDENT FUND BOARD [SSH] | 5,000 -464 | 63,265 956,718 | 4.633 16.71 | |
| 09 Nov 2021 - 09 Nov 2021 08 Nov 2021 - 08 Nov 2021 | TENAGA | EMPLOYEES PROVIDENT FUND BOARD [SSH] EMPLOYEES PROVIDENT FUND BOARD [SSH] | -562 | 956,718 | 16.71 | |
| 05 Nov 2021 - 05 Nov 2021 | TENAGA | EMPLOYEES PROVIDENT FUND BOARD [SSH] | -300 | 957,743 | 16.73 | |
| Disalsims on The Information | | A | : | The : f- | | |

| Effective Change Date Stock Name | | Buyer/ Seller Name [Classification] | Bought / (Sold) ['000] | No. of Shares After Trade ['000] | |
|---|-----------------------------------|---|------------------------------|--|----------------------|
| | | | Total | Total | % He |
| 03 Nov 2021 - 03 Nov 2021 | TENAGA | EMPLOYEES PROVIDENT FUND BOARD [SSH] | -500 | 958,043 | 16.73 |
| 02 Nov 2021 - 02 Nov 2021 | TENAGA | EMPLOYEES PROVIDENT FUND BOARD [SSH] | -1,300 | 958,543 | 16.74 |
| | | | | _ | _ |
| 10 Nov 2021 - 10 Nov 2021 | TIGER | DATIN SEK CHIAN NEE [SSH] | 5,688 | 392,051 | 15.25 |
| 10 Nov 2021 - 10 Nov 2021 | TIGER | DATO' TAN WEI LIAN [DIR/CEO] | 5,688 | 392,051 | 15.25 |
| 10 Nov 2021 - 10 Nov 2021 | TIGER | MISS TAN LEE CHIN [DIR/CEO] | 5,688 | 392,051 | 15.25 |
| 10 Nov 2021 - 10 Nov 2021 | TIGER | DATIN SEK CHIAN NEE [DIR/CEO] | 5,688 | 392,051 | 15.25 |
| 10 Nov 2021 - 10 Nov 2021 | TIGER | MISS TAN LEE CHIN [SSH] | 5,688 | 392,051 | 15.25 |
| 10 Nov 2021 - 10 Nov 2021 | TIGER | DATO' TAN WEI LIAN [SSH] | 5,688 | 392,051 | 15.25 |
| 08 Nov 2021 - 08 Nov 2021 | TIGER | DATO' TAN WEI LIAN [DIR/CEO] | 446 | 386,362 | 15.03 |
| 08 Nov 2021 - 08 Nov 2021 | TIGER | DATIN SEK CHIAN NEE [SSH] | 446 | 386,362 | 15.03 |
| 08 Nov 2021 - 08 Nov 2021 | TIGER | DATIN SEK CHIAN NEE [DIR/CEO] | 446 | 386,362 | 15.03 |
| 08 Nov 2021 - 08 Nov 2021 | TIGER | MISS TAN LEE CHIN [DIR/CEO] | 446 | 386,362 | 15.03 |
| 08 Nov 2021 - 08 Nov 2021 | TIGER | MISS TAN LEE CHIN [SSH] | 446 | 386,362 | 15.03 |
| 08 Nov 2021 - 08 Nov 2021 | TIGER | DATO' TAN WEI LIAN [SSH] | 446 | 386,362 | 15.03 |
| 05 Nov 2021 - 05 Nov 2021 | TIGER | DATIN SEK CHIAN NEE [DIR/CEO] | 406 | 385,917 | 15.01 |
| | + | | | - | + |
| 05 Nov 2021 - 05 Nov 2021 | TIGER | DATO' TAN WEI LIAN [SSH] | 406 | 385,917 | 15.01 |
| 05 Nov 2021 - 05 Nov 2021 | TIGER | MISS TAN LEE CHIN [SSH] | 406 | 385,917 | 15.01 |
| 05 Nov 2021 - 05 Nov 2021 | TIGER | DATO' TAN WEI LIAN [DIR/CEO] | 406 | 385,917 | 15.01 |
| 05 Nov 2021 - 05 Nov 2021 | TIGER | MISS TAN LEE CHIN [DIR/CEO] | 406 | 385,917 | 15.01 |
| 05 Nov 2021 - 05 Nov 2021 | TIGER | DATIN SEK CHIAN NEE [SSH] | 406 | 385,917 | 15.01 |
| 09 Nov 2021 - 09 Nov 2021 | TIMECOM | EMPLOYEES PROVIDENT FUND BOARD [SSH] | 80 | 204,196 | 11.18 |
| 08 Nov 2021 - 08 Nov 2021 | TIMECOM | EMPLOYEES PROVIDENT FUND BOARD [SSH] | 40 | 204,116 | 11.18 |
| 05 Nov 2021 - 05 Nov 2021 | TIMECOM | EMPLOYEES PROVIDENT FUND BOARD [SSH] | 130 | 204,076 | 11.17 |
| 08 Nov 2021 - 08 Nov 2021 | TIMECOM | KUMPULAN WANG PERSARAAN (DIPERBADANKAN) ("KWAP") [SSH] | 50 | 93,509 | 5.122 |
| | | | | | _ |
| 02 Nov 2021 - 02 Nov 2021 | TIMECOM | EMPLOYEES PROVIDENT FUND BOARD [SSH] | 820 | 203,946 | 11.17 |
| 09 Nov 2021 - 09 Nov 2021 | TM | EMPLOYEE PROVIDENT FUND BOARD (EPF BOARD) [SSH] | -466 | 685,382 | 18.16 |
| 08 Nov 2021 - 08 Nov 2021 | TM | EMPLOYEE PROVIDENT FUND BOARD (EPF BOARD) [SSH] | -1,873 | 685,848 | 18.17 |
| 09 Nov 2021 - 09 Nov 2021 | TM | KUMPULAN WANG PERSARAAN (DIPERBADANKAN) [SSH] | 150 | 385,423 | 10.21 |
| 05 Nov 2021 - 05 Nov 2021 | TM | EMPLOYEE PROVIDENT FUND BOARD (EPF BOARD) [SSH] | 247 | 687,721 | 18.22 |
| 08 Nov 2021 - 08 Nov 2021 | TM | KUMPULAN WANG PERSARAAN (DIPERBADANKAN) [SSH] | 334 | 385,273 | 10.20 |
| 03 Nov 2021 - 03 Nov 2021 | TM | EMPLOYEE PROVIDENT FUND BOARD (EPF BOARD) [SSH] | 1,389 | 687,474 | 18.2 |
| | | | | - | + |
| 02 Nov 2021 - 02 Nov 2021 | TM | EMPLOYEE PROVIDENT FUND BOARD (EPF BOARD) [SSH] | 3,000 | 686,085 | 18.18 |
| 09 Nov 2021 - 09 Nov 2021 | TOCEAN | TAN SRI DATO' SURIN UPATKOON [SSH] | 12,000 | 12,000 | 18.43 |
| 09 Nov 2021 - 09 Nov 2021 | TOPGLOV | EMPLOYEES PROVIDENT FUND BOARD [SSH] | -500 | 498,068 | 6.22 |
| 18 Feb 2021 - 18 Feb 2021 | TOYOVEN | ENG LIAN ENTERPRISE SDN. BHD. [SSH] | | 16,479 | 15.4 |
| 09 Nov 2021 - 09 Nov 2021 | UMW | EMPLOYEES PROVIDENT FUND BOARD [SSH] | -1 | 149,261 | 12.77 |
| 03 Nov 2021 - 03 Nov 2021 | UMW | EMPLOYEES PROVIDENT FUND BOARD [SSH] | -60 | 149,263 | 12.7 |
| 02 Nov 2021 - 02 Nov 2021 | UMW | EMPLOYEES PROVIDENT FUND BOARD [SSH] | -43 | 149,322 | 12.78 |
| | | | | | - |
| 09 Nov 2021 - 09 Nov 2021 | UOADEV | EMPLOYEES PROVIDENT FUND BOARD ("EPF BOARD") [SSH] | 50 | 242,116 | 10.40 |
| 08 Nov 2021 - 08 Nov 2021 | UOADEV | EMPLOYEES PROVIDENT FUND BOARD ("EPF BOARD") [SSH] | 208 | 242,067 | 10.40 |
| 08 Nov 2021 - 08 Nov 2021 | UOAREIT | EMPLOYEES PROVIDENT FUND BOARD ("EPF BOARD") [SSH] | 67 | 65,886 | 9.752 |
| 05 Nov 2021 - 05 Nov 2021 | UOAREIT | EMPLOYEES PROVIDENT FUND BOARD ("EPF BOARD") [SSH] | 45 | 65,820 | 9.742 |
| 03 Nov 2021 - 03 Nov 2021 | UOAREIT | EMPLOYEES PROVIDENT FUND BOARD ("EPF BOARD") [SSH] | 59 | 65,774 | 9.736 |
| 09 Nov 2021 - 09 Nov 2021 | UTDPLT | EMPLOYEES PROVIDENT FUND BOARD [SSH] | -163 | 51,723 | 12.47 |
| 10 Nov 2021 - 10 Nov 2021 | UTDPLT | DATO' JEREMY DEREK CAMPBELL DIAMOND [DIR/CEO] | 5 | 744 | 0.18 |
| 09 Nov 2021 - 09 Nov 2021 | UTDPLT | MR AHMAD RIZA BASIR [DIR/CEO] | 4 | 210 | 0.05 |
| 08 Nov 2021 - 08 Nov 2021 | UTDPLT | | -58 | | 12.50 |
| | | EMPLOYEES PROVIDENT FUND BOARD [SSH] | | 51,886 | - |
| 05 Nov 2021 - 05 Nov 2021 | UTDPLT | EMPLOYEES PROVIDENT FUND BOARD [SSH] | -65 | 51,944 | 12.5 |
| 03 Nov 2021 - 03 Nov 2021 | UTDPLT | EMPLOYEES PROVIDENT FUND BOARD [SSH] | -46 | 52,009 | 12.5 |
| 01 Nov 2021 - 02 Nov 2021 | UTDPLT | EMPLOYEES PROVIDENT FUND BOARD [SSH] | -44 | 52,055 | 12.5 |
| 10 Nov 2021 - 10 Nov 2021 | VITROX | YEOH SHIH HOONG [DIR/CEO] | -40 | 48,325 | 10.2 |
| 10 Nov 2021 - 10 Nov 2021 | VITROX | YEOH SHIH HOONG [SSH] | -40 | 48,325 | 10.2 |
| 12 Nov 2021 - 12 Nov 2021 | VS | MR CHONG CHIN SIONG [DIR/CEO] | 50 | 650 | 0.01 |
| 09 Nov 2021 - 09 Nov 2021 | VS | EMPLOYEES PROVIDENT FUND BOARD [SSH] | 124 | 199,227 | 5.22 |
| 08 Nov 2021 - 08 Nov 2021 | VS | EMPLOYEES PROVIDENT FUND BOARD [SSH] | 300 | 199,103 | 5.21 |
| 05 Nov 2021 - 05 Nov 2021 | VS | | 800 | _ | 5.20 |
| | | EMPLOYEES PROVIDENT FUND BOARD [SSH] | | 198,803 | - |
| 08 Nov 2021 - 08 Nov 2021 | VS | KUMPULAN WANG PERSARAAN [SSH] | -700 | 348,520 | 9.13 |
| 03 Nov 2021 - 03 Nov 2021 | VS | EMPLOYEES PROVIDENT FUND BOARD [SSH] | -318 | 198,003 | 5.18 |
| 05 Nov 2021 - 05 Nov 2021 | VS | KUMPULAN WANG PERSARAAN [SSH] | -747 | 349,220 | 9.15 |
| 02 Nov 2021 - 02 Nov 2021 | VS | EMPLOYEES PROVIDENT FUND BOARD [SSH] | 1,596 | 198,320 | 5.19 |
| 2 Nov 2021 - 12 Nov 2021 | VS-WB | MR CHONG CHIN SIONG [DIR/CEO] | 500 | 620 | 0.08 |
| 09 Nov 2021 - 10 Nov 2021 | VS-WB | MR BEH CHERN WEI [DIR/CEO] | 460 | 36,255 | 4.76 |
| 09 Nov 2021 - 09 Nov 2021 | VS-WB | DATUK BEH KIM LING [DIR/CEO] | -2,100 | 107,282 | 14.0 |
| 05 Nov 2021 - 08 Nov 2021 | VS-WB | MR BEH CHERN WEI [DIR/CEO] | 1,317 | 35,795 | 4.7 |
| 10 Nov 2021 - 10 Nov 2021 | WCEHB | MR TANG KING HUA [DIR/CEO] | 700 | 1,050 | 0.03 |
| | | | | | - |
| 05 Nov 2021 - 05 Nov 2021 | WCEHB | TAN SRI DATO' SURIN UPATKOON [SSH] | 3,000 | 778,697 | 27.5 |
| 10 Nov 2021 - 10 Nov 2021 | WCEHB-PA | MR TANG KING HUA [DIR/CEO] | 700 | | |
| 08 Nov 2021 - 08 Nov 2021 | WIDAD | TAN SRI MUHAMMAD IKMAL OPAT BIN ABDULLAH [SSH] | 10,000 | 1,459,417 | 53.3 |
| 05 Nov 2021 - 05 Nov 2021 | WIDAD | TAN SRI MUHAMMAD IKMAL OPAT BIN ABDULLAH [SSH] | 10,000 | 1,449,417 | 52.9 |
| 09 Nov 2021 - 09 Nov 2021 | WPRTS | EMPLOYEES PROVIDENT FUND BOARD [SSH] | 600 | 217,029 | 6.36 |
| 08 Nov 2021 - 08 Nov 2021 | WPRTS | EMPLOYEES PROVIDENT FUND BOARD [SSH] | 130 | 216,429 | 6.34 |
| 05 Nov 2021 - 05 Nov 2021 | WPRTS | EMPLOYEES PROVIDENT FUND BOARD [SSH] | 69 | 216,299 | 6.34 |
| 03 Nov 2021 - 03 Nov 2021 | WPRTS | EMPLOYEES PROVIDENT FUND BOARD [SSH] | 145 | 216,229 | 6.34 |
| | | | 170 | | _ |
| 02 Nov 2021 - 02 Nov 2021 | WPRTS | EMPLOYEES PROVIDENT FUND BOARD [SSH] | | 216,084 | 6.33 |
| 11 Nov 2021 - 11 Nov 2021 | WZSATU | DATUK ABDUL GHANI BIN ABDULLAH [SSH] | 1,669 | 38,581 | 5.13 |
| 0 Nov 2021 - 10 Nov 2021 | YBS | MUSHARAKA TECH VENTURE SDN BHD [SSH] | -80 | 20,050 | 8.12 |
| 10 Nov 2021 - 10 Nov 2021 | YBS | DATO DR PAHAMIN AB RAJAB [DIR/CEO] | -500 | 6,500 | 2.63 |
| 05 Nov 2021 - 08 Nov 2021 | YBS | MUSHARAKA TECH VENTURE SDN BHD [SSH] | -290 | 20,130 | 8.15 |
| 09 Nov 2021 - 09 Nov 2021 | YINSON | EMPLOYEES PROVIDENT FUND BOARD [SSH] | 340 | 159,731 | 14.9 |
| | | | | | + |
| 10 Nov 2021 - 10 Nov 2021 | YINSON | KUMPULAN WANG PERSARAAN (DIPERBADANKAN) [SSH] | -300 | 105,809 | 9.93 |
| 08 Nov 2021 - 08 Nov 2021 | YINSON | EMPLOYEES PROVIDENT FUND BOARD [SSH] | -526 | 159,391 | 14.9 |
| | YINSON | KUMPULAN WANG PERSARAAN (DIPERBADANKAN) [SSH] | -290 | 106,109 | 9.96 |
| 09 Nov 2021 - 09 Nov 2021 | | EMPLOYEES PROVIDENT FUND BOARD [SSH] | -164 | 159,917 | 15.0 |
| | YINSON | Elin Edites i Novidenti i dita borina (sori) | -104 | 135,517 | |
| 05 Nov 2021 - 05 Nov 2021 | YINSON | KUMPULAN WANG PERSARAAN (DIPERBADANKAN) [SSH] | 484 | 106,399 | 9.99 |
| 05 Nov 2021 - 05 Nov 2021 08 Nov 2021 - 08 Nov 2021 | | KUMPULAN WANG PERSARAAN (DIPERBADANKAN) [SSH] | | 106,399 | - |
| 05 Nov 2021 - 05 Nov 2021 08 Nov 2021 - 08 Nov 2021 05 Nov 2021 - 05 Nov 2021 | YINSON | KUMPULAN WANG PERSARAAN (DIPERBADANKAN) [SSH] KUMPULAN WANG PERSARAAN (DIPERBADANKAN) [SSH] | 484 176 | 106,399 105,915 | 9.94 |
| 05 Nov 2021 - 05 Nov 2021 08 Nov 2021 - 08 Nov 2021 05 Nov 2021 - 05 Nov 2021 02 Nov 2021 - 02 Nov 2021 | YINSON YINSON YINSON | KUMPULAN WANG PERSARAAN (DIPERBADANKAN) [SSH] KUMPULAN WANG PERSARAAN (DIPERBADANKAN) [SSH] EMPLOYEES PROVIDENT FUND BOARD [SSH] | 484 176 337 | 106,399 105,915 160,081 | 9.99 9.94 15.0 |
| 05 Nov 2021 - 05 Nov 2021 08 Nov 2021 - 08 Nov 2021 05 Nov 2021 - 05 Nov 2021 02 Nov 2021 - 02 Nov 2021 08 Nov 2021 - 08 Nov 2021 | YINSON YINSON YINSON YTL | KUMPULAN WANG PERSARAAN (DIPERBADANKAN) [SSH] KUMPULAN WANG PERSARAAN (DIPERBADANKAN) [SSH] EMPLOYEES PROVIDENT FUND BOARD [SSH] EMPLOYEES PROVIDENT FUND BOARD [SSH] | 484 176 337 -500 | 106,399 105,915 160,081 684,501 | 9.94 15.0 6.24 |
| 09 Nov 2021 - 09 Nov 2021 05 Nov 2021 - 05 Nov 2021 08 Nov 2021 - 08 Nov 2021 05 Nov 2021 - 05 Nov 2021 02 Nov 2021 - 02 Nov 2021 08 Nov 2021 - 08 Nov 2021 05 Nov 2021 - 05 Nov 2021 | YINSON YINSON YINSON | KUMPULAN WANG PERSARAAN (DIPERBADANKAN) [SSH] KUMPULAN WANG PERSARAAN (DIPERBADANKAN) [SSH] EMPLOYEES PROVIDENT FUND BOARD [SSH] | 484 176 337 | 106,399 105,915 160,081 | 9.94 |

EMPLOYEES PROVIDENT FUND BOARD [SSH]

Disclaimer: The Information in Insider Activity is extracted from www.shareinvestor.com/fundamental/insider trades. The information on this page is provided as a service to readers. It does not constitute financial advice and/or any investment recommendations. We assume no liability for damages resulting from or arising out of the use of such information. Whilst every effort is made to ensure accuracy, the information presented is not the official record of shareholder filings. Readers are advised to read the original filings on the Bursa Malaysia website at www.bursamalaysia.com

03 Nov 2021 - 03 Nov 2021









AirAsia Group **Berhad**

On behalf of the Board of AirAsia Group Berhad (AIRASIA), RHBIB wishes to announce that the Board has today, fixed the Exercise Price of

the Warrants at RM1.00 each, being the lower of:

(a) RM1.00 per Warrant; or (b) RM1.41 per Warrant, being an amount equivalent to approximately 20% premium to the 30day Volume-Weighted Average Price of AirAsia Group Berhad Shares up to and including 17 November 2021, being the last trading date prior to the announcement of the Entitlement Date, of RM1.1763.





Boustead Holdings Berhad

Boustead Holdings Berhad

The Board of Boustead Holdings Berhad (BSTEAD) is pleased to announce that on 18 November 2021, the Company entered into a Memorandum of Understanding with Sinohydro Bureau 9 Co., Ltd. International Company. The salient terms of the Memorandum Of Understanding is to provide the framework for any future binding agreement regarding the collaboration to develop land base solar farm in Boustead Holdings Berhad Group's available land and floating solar to boost the country's renewable energy. Potential creation of ecosystem of energy independence with roof-top solar business for commercial building, factory and residential. In this proposal, Boustead Holdings Berhad will become the power supplier that has the right to sell electricity to the grid and/or directly to the public or commercial spaces. Malaysia being the third largest photovoltaic cell producer in the world, Boustead Holdings Berhad Group would like to explore solar manufacturing whereby, Boustead Holdings Berhad Group to become a manufacturer to produce photovoltaic products and Sinohydro Bureau 9 Co. Ltd. International Company will collaborate as strategic technology and marketing partner.



HSS Engineers Berhad

HSS Engineers Berhad (HSSEB) wishes to announce that on 18 November 2021, HSS Integrated Sdn Bhd, an associate of HSS Engineers

Berhad, has accepted a Letter of Award from Malaysia Airports Holdings Berhad confirming the appointment of HSS Integrated Sdn Bhd as the Lead Consultant (Civil & Structural Engineer) for the Preparation, Submission and Approval for the Amendment to the Master Layout Plan of Lapangan Terbang Sultan Abdul Aziz Shah and the Subsequent Infrastructure Works and Associate Works for Malaysia Airports Sdn. Bhd. The contract value is RM2,797,184.90 (inclusive of 6% Sales and Services Tax) for a contract period of 14 months commencing from 22 November 2021.



10IMENSION

iDimension Consolidated Berhad

The Board of Directors of iDimension Consolidated Bhd (IDMENSN) wishes to announce that iDimension Systems Sdn. Bhd., a wholly-owned subsidiary of the Company had on 12 November 2021 entered into a contract with Kossan Rubber Industries Berhad to act as the system implementer for their Enterprise Resource Planning Project using Microsoft Dynamics 365 Finance & Operations. The value of the contract is RM21,375,000 for a duration of 28 months, commencing from 22 November 2021.



Kejuruteraan Asastera Berhad

The Board of Directors of Kejuruteraan Asastera Berhad (KAB) is pleased to announce that KAB Gree Solar Thai Co., Ltd. and Energy Optimisation

(Thailand) Co., Ltd., indirect subsidiaries of Kejuruteraan Asastera Berhad had secured three (3) new solar systems projects for Grid Connected Photovoltaic solar systems with an estimated aggregate capacity of 4,537 kilowatt-peak in Thailand through six (6) Power Purchase Agreements to be entered by the indirect subsidiaries of Kejuruteraan Asastera Berhad with Aapico Ayutthaya Group of Companies, Great Glove (Thailand) Co., Ltd. and Volcano Tec Thailand Co., Ltd. with total estimated value of RM55,718,477.00.



KPJ Healthcare Berhad

The Board of Directors of KPJ Healthcare Berhad (KPJ) wishes to announce that Kumpulan Perubatan (Johor) Sdn Bhd had on 15 November 2021 entered

into a Share Sale Agreement with the Purchaser, Haji Zainal Abidin Bin Lajat for the disposal of 65% equity shareholding of Teraju Farma Sdn Bhd amounting to Nine Hundred Seventy Five Thousand in Teraju Farma Sdn Bhd at a total cash consideration of One Million Five Hundred Sixty Thousand (RM1,560,000.00) ("Purchase Price") only subject to the terms and conditions as contained in the Share Sale Agreement. As a result of the Disposal, Teraju Farma Sdn Bhd will cease to be a subsidiary of KPJ Healthcare Berhad.



Over 5 trading days



ShareInvestor WebPro (www.shareinvestor.com/my)

1. Price > Stock Prices

2. Select Market: NASDAQ / NYSE / IDX / SET / HKEX / SGX (One bourse at a time)

3. select Stocks Tab

4. select Ranking Top Gainers or Top Losers (Over 5 Trading Days)

5. Mouse over Column Layout > select Edit Customs > select Name > select Last Done Price > select 5 Days Change > select 52 Weeks High > select 52 Weeks Low > Mouse Over Column Layout > select Custom



NASDAQ (USD)

| Top Gainers | | | | |
|---|-----------|-----------------------|------------------|-----------------|
| Name | Last Done | Change Over 5 Days | 52 Weeks High | 52 Weeks Low |
| AMAZON COM INC | 3,696.060 | +170.910 | 3,773.078 | 2,881.000 |
| COCA-COLA CONSOLIDATED INC | 552.330 | +64.570 | 531.140 | 252.140 |
| ETSY INC | 290.270 | +36.930 | 290.780 | 123.600 |
| BIONTECH SE SPON ADS EACH REP 1 ORD SHS | 274.060 | +35.920 | 464.000 | 80.550 |
| SITIME CORPORATION | 283.360 | +34.290 | 301.520 | 75.810 |

| Top Losers | | | | |
|----------------------|-----------|-----------------------|------------------|-----------------|
| Name | Last Done | Change Over 5 Days | 52 Weeks High | 52 Weeks Low |
| MERCADOLIBRE INC | 1,446.100 | -130.980 | 2,020.000 | 1,262.380 |
| MICROSTRATEGY | 727.360 | -91.000 | 1,315.000 | 199.560 |
| BOOKING HOLDINGS INC | 2,375.980 | -75.670 | 2,687.290 | 1,860.730 |
| ROKU INC | 235.850 | -35.940 | 490.761 | 231.500 |
| SPLUNK INC | 136.060 | -27.730 | 207.405 | 110.280 |

NYSE (USD)

Top Gainers

| Name | Last Done | Change Over 5 Days | 52 Weeks High | 52 Weeks Low |
|----------------------------------|-----------|-----------------------|------------------|-----------------|
| SHOPIFY INC | 1,681.300 | +190.960 | 1,714.510 | 905.150 |
| DILLARDS INC | 368.380 | +42.770 | 364.083 | 45.730 |
| HOME DEPOT INC | 405.850 | +38.220 | 399.430 | 246.590 |
| WEST PHARMACEUTICAL SERVICES INC | 449.360 | +32.480 | 475.350 | 253.855 |
| DOMINOS PIZZA INC | 536.830 | +29.870 | 548.720 | 319.710 |

Top Losers

| Name | Last Done | Change Over 5 Days | 52 Weeks High | 52 Weeks Low |
|---------------------------------|-------------|-----------------------|------------------|-----------------|
| BERKSHIRE HATHAWAY INC | 422,702.000 | -8,873.000 | 445,000.000 | 333,150.000 |
| WHITE MOUNTAINS INSURANCE GROUP | 1,053.580 | -73.520 | 1,267.520 | 942.085 |
| TEXAS PACIFIC LAND CORPORATION | 1,280.430 | -59.580 | 1,773.950 | 568.000 |
| BIGLARI HOLDINGS INC | 711.000 | -58.000 | 948.970 | 525.000 |
| BLACKROCK INC | 922.770 | -48.720 | 973.160 | 663.240 |

IDX (Rupiah)

| Top Gainers | | | | |
|---------------------------|------------|-----------------------|------------------|-----------------|
| Name | Last Done | Change Over 5 Days | 52 Weeks High | 52 Weeks Low |
| PRODIA WIDYAHUSADA TBK. | 8,625.000 | +1500.000 | 9,225.000 | 3,120.000 |
| M CASH INTEGRASI TBK. | 12,875.000 | +1375.000 | 15,000.000 | 2,150.000 |
| BERKAH BETON SADAYA TBK. | 3,430.000 | +1020.000 | 4,230.000 | 135.000 |
| BANK BUMI ARTA TBK. | 3,270.000 | +970.000 | 3,950.000 | 364.000 |
| MULTI PRIMA SEJAHTERA TBK | 1,150.000 | +730.000 | 1,230.000 | 212.000 |

| Top Losers | | | | |
|------------------------------|------------|-----------------------|------------------|-----------------|
| Name | Last Done | Change Over 5 Days | 52 Weeks High | 52 Weeks Low |
| INDO TAMBANGRAYA MEGAH TBK. | 19,500.000 | -2,075.000 | 27,750.000 | 9,175.000 |
| BANK JAGO TBK. | 15,450.000 | -825.000 | 19,050.000 | 2,363.587 |
| DCI INDONESIA TBK. | 44,850.000 | -750.000 | 4,780.000 | 525.000 |
| INTI BANGUN SEJAHTERA TBK. | 8,200.000 | -750.000 | 9,700.000 | 5,100.000 |
| MULTI BINTANG INDONESIA TBK. | 8,200.000 | -575.000 | 10,400.000 | 6,775.000 |

SET (Thai Baht)

Top Gainers

| р | | | | |
|-------|-----------|-----------------------|------------------|-----------------|
| Name | Last Done | Change Over 5 Days | 52 Weeks High | 52 Weeks Low |
| DELTA | 432.000 | +35.000 | 838.000 | 189.500 |
| UT | 37.250 | +17.950 | 37.750 | 14.500 |
| СНОТІ | 96.000 | +14.000 | 97.750 | 59.000 |
| YGG | 35.750 | +12.150 | 38.000 | 11.700 |
| METCO | 295.000 | +9.000 | 340.000 | 167.000 |

Top Losers

| Name | Last Done | Change Over 5 Days | 52 Weeks High | 52 Weeks Low |
|------|-----------|-----------------------|------------------|-----------------|
| KYE | 362.000 | -12.000 | 460.000 | 335.000 |
| TOPP | 177.000 | -9.000 | 232.000 | 176.000 |
| BKI | 273.000 | -8.000 | 308.000 | 263.000 |
| CBG | 115.500 | -7.000 | 156.000 | 104.000 |
| SMK | 22.900 | -5.600 | 41.000 | 22.000 |

HKEX (HKD)

Top Gainers

| Top Gamers | | | | |
|-----------------------------------|-----------|-----------------------|------------------|-----------------|
| Name | Last Done | Change Over 5 Days | 52 Weeks High | 52 Weeks Low |
| ZAI LAB LIMITED | 700.000 | +34.500 | 1,509.000 | 649.000 |
| ZTO EXPRESS (CAYMAN) INC | 240.200 | +16.400 | 299.000 | 190.000 |
| BRII BIOSCIENCES L | 38.300 | +16.200 | 52.600 | 17.300 |
| ANGELALIGN TECHNOLOGY INC | 353.000 | +15.800 | 490.000 | 301.200 |
| JOINN LABORATORIES (CHINA) CO LTD | 92.950 | +13.300 | 138.000 | 74.650 |

| Top Losers | | | | |
|-----------------------------------|-----------|-----------------------|------------------|-----------------|
| Name | Last Done | Change Over 5 Days | 52 Weeks High | 52 Weeks Low |
| BILIBILI INC | 630.000 | -26.000 | 1,052.000 | 471.000 |
| TRIP COM GROUP LTD | 227.400 | -15.000 | 326.000 | 185.700 |
| SUNNY OPTICAL TECHNOLOGY GROUP | 216.200 | -10.000 | 259.400 | 141.200 |
| JINKE SMART SERVICES GROUP CO LTD | 31.850 | -8.000 | 90.000 | 31.550 |
| ALIBABA GROUP HOLDING LTD | 156.000 | -7.200 | 275.000 | 132.000 |

SGX (SGD)

Top Gainers

| • | | | | |
|---------|-----------|-----------------------|------------------|-----------------|
| Name | Last Done | Change Over 5 Days | 52 Weeks High | 52 Weeks Low |
| JMH USD | 60.920 | +0.920 | 68.880 | 49.130 |
| VENTURE | 19.300 | +0.870 | 20.790 | 17.370 |
| AEM | 5.060 | +0.680 | 5.090 | 3.230 |
| AZEUS | 8.500 | +0.620 | 10.060 | 1.300 |
| CORTINA | 4.200 | +0.400 | 3.522 | 1.569 |

Top Losers

| TOP LOSETS | | | | |
|-----------------|-----------|-----------------------|------------------|-----------------|
| Name | Last Done | Change Over 5 Days | 52 Weeks High | 52 Weeks Low |
| UOB | 27.640 | -0.280 | 28.170 | 22.240 |
| SHINVEST | 3.140 | -0.250 | 3.700 | 2.210 |
| HAW PAR | 12.460 | -0.170 | 13.800 | 9.910 |
| BUKIT SEMBAWANG | 5.080 | -0.140 | 5.370 | 3.656 |
| STRAITS TRADING | 3.480 | -0.120 | 3.780 | 1.680 |